

Zambia Extractive Industries Transparency Initiative (ZEITI)

**2021 ZEITI REPORT** 

May 2023



# **TABLE OF CONTENTS**

LIST	OF AE	BREVIATIONS	6
LIST	OF TA	ABLES	.8
1	INTR	ODUCTION	10
	1.1	Background	
	1.1	Objective	
	1.3	Scope of the report	
	1.4	Nature and extent of our work	
2	FXFC	UTIVE SUMMARY	
_	2.1	Revenue generated from the extractive industry	
	2.2	Contribution to the economy	
	2.3	Production and exports	
		Production	
		Exports	
	2.4	Reporting and reconciliation results	.21
		In-scope reporting entities and payment flows	
		Data Collection	
	2.4.3	Data Assurance	.21
	2.4.5	Data Reconciliation	.21
	2.5	Recommendations	.23
3	RECC	NCILIATION SCOPE AND RESULTS	24
	3.1	Scope of ZEITI report 2021	.24
	3.1.1	Sectors covered by the reconciliation exercise	.24
	3.1.2	Scope of reconciliation	.24
	3.1.2.	1 Scope of payment streams	.24
	3.1.2.	2 Scope of mining companies	.26
	3.1.2.	3 Scope of Government Agencies	.27
	3.1.3	Level of disaggregation of payments	.27
	3.1.3.	1 Level of disaggregation agreed by ZEC	.27
	3.1.3.	2 Definition of the term 'Project'	.28
	3.2	Approach and Methodology	.29
	3.2.1	EITI Reporting	.29
	3.2.2	Data collection, timeliness and quality	.29
	3.2.2.	1 Data Collection	.29
	3.2.2.	2 Data timeliness	.30
	3.2.2.	3 Audit and Assurance Practices	30

	Ext	ractive Companies	30		
		te-owned enterprises (SOEs)			
		vernment Agencies			
		conciliation and investigation of discrepancies			
		sis and period of reporting			
		ocedures for the management and protection of the collected data			
	3.3 Res	sult of the reconciliation	32		
		yments reconciliation between Extractive Companies and Government	32		
	3.3.2 Ca	sh flows per company	34		
	3.4 Uni	lateral disclosure of revenues by Government Agencies	38		
	3.4.1 Rev	renues by Local Councils	38		
	3.5 Uni	lateral disclosure of VAT claims and VAT refunds by in scope companies	39		
4	EXTRAC	TIVE SECTOR IN ZAMBIA	40		
	4.1 Ove	erview of the extractive sector	40		
	4.1.1 Mir	ning	40		
	4.1.1.1	Artisanal and Small Scale Mining in Zambia	40		
	4.1.2 Oil	and Exploration	41		
	4.2 Leg	al Framework and fiscal regime	43		
	4.2.1 Min	ing sector	43		
	4.2.2 Peti	roleum sector	48		
	4.3 Cor	ntract and licence allocation	51		
	4.3.1 Mir	ning sector	51		
	4.3.2 Pet	roleum sector	58		
	4.3.2.1	Petroleum rights allocation process	58		
	4.3.2.2	Government Reserved Petroleum Blocks	59		
	4.3.2.3	Petroleum right transfer	59		
	4.3.2.4 licences.	The technical and financial criteria used to grant and transfer petroleum	59		
	4.3.2.4 framewor	Assessment of deviations from the applicable legal and regulatory k governing petroleum licence transfers and awards.			
		gister of licence			
	_	closure of contracts and licences			
	4.4.1.1 Government policy and legal framework				
	4.5 Beneficial ownership				
	4.5.1 Legal framework				
	•	neficial ownership data			
	4.5.2.1	Register of Beneficial Owners			
	4.5.2.2	Coverage of the BO Register			
	4.5.2.3	Beneficial Ownership landscape internationally and in Zambia			

	4.5.2.4 Disclosure of legal ownership	69
	4.6 State Participation	70
	4.6.1 Legal framework	70
	4.6.2 ZCCM-IH	70
	4.6.2.1 ZCCM-IH Acquisition of 90% Shareholding in Mopani	71
	4.6.2.2 ZCCM-IH Security and guarantee of US\$100 million KCM Trafigura Transaction	72
	4.6.2.3 ZCCM_IH Agreement with Kansanshi Mining PLC	72
	4.6.2.4 Inter-governmental Agreements	73
	4.6.3 Industrial Development Cooperation	74
	4.7 Production and Export	75
	4.8 Revenue allocation	77
	4.8.1 Distribution of extractive industry revenues	77
	4.8.2.1 Subnational transfers	80
	4.8.3 Flow chart of extractive revenue collection	80
	4.8.4 Budget process	82
	4.8.5 Transportation Revenue	82
	4.8.6 In-kind revenues	82
	4.8.7 Infrastructure provisions and barter arrangements	83
	4.9.1 - Social expenditures by extractive companies	83
	4.9.2 - Environmental expenditures by the extractive companies	84
	4.9.3 - Quasi fiscal expenditures	85
	4.9.4 - The contribution of the extractive sector to the economy	85
5	ANALYSIS OF THE REPORTED DATA	87
	5.1 Analysis of Government Revenues	87
	5.1.1 Analysis of payments by companies' contribution	87
	5.1.2 Analysis of payments by Government Agencies	88
	5.1.3 Analysis of payments by contribution flow	88
	5.1.4 Payments by project reported by the Petroleum Unit	89
	5.2 Analysis of Employment Data	90
6	RECOMMENDATIONS	92
ANN	NEXES	97
	Annex 1: List of mining companies	97
	Annex 2: List of Petroleum Companies	97
	Annex 3: Register of licences	97
	Annex 4: Reporting templates and supporting schedules	97
	ANNEX 5 - Terms of Reference	98
	ANNEX 6 - Letter from the Mining Cadastre Department on the award and transfer of mining licences	112

ANNEX 7 - Evaluation Criteria for Mining Licence1	113
ANNEX 8 - Evaluation Criteria for bids for Petroleum Exploration Licence	115
ANNEX 9 - Award and transfer of Petroleum Licence- Letter from the Geological Survey Department1	117
ANNEX 10 - BO declaration form1	120
ANNEX 11 - Tracking table of certified reporting templates1	123

# **LIST OF ABREVIATIONS**

LIST OF ABBE	REVIATIONS
BLL	Blood Lead Level
BoZ	Bank of Zambia
CEP	Copperbelt Environmental Project
CIT	Corporate Income Tax
DA	Development Agreement
EBITDA	Earnings Before Interest, Tax, Depreciation and Amortization
EITI	Extractive Industries Transparency Initiative
EPF	Environmental Protection Fund
FDI	Foreign Direct Investment
GDP	Gross Domestic Product
GRZ	Government of the Republic of Zambia
GSD	Geological Survey Department
ICMM	International Council of Mining and Metals
IDC	Industrial Development Corporation
INTOSAI	International Organization of Supreme Audit Institutions
ISA	International Standard on Auditing
ITA	Income Tax Act
KCM	Konkola Copper Mines
LuSE	Lusaka Stock Exchange
MLC	Mining License Committee
MMMD	Ministry of Mines and Minerals Development
MoF	Ministry of Finance
MoL	Ministry of Lands
MoLGH	Ministry of Local Government and Housing
MSD	Mine Safety Department
MSG	Multi-Stakeholder Group
Mt	Metric tons
MTEF	Medium Term Expenditure Framework
NAPSA	National Pension Scheme Authority
OAG	Office of the Auditor General
PAC	Public Accounts Committee
PACRA	Patents and Companies Registration Agency
PFM	Public Financial Management
SEC	Securities and Exchange Commission
SI	Statutory Instrument
SoE	State Owned Enterprise
SWF	Sovereign Wealth Fund
TPIN	Tax Payer Identification Number
US\$	United States dollar
VAT	Value Added Tax
WHT	Withholding Tax
ZCCM- IH	Zambia Consolidated Copper Mines - Investment Holdings Plc
ZCM	Zambia Chamber of Mines

LIST OF ABBREVIATIONS			
ZEC	Zambia EITI Council		
ZEITI	Zambia Extractive Industries Transparency Initiative		
ZEMA	Zambia Environmental Management Agency		
ZICA	Zambia Institute of Chartered Accountants		
ZMERIP	Mining and Environmental Remediation and Improvement Project		
ZMW	Zambian Kwacha		
ZRA	Zambia Revenue Authority		

# LIST OF TABLES

Table no.	Title	Page
1	Payments made by the extracitve companies and ZCCM-IH in 2021	10
	and 2020	.0
2	Government revenues from extractive sectors in 2021 and 2020	12
3	VAT Refunds 2021 and 2020 for the in-scope companies	14
4	Receipts and Transfers made by ZCCM-IH in 2021 and 2020	14
5	Contribution of the extractive sector to the Zambian Economy	15
6	Production of base and precious metals in 2021	17
7	Production of industrial metals and precious stones in 2021	17
8	Exports of base, precious and industrial metals in 2021	18
9	Evolution of the average realised price per commodity between	18
	2021 and 2020	
10	Coverage of the 2020 reconciliation exercise	19
11	2021 reconciliation results	19
12	Reconciliation results by company	19
13	Reconciliation results by income stream	20
14	Reconciliaiton scope for ZEITI Report 2021	22
15	Extractive companies included in the scope reconciliation	24
16	Government Agencies included in the scope	24
17	Payment flows to be disclosed at project level	25
18	Aggregated cashflow	28
19	Results of the Reconciliaiton per Company	29
20	Results of reconciliation per revenue stream	30
21	Collection by local council	33
22	Value Added Tax refundable	34
23	Roles and responsibilities of the relevant mining government agencies	38
24	Zambia's current mineral fiscal regime - effective 1 January 2021	39
25	Tax Incentives for mining companies 2021	40
26	Types of mining rights	40
27	Types of non-mining rights	41
28	Roles and responsibilities of the relevant petroleum government agencies	42
29	Zambia's petroleum fiscal regime	43
30	Types of petroleum rights	44
31	Mining rights granted in the year 2021	46
32	Mining licences transferred in 2021	49
33	Summary of the technical and financial criteria used for awarding and transferring mining licences	50
34	Summary of the technical and financial criteria used for awarding	54
35	and transferring petroleum licences  Active licences 2021	56
36	List of petroleum companies 2021	57
37	ZCCM-IH Shareholding	65
38	Production of base and precious metal 2021	69
39	Breakdown by Company of the production of industrial metals in	70
40	2021 Exports of metals in 2021	70
41	EPF statement as at 28 February 2023	70
42	Flow chart of Extractive Revenue Collection	72 75
43	Budget process	76
44	Cash and in-kind payments	76
45	Contribution to Gross Domestic Product (GDP)	77
46	Contribution to Exports	76
47	Payments by companies	80
48	Revenue collection by government entity	81
49	Summary of revenue by type	81
50	Payments by project reported by the Petroleum Unit	82
51	Employment Data	83
J 1	Employment bata	UJ

~ 9	~	

## 1 INTRODUCTION

# 1.1 Background

The Extractive Industries Transparency Initiative (EITI) is a global coalition of governments, companies and civil society groups working together to improve transparency and accountability in the management of revenues from natural resources. The mission of EITI is to promote understanding of natural resource management, strengthen public and corporate governance and accountability, and provide the data to inform policy making and multi-stakeholder dialogue in the extractive sector.

EITI issued a new global standard for transparency in the oil, gas, and mining sectors in June 2019 (the "EITI Standard"). EITI principles are based on the belief that prudent use of natural resources contributes to economic growth, sustainable development, and reduction of poverty in resource-rich countries. The EITI holds all implementing countries to the same global standard.

Zambia joined EITI as a candidate on 15 May 2009 and became fully compliant with the EITI 2011 Standard on 19 September 2012. Zambia EITI (ZEITI) has been using the EITI process and data disclosures to inform discussions on the mining fiscal regime and benefit sharing. ZEITI has also been working to inform regulatory reform and improving the underlying procedures for monitoring production and export data from extractive industries.

As required by the EITI Standard, a Multi-Stakeholder Group (MSG) oversees ZEITI implementation. It consists of 18 members from three sectors: government, industry and civil society. To date thirteen (13) annual EITI Reports have been produced covering the period from 1 January 2008 until 31 December 2020. The list of reports issued is under the Zambia EITI website. This report is the fourteenth EITI report, covering the period from 1 January to 31 December 2021.

#### 1.2 Objective

The purpose of this report is to provide extractive sector information through the Zambia EITI Council (ZEC) covering the period 1 January to 31 December 2021, in accordance with the 2019 EITI Standard and the Terms of Reference. The aim of the report is to provide an overview of the extractive industries and provide findings and recommendations that can contribute to public debate on governance in Zambia's mining sector.

The secondary objective of the report is to reconcile the data provided by extractive companies (hereafter referred to as "mining companies" or "companies") with the data provided by relevant Government Agencies. The reconciliation exercise is to assist the Government of the Republic of Zambia (GRZ) in identifying the positive contribution that mineral resources make to the economic and social development of the country and to realise their potential through improved resource governance that encompasses and fully implements the requirements of the EITI Standard.

## 1.3 Scope of the report

This report covers payments made by companies and revenues received by Government Agencies and other material payments and benefits to Government Agencies for the period 1 January to 31 December 2021. The Report also covers mining production, exports, sales, social payments and loans provided to mining companies. The amounts in this report are stated in Zambian Kwachas (ZMW) unless otherwise stated.

The report includes information received up to 24 April 2023. Any information received after this date has not, therefore been included in this Report.

### 1.4 Nature and extent of our work

We have performed our work in accordance with ISRS 4400 (Engagements to perform agreed upon procedures regarding Financial Information). The procedures performed were those set out in the terms of reference as set out in the annex 5.

The reconciliation procedures carried out were not designed to constitute an audit or review in accordance with International Standards on Auditing or International Standards on Review Engagements and as a result we do not express any assurance on the transactions beyond the explicit statements set out in this report. Had we performed additional procedures other matters might have come to our attention that would have been reported to you.

## 2 EXECUTIVE SUMMARY

This report summarises information about the reconciliation of fiscal and non-fiscal revenues from the extractive sector in Zambia as part of the implementation of the EITI. In this context, extractive companies and Government Agencies report payments and revenues, respectively. In addition, this report includes a reconciliation of revenues collected by the State-Owned Company "ZCCM-IH" from companies and the cash flows contributed by ZCCM-IH to the state budget.

During 2021, the mining sector remained the country's major productive industry with remarkably high contribution in exports and investment, its contribution to the country's employment remains low.

## 2.1 Revenue generated from the extractive industry

The receipts reported by the government agencies, the extractive companies and ZCCM-IH in 2021 after reconciliation, were as follows:

#### 2.1.1 Payment made by the extractive companies and ZCCM-IH in 2021

According to the data collected from Government Agencies, revenue generated from the extractive sector totalled **ZMW 38.98 billion** in 2021 against ZMW 25.85 billion in 2020 after the reconciliation work. This revenue includes dividends and other investment income of ZMW ZMW 2.2 billion collected by ZCCM-IH and IDC from their subsidiaries which operate in the mining sector, as well as social payments of ZMW 15 million paid by companies, while payments to the Environmental Protection Fund (EPF) amounted to ZMW 0.3 million.

Government Revenues increased by ZMW 13.13 billion from 2020. However, over the same period, social payments decreased by over ZMW 0.2 billion. The decrease in social payments is mainly explained by the fact that the companies selected in the reconciliation reduced production activity and were in care and maintenance in 2021.

Table below sets out the variances in the sector revenues.

Table 1: Payments made by the extractive companies and ZCCM-IH in 2021 and 2020

Payments	ZMW Million		
rayments	2021	2020	Variance
Payments to Government Agencies	36,442	25,168	11,270
Tax paid to ZRA (including mineral royalties)	36,373	25,122	11,251
Royalties, fees and charges paid to MMMD	61	41	20
Payments to Petroleum Unit	4	5	(5)
Ground rents and other payments to MoL	4	1	3
Dividends paid to ZCCM-IH	942	129	813
Price participation fees paid	206	87	119
Dividends paid	736	42	694
Dividends paid by ZCCM-IH	1,300	41	1,259
Dividends paid to IDC	0.03	32	(31.97)
Dividends paid to MoF	1,300	9	1,291
Social payments	27	252	(225)
Fees and levies paid by Local Councils	281	214	67
Payments to EPF	0.3	51	(50.7)

#### 2.1.2 Government revenues from extractive sector in 2021

The extractive revenues collected by the government in 2021 amounted to ZMW 36,442 million. These revenues include the tax and non-tax payments received by the government agencies and the dividends received by the Ministry of Finance.

Table 2: Government revenues from extractive sectors in 2021 and 2020

Total Extractive Revenues	ZMW Million			
	2021	2020	Variance	
Total Tax Revenue	23,622	19,861	3,761	
Import VAT(*)	2,282	1,567	715	
VAT(**)	9,888	8,472	1,416	
Pay as You Earn	2,920	2,537	383	
Company Income Tax	12,700	5,137	7,563	
Other taxes	(4,168)	2,148	(6,316)	
Total Non-tax Revenue	15,337	5,618	9,719	
Fees cand charges collected by MMMD	61	41	20	
Fees cand charges collected by Petroleum Unit	4	5	(5)	
Fees cand charges collected by MoL	4	1	3	
Dividends collected by MoF	1,300	9	1,291	
Mineral Royalties collected by ZRA	12,749	5,261	7,488	
Share participation fees collected by ZCCM-IH	942	87	855	
Fees collected by local council	281	214	67	
Total Domestic Revenue	38,973	25,178	13,480	

(\*) Import VAT is paid to the customs at the point of entry of goods into Zambia. Import VAT and the VAT paid by the mining companies on their local supplies are claimable in accordance with the conditions of the VAT Act.

According to section 19 (2) of the VAT Act, "where, in respect of a particular prescribed accounting period, a registered supplier's allowable credit exceeds what would have been his tax liabilities, if any, for the period, the Commissioner General shall, within twenty-one days after-

The end of the quarter that includes the last day of that period, or

Receipt of the last outstanding tax return due for any prescribed accounting period falling within the quarter

Whichever is later, remit to him the amount to which he stands in credit by reason of

(\*\*) VAT includes VAT paid by the companies at the moment of submitting the monthly VAT returns and the VAT withheld by the mining companies from the suppliers and reversed to ZRA in application of the VAT Act amendment of January 2017.

#### Drivers for the variances

The main drivers to variances between 2021 and 2020 reported taxes are detailed below.

**VAT-** The positive performance of this tax was attributed to enhanced compliance enforcement management through increased follow ups on unpaid taxes, prompt reminders and follow ups on WVAT agents.

Mineral royalties increase was due to the following factors:

- Sustained favourable copper prices during the period, which in turn increased tax return declarations and payments
- The depreciation of the Kwacha against the US dollar, which increased royalty payments from the mining sector. The exchange rate increased to an average of K20.0/US\$ in the period January to December 2021 from an average of K18.3/US\$ during the same period in 2020.
- Payments of arrears in the period under review by some mining companies.

#### Company Income Tax increase

• Sustained favourable copper prices on the international market which necessitated an upward revision of projected profits by some mining companies.

#### This resulted in:

- upward amendments to provisional tax payments for the fourth quarter of 2020 by some mining companies
- upward amendments of 2021 Provisional returns and subsequent payments by some taxpayers.
- The depreciation of the Kwacha against the US dollar, which increased profitability of mining firms. The exchange rate increased to an average of K20.0/US\$ in the period January to December 2021 from an average of K18.3/US\$ during the same period in 2020
- Payments of tax arrears by taxpayers
- Advance payments received in December 2021 for Quarter 4 2021 provisional tax by some taxpayers

#### **PAYE** increase was as a result of the following factors:

- Payment of tax arrears by some mining companies
- Audit assessment payment by some mining companies

**Import VAT** -The positive performance was driven by increase in the taxable volumes and value of mining imports.

Other taxes in table 2 is made up of the following taxes; import duties; WHT, local excise duty; excise duty; property transfer tax, tourism levy, export levy and VAT refund. The decrease in other taxes is because of the VAT refund of ZMW 6,762 million paid in 2021 to mining companies in form of cash and offsets.

Table 3: VAT Refunds 2021 and 2020 for the In-scope companies

No.	Companies	VAT refunded in 2021 (Cash and /Offsets)	VAT refunded in 2020 (Cash and /Offsets)
		ZMW'million	ZMW'million
1	Kansanshi Mining PLC	1,083.99	1,487.17
2	Konkola Copper Mine PLC	1,376.85	1,717.17
3	Lumwana Mining Co. Ltd	0.00	1,253.73
4	Mopani Copper Mines PLC	448.63	0.00
5	Kalumbila Minerals	31.36	1,561.37
6	FQM Operations	242.00	238.00
7	Chambishi Copper Smelter Ltd	3,119	2,452.14
8	NFC Africa Mining PLC	0.00	0.00
9	Lubambe Copper Mine Ltd	0.00	176.00
10	Chilanga Cement	0.00	7.38
11	CNMC LUanshya Copper Mines Ltd	451.38	390.66
12	ZCCM-IH	0.5	
13	KAGEM	8.34	-
TOTAL		6,762.05	8,487.38

# 2.1.3 Payment received and transfers made by ZCCM-IH in 2021Government revenues from extractive sector in 2021

According to the data provided by the government agencies and ZCCM\_IH, the dividends and interest received by the SOE amounted to ZMW 943 million while the transfers of tax and non-tax payments and dividends amounted to ZMW 60.7 million

Table 4: Receipts and Transfers made by ZCCM-IH in 2021 and 2020

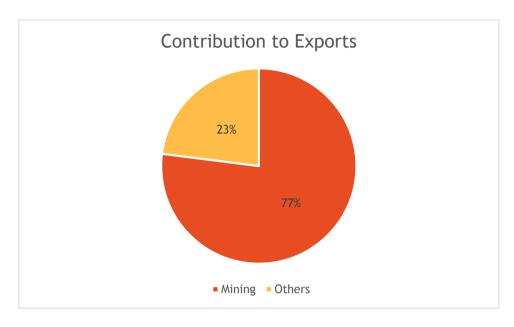
Detail	2021 (ZMW Million)	2020 (ZMW Million)	Variance (ZMW Million)
Payments received by ZCCM-IH	2,243	357	1,886
Dividends and interest received from extractive companies	942	127	816
Price participation fees received from Kansanshi Copper Mine	-	87	(87)
Price participation fees received from Konkola Copper Mine	206	-	206
Dividends by Kansanshi Mining Plc	736	42	694
Dividends received from non-extractive companies	-	128	(128)
Dividends paid by Copperbelt Energy Corporation	-	128	(128)
Transfers made by ZCCM-IH	1,359	75	1,284
Dividends Transferred	1,300	41	1,259
Dividends paid by IDC	0	32	(32)
Dividends paid by MoF	1,300	9	1,293
Tax and non-tax payments	59	34	25
Taxes paid to ZRA	51	33	18
Royalties, fees and charges paid to MMMD	8	1	7
Ground Rent and other payments to Local Councils	-	0	(0
Payments to MoL	0	0	0
Payments to EPF	0	0	0

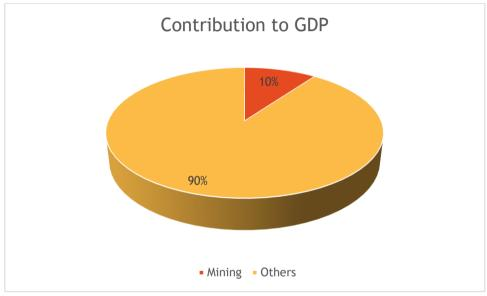
# 2.2 Contribution to the economy

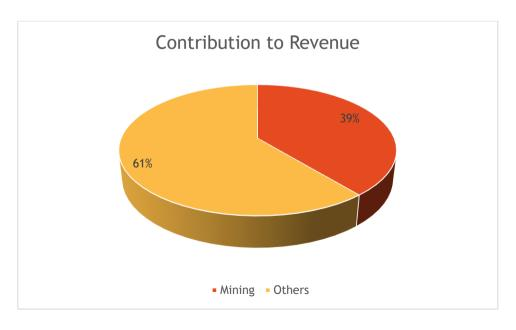
The contribution of the extractive sector to the Gross Domestic Product (GDP) and Exports reduced by 1% whereas domestic revenue increased by 8% 2021; the contribution to employment remained the same as in the year 2020.

Table 5: Contribution of the extractive sector to the Zambian Economy

Item	2021	2020	Variance
GDP	10%	11%	(1%)
Exports	77%	79%	(2%)
Revenues	39%	31%	8%
Employment	2%	2%	0%







#### 2.3 Production and exports

#### 2.3.1 Production

#### Base and precious metals

Copper production decreased by 4% in 2021 compared to the production in 2020. This was due to reduced outputs at Lumwana, Kansanshi, Konkola, Kalumbila and Lubambe mines.

Lumwana Copper Mines had declined by 15% in 2021 compared to 2020 due to challenges with the mining fleet. The Company had experienced a lot of downtimes due to breakdowns of the fleet which was old as it had not been replaced since the company commenced operations.

Kansanshi recorded a decline of 9% in copper production attributed to the low copper grades of below 1% which the mine had been encountering. The heavy rainfall experienced in the province also impacted negatively on production in 2021.

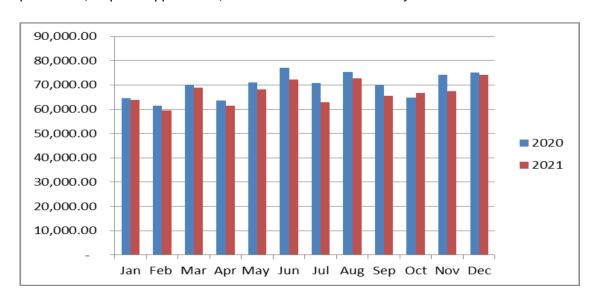
Lubambe recorded a decline of 13% due to low copper grades that has been encountered and also the reduced production profile which the company instituted when Covid-19 broke out.

Kalumbila had a reduced production by 7% attributed to train 1 ball mill trunnion repairs during February which required the SAG mill to operate in a closed circuit at reduced rates for most of the month. The company also experienced lower ore grade due to increased low grade ore feed from the eastern extent of the Stage 2 pit.

Konkola Copper Mines production reduced due to the mine being under care and maintenance which is still on-going.

Chibuluma Mine was placed under care and maintenance in June 2020 due to depletion of ore at its central shaft. In 2021 an operator was engaged by Chibuluma to mine at the new Chifupu Mine. Production is now concentrated at Chifupu Mine.

The Mines that have ramped up production include NFCA with the Southeast Orebody now in production, Mopani Copper Mines, Sino Metals and CNMC Luanshya.



Source: MMMD Mining report 2021

Gold production declined by 1.42% in 2021. This was mainly attributed to the following factors:

- The low grades that Kansanshi had been encountering.
- Operations at Kansenseli gold mine were suspended as of October 2021

Table 6: Production of base and precious metals in 2021

Commodity	Unit	Production Quantity	Unit Value US\$	Production value (US\$ Million)
Copper	Metric Tonnes (Mt)	803,746	9,253	7,437.06
Gold	Ounces	127,656	1,738	221.87

#### Industrial metals

**Coal production** - there was an increase of 48.68% in the production of coal in 2021 (to 667,307 Mt) as compared to 2020 (production of 448,820 Mt). This was due to the increase in demand of the material by manganese processing plants and the energy sector.

Emerald production - increased by 31.6% from 9,783 Kg in 2020 to 12,871 kg in 2021. The increase is attributed to the Kagem Mine resuming work in April 2021 as it had stopped operations from April 2020 to March 2021 due to Covid-19.

Amethyst production - increased from 518,198 Kgs in 2020 to 1,545,311 Kgs (198% increase). The increase is because of increased compliance in submission of returns by the small-scale producers who characterize this sector.

**Gypsum production** - increased by 97.90% in 2021 as compared to 2020. This was because of the increase in production at United Gypsum Investments Limited in the second, third and fourth quarters of 2021.

Manganese production - increased by 184 % from 46,514 in tonnes in 2020 to 132,240 tonnes in 202. This was as a result of new processing plants commencing production in 2021. The increase is also attributed to the processing plants being compliant in the submission of mineral production reports.

**Cobalt production** - declined by 21.93% from 316 Mt in 2020 to 247 Mt in 2021. The decrease was as a result of decrease in copper production at the large mining companies.

Cement- there was a decrease of 2.32% in the production of cement in the year of 2021 as compared to 2020 (2,732,013.45 tonnes and 2,796,896.35 tonnes respectively). The drop was attributed to a slowdown in public infrastructure projects.

Table 7: Production of Industrial metals and precious stones in 2021

Commodity	Unit	Production quantity	Unit Value US \$	Production Value US \$ million
Coal	Metric tonne (Mt)	667,307	59.97	40.02
Emerald	Kg	12,871	10,087.53	129.83
Manganese	Metric tonne (Mt)	132,240	1,693	223.88
Cement	Kg	2,796,896.35	6.45	18.04

# 2.3.2 Exports

The Export data has been collected from the 2021 Bank of Zambia Annual Report and from the Ministry of Finance 2021 Economic Report. The table below shows the export quantities and values. Exports may include metals not produced in Zambia, for example, copper concentrates produced in Democratic Republic of Congo but smelted in Zambia and added to metal exported from Zambia.

Table 8: Exports of base, precious and industrial metals in 2021

Commodity	Year	Unit	Volume	Export Value (US\$ Million)
Copper	2021	Mt	901,634	8,345.3
	2020	Mt	930,969	5,867.7
Cobalt	2021	Mt	161.2	5
	2020	Mt	366.9	10.6
Gold	2021	Ounces	120,144	209.2
	2020	Ounces	123,157	220.5

The table below summarises the evolution of the average realised price per commodity between 2021 and 2020

Table 9: Evolution of the average realised price per commodity between 2021 and 2020

Commodity	Unit	2021	2020	Variance
Copper	US\$/Mt	9,253	6,106	3,147
Gold	US\$/Ounce	1,738	1,794	(56)

## 2.4 Reporting and reconciliation results

### 2.4.1 In-scope reporting entities and payment flows

The ZEITI Council agreed to select companies making payments above ZMW 100 million to Government Agencies in 2021. These companies represent 94% of the total revenue collected by the Government Agencies operating in the mining sector.

Accordingly, 14 companies were selected for the reconciliation scope. The list of these companies is presented in section 3.1.2.2.

Regarding the payment streams, ZEC decided to adopt a mixed approach where only the risky revenue streams required reconciliation. These revenue streams were selected using the risk-based approach. This means that only revenue streams that have previously provided huge discrepancies were reconciled to ascertain whether the recommendations in the 2020 ZEITI report have been addressed by the respective reporting agency. Accordingly, only VAT, Withholding VAT, Import VAT, Mineral royalty, and CIT were included in the reconciliation scope. The remaining payment streams are unilaterally reported by the Government Agencies. The list of these payment streams is presented in Section 3.1.2.2.

#### 2.4.2 Data Collection

All companies and Government Agencies included in the reconciliation scope submitted their reporting templates. Details of submission of the reporting templates by reporting entity are set out in Annex 4 of this report.

#### 2.4.3 Data Assurance

In order to ensure the credibility of data submitted, we adopted the following approach in the preparation of the 2021 EITI Report:

- each company "Reporting Template" was signed by a Board level or senior level manager;
- each Government Agency "Reporting Template" was signed by a senior official;
- all figures reported in the "Payment/Receipt Flow Template" were detailed payment by payment and date by date in the supporting schedule

#### 2.4.5 Data Reconciliation

The coverage of the reconciliation can be presented as follows:

Table 10: Coverage of the 2021 reconciliation exercise

	Total payments	%
	(ZMW million)	
Payments in reconciliation scope	30,857	85%
Payments unilaterally disclosed	5,585	15%
Total revenues collected by government agencies and local councils	36,442	100%

Table 11: 2021 Reconciliation results

Aggregated payments	Initial reporting	Resolved discrepancies (ZMW million)	Adjusted reporting (ZMW million)
	(ZMW million)	,	
Companies	35,165	958	36,123
Governments	35,866	576	36,442
Discrepancy	701		319
%	1.9%		0.9%

The detailed results of the reconciliation exercise per company are presented in the following table with post reconciliation differences noted between amounts reported as paid by the in-scope extractive companies and amounts reported as received by government agencies.

Table 12: 2021 Reconciliation results by company

No	Company	Extractive company (ZMW million)	Government ZMW million	Difference (ZMW million)
1	KANSANSHI MINING PLC	11,354.57	11,514.15	159.59
2	KONKOLA COPPER MINES	(396.91)	(335.87)	(61.13)
3	LUMWANA MINING COMPANY LTD	5,419.07	5,890.73	471.66
4	MOPANI COPPER MINES	950.27	939.22	(11.04)
5	KALUMBILA MINERALS LTD	8,037.65	8,083.64	45.99
6	FQM OPERATIONS	1,474.90	1,590.03	115.13
7	CHAMBISHI COPPER SMELTERS	1,417.41	741.82	(675.59)
8	ZCCM INVESTMENTS HOLDINGS	59.47	50.32	(9.15)
9	MAAMBA COLLERIES	597.28	611.97	14.68
10	NFC AFRICA MINING	2,260.48	2,364.62	104.14
11	LUBAMBE COPPER MINES	530.09	475.07	(55.02)
12	KAGEM MINING	298.82	333.44	34.62
13	CHILANGA CEMENT	459.52	500.50	40.99
14	CNMC LUANSHYA	2,360.47	2,382.57	22.10
	Total	36,123	36,442	319

The detailed results of the reconciliation exercise per revenue stream are presented in the following table with post-reconciliation differences noted between amounts reported as paid by in-scope extractive companies and amounts reported as received by government agencies.

Table 13: Reconciliation results by income stream

No.	Revenue stream	Extractive company (ZMW million)	Government (ZMW million)	Difference (ZMW million)
1	Import VAT	1,818	2,126	307
2	Company Income Tax	12,092	12,111	(19)
3	VAT	78	114	37
4	Withholding VAT	9,873	9,024	(849)
5	Mineral royalties	11,857	12,466	609
Total		35,523	35,842	85
payments				

Full reporting and reconciliation results for 2021 can be found in section 3.3 and Annex 12.

The remaining discrepancies amounting to ZMW 85 million represent 0.2% of the revenues reported by government and selected for reconciliation. The reconciled amounts reported by the Government was higher by ZMW 85 million than the reconciled amount reported by companies. This is within the acceptable final reconciliation difference set by ZEC at 1%.

On the basis of the reconciled results as described above and the matter described in Section 2.3.4 "Data Assurance", it was concluded that the overall comprehensiveness and reliability of the payments reported by government agencies is nearly satisfactory.

#### 2.5 Recommendations

We have outlined the recommendations in section 6 of this report. The main recommendations provided related to the following areas:

- Improvements to the beneficial ownership information management
- Improvements to the MOSES system (Mineral Output Statistical Evaluation System)
- Improvements in the licence allocation
- Improvements to the Environmental Protection Fun Management
- Improvements to the Zambia Revenue Authority on Mining Data Management
- Follow up on previous EITI recommendations
- Follow up on the EITI Validation recommendations
- Follow up to the OAG report
- Follow up to the OAG special report on parastatals

# **3 RECONCILIATION SCOPE AND RESULTS**

# 3.1 Scope of ZEITI report 2021

# 3.1.1 Sectors covered by the reconciliation exercise

The ZEC decided to include the mining sector (including cement) in the reconciliation scope for the ZEITI report for 2021. Furthermore, the payments relating to the Oil and Gas were also included in the ZEITI scope through the unilateral disclosure from the Government Agencies.

## 3.1.2 Scope of reconciliation

# 3.1.2.1 Scope of payment streams

The EITI Standard defines materiality as follows: "Payments and revenue are considered material if their omission or misstatement could significantly affect the comprehensiveness of the disclosures".

## Overview of payments

According to the above, the agreed perimeter includes 34 revenue streams, 14 extractive companies and 24 Government Agencies.

These revenue streams are listed in the table below:

Table 14: Reconciliation scope for ZEITI Report 2021

ote 14: Reconciliation scope for ZETTI Report 2021			
Ref	Type of Tax	Description	
MMMD			
1	Application Fees	Fees paid when applying for a prospecting license or mining license.	
2	Licence Fees	Fees payable by an applicant of mining rights is granted a mining license or permit.	
3	Area Charges	Fees payable by all Extractive Companies to MMMD in order to obtain the appropriate permit to undertake the mining and exploration operations.	
4	Valuation Fees	Fees paid for laboratory analysis of mineralogical samples.	
5	Commodity royalty	An amount paid by a person resident in the Republic to a non-resident that is computed by reference to the production, profit, or to the value of production from a mineral deposit or other natural resource in the Republic payable under royalty financing but excludes the repayment of the purchase price for the commodity royalty. Any payment of a commodity royalty made by a person resident in Zambia will be subject to withholding tax at the rate of 15%.	
6	Environmental Protection Fund	Fee charged to Extractive Companies for environmental rehabilitation purposes.	
7	Other fees & charges	To be used by Government Agencies and mining companies in case there were any material receipts or payments not listed elsewhere on the ZEITI template (> ZMW 20 million).	
	ZRA		
8	Pay- As-You-Earn	Tax paid by employees on all their emoluments. The employer acts as an agent for the Government and deducts the tax from the employee emoluments which it remits to ZRA.	
9	Import VAT	Value Added Tax paid by Extractive Companies on the import of goods into Zambia including imports of minerals and concentrate from other jurisdictions.	
10	Mineral Royalty	Mineral Royalty is a payment received as consideration for the extraction of minerals. Holders of the mining rights are liable to mineral royalty on minerals produced under their respective ·licenses. Calculation of Mineral Royalty is based on either the norm or gross value of the minerals. For	

Ref	Type of Tax	Description
		purposes of computing Mineral Royalty, 'gross value' is defined as "the realised price for sale Free on Board at the point of export in Zambia or point of delivery within Zambia." Mineral Royalty payable or paid is a non-deductible levy for computing company income tax when arriving at the gains and profits of a person carrying on mining operations.
11	Company Income Tax (including Provisional Tax)	All Extractive Companies are taxed on their taxable income which is determined in line with the Zambian Income Tax Act. Income in this case relates to revenue less all tax allowable expenditure. The company tax rates are 30% for mining incomes and 35% for hedging incomes. This also includes the compulsory instalments paid during the year as a provisional tax.
12	VAT	This payment type refers to the net Output VAT payable by the Extractive Companies, after taking into account Input VAT incurred on business purchases and/or business expenditure.
13	Import/Customs Duty	Customs/Import duty is a tax levied on ZRA specified goods imported into Zambia.
14	Withholding Taxes	This is a tax where any person or company making certain payments is required to deduct from such payments and remit to ZRA. The payments that attract WHT include management and consultant fees, commissions, rent dividends and payments to non-resident contractors.
15	Excise Duty	Excise duty is a tax levied on ZRA specified goods imported into Zambia.
16	Property Transfer Tax	This is a tax paid upon the sale or transfer of property by the person selling or transferring the property based on the value of the property. Property in our case refers to land, buildings, shares and mining rights (effective 1 January 2013).
17	Advance Income Tax	A 6% advance income tax is levied on commercial imports, subject ministerial remission. Where paid, this tax may be deducted from the taxpayer's final income tax for the fiscal year.
18	Export Levy	This tax is levied at 15% on precious metals. On 27 April 2020, the government announced suspending the export duty applied to precious metals. The decision was taken through Statutory Instrument No. 40 of 2020. The decision was announced as part of the measures taken against the Coronavirus pandemic.  The decision entered into force retrospectively on 30 March 2020 and was to be effective until 31 December 2020. However, this has been extended until further notice
19	Other taxes (ZRA)	To be used by Government Agencies and mining companies in case there are any material receipts or payments not listed elsewhere on the ZEITI template (> ZMW 20 million).
20	Withholding VAT	$\ensuremath{VAT}$ Withheld on the payment for taxable supplies and paid to ZRA by withholding tax agents.
	Local Councils	
21	Annual Business Fees	Operating fees paid to the local councils in which the Extractive Companies operate.
22	Property Rates	Property taxes payable to the local authority by all Extractive Companies who own properties.
	MoL	
23	Ground Rent	Annual lease payments made to the Ministry of Lands in respect of leasehold properties owned by the Extractive Companies.
24	Registration Fees	These are service charges that go towards the process of registration and formulation of the certificate of title at the Lands Deeds Department.
	MoF	This is the distribution of nuclita in according to the characteristic desired
25 26	Dividends from Government Shares Revenues from GRZ shareholding sale	This is the distribution of profits in proportion to the shares held directly in the Extractive Company and ZCCM-IH by GRZ.  This relates to revenues received by GRZ from the transfer of the shares held in State owned companies operating in the mining sector.
	ZCCM-IH	This is the distribution of profits in proportion to the shares directly held in
27	Dividends from ZCCM-IH Shares	This is the distribution of profits in proportion to the shares directly held in the Extractive Company by ZCCM-IH.  Price participation fees received from the companies in which it has
28	Price participation fees	shareholding.
29	Revenues from ZCCM-IH shareholding sale	This relates to revenues received by ZCCM-IH from the transfer of the shares held in Extractive Companies operating in Zambia including in their parent

Ref	Type of Tax	Description
		companies.
30	Revenues from ZCCM-IH mining rights transfer	This relates to revenue received by ZCCM-IH from the transfer of the mining rights held.
	IDC	
31	Dividends and other revenues from IDC-Shares	Dividends and other significant payments made to IDC.
	Social Payments	
32	Corporate Social Responsibility In kind payments	These flows affect all contributions made by extractive companies in the local development area including expenditure incurred by extractive companies to finance infrastructure projects, health, education, roads, and market gardening for individuals.
33	Corporate Social Responsibility cash payments	These flows relate to contributions made by extractive companies in the local development. Flows covered in this section include: cash payments made by extractive companies to support actions of local communities.
	Other Significant Payments	
34	Other Significant Payments	To be used by Government Agencies and mining companies in case there were any material receipts or payments not listed elsewhere on the ZEITI template (> ZMW 20 million).

# 3.1.2.2 Scope of mining companies

## Selection of Oil and Gas Companies

According to the information made available by MMMD, there were no reported activities carried out by extractive companies during 2021 in the Oil and Gas sector.

The table below shows payments made by Petroleum Exploration Companies in 2021 as follows:

Companies	Block numbers	License number	Annual Licence Fee ZMW	Area Charges ZMW	Amount Paid ZMW
Geo Petroleum Limited	31	PEL 028	90,000	685,534.51	775,534.51
Sargas Oil Limited	54	PEL 029	90,000	144,803.05	234,803.05
Mafula Energy Ltd	32	PEL 008	90,000	1,518,086.44	1,608,086.44
Barotse Petroleum Company Ltd	20 & 21	PEL 001 & PEL 002	-	-	Under litigation
Tiseeza Zambia Limited	18	PEL 035	90,000	263,224.50	353,224.50
ZCCM IH Oranto Oil Block	17 & 27	PEL 032 & PEL 033	180,000	472,541.32	652,541.32
ZCCM IH Instinct Energy Limited	39 & 44	PEL 030 & PEL 031	180,000	161,576.60	341,576.60
ZCCM-IH	52	PEL 034	90,000	308,221.50	398,221.50
ZCCM-IH	1	PEL 012	90,000	426,796.39	516,796.39

#### Selection of mining companies

The ZEC resolved to use the 2020 scope for the production of the 2021 ZEITI report. The scope included 14 companies including ZCCM-IH.

These companies are listed in the table below:

Table 15: Extractive companies included in the scope reconciliation

	•	•	
N°	Company		
Min	ing companies		
1	KANSANSHI MINING PLC		
_			

2 KONKOLA COPPER MINES

N°	Company
3	LUMWANA MINING COMPANY LTD
4	MOPANI COPPER MINES
5	KALUMBILA MINERALS LTD
6	FQM OPERATIONS
7	CHAMBISHI COPPER SMELTERS
8	ZCCM INVESTMENTS HOLDINGS
9	MAAMBA COLLERIES
10	NFC AFRICA MINING
11	LUBAMBE COPPER MINES
12	KAGEM MINING
13	CHILANGA CEMENT
14	CNMC LUANSHYA

## 3.1.2.3 Scope of Government Agencies

Based on the list of payment streams included in the scope, the following government agencies and state owned enterprises were involved in the 2021 ZEITI report:

Table 16: Government Agencies included in the scope

Ministries				
1 Zambian Revenue Authority (ZRA)	3 Ministry of Lands			
2 Ministry of Mines and Minerals Development	4 Ministry of Finance			
Stated Owned Enterprises				
5 ZCCM-IH	6 Industrial Development Corporation (IDC)			
District Councils				
7 Mufulira Municipal Council	16 Ndola City Council			
8 Kalulushi Municipal Council	17 Lufwanyama District Council			
9 Zimba District Council	18 Lusaka City Council			
10 Kitwe City Council	19 Mumbwa District Council			
11 Chililabombwe District Council	20 Sinazongwe District Council			
12 Luanshya District Council	21 Solwezi Municipal Council			
13 Chingola Municipal Council	22 Kafue District Council			
14 Kabwe District Council	23 Choma Municipal Council			
15 Mazabuka District Council	24 Chilanga District Council			

Additionally, the State-Owned Enterprise ZCCM-IH, will also report on payments made to other Government Agencies.

# 3.1.3 Level of disaggregation of payments

# 3.1.3.1 Level of disaggregation agreed by ZEC

The reporting entities included in the reporting scope were asked to report their data:

- by administration or public entity for each company retained in the reconciliation perimeter;
- by company (or taxpayer) for public entities included in the scope
- by type of flow for all reporting entities
- by project for all reporting companies

Reporting entities were also asked to report data on production and export by project.

## 3.1.3.2 Definition of the term 'Project'

According to Guidance Note 29 on project level reporting, the global practice in defining project shows that one of the key take-aways is that what constitutes a project is linked to the forms of legal agreement(s) governing extractive activities between the government and companies. In other words, in a production-sharing regime, a project is typically the contract that gives rise to payment liabilities. In a tax/royalty regime, a project is typically the license that gives rise to payments.

In Zambia, a project is defined by ZEC as "the operational activities that are governed by a single licence and forms the basis for payment liabilities with a government".

Where payments are attributed to a specific project, then the total amounts per type of payments shall be disaggregated by project. Where payments are levied at an entity level rather than at a project level, the payments will be disclosed at an entity level rather than at a project level.

The table below summarizes which payment flows are levied at project level and therefore can be disclosed at this level:

Table 17: payment flows to be disclosed at project level

Ref	Type of Tax	Disclosed by company	Disclosed by project
	MMMD	<del>-</del>	-
1	Application Fees		<b>V</b>
2	Licence Fees		<b>√</b>
3	Area Charges		<b>V</b>
4	Valuation Fees		1
5	Environmental Protection Fund		<b>V</b>
6	Other fees & charges		
	ZRA		
7	Pay- As-You-Earn	<b>V</b>	
8	Import VAT	<b>V</b>	
9	Mineral Royalty		<b>V</b>
10	Commodity Royalty		<b>V</b>
11	Company Income Tax (including Provisional Tax)	<b>√</b>	
12	VAT	<b>V</b>	
13	Import/Customs Duty	<b>V</b>	
14	Withholding Taxes	<b>V</b>	
15	Excise Duty	<b>V</b>	
16	Property Transfer Tax		<b>√</b>
17	Advance Income Tax	<b>V</b>	
18	Export Levy	<b>V</b>	
19	Other taxes (ZRA)		
20	Withholding VAT	<b>V</b>	
	Local Councils		
21	Annual Business Fees		<b>√</b>
22	Property Rates		<b>√</b>
	MoL		
23	Ground Rent		<b>V</b>
24	Consideration Fees		<b>V</b>
25	Registration Fees		<b>V</b>
26	Preparation fees		<b>V</b>
	MoF		
27	Dividends from Government Shares	<b>V</b>	
28	Revenues from GRZ shareholding sale	1	
	ZCCM-IH		
29	Dividends from ZCCM-IH Shares	√	
30	Price participation fees	<b>√</b>	

Ref	Type of Tax	Disclosed by company	Disclosed by project
31	Revenues from ZCCM-IH shareholding sale	<b>V</b>	
32	Revenues from ZCCM-IH mining rights transfer	√	
	IDC		
33	Dividends and other revenues from IDC-Shares	√	
	Social Payments		
34	Corporate Social Responsibility In kind payments		√
35	Corporate Social Responsibility cash payments		√
	Other Significant Payments		
36	Other Significant Payments		

#### 3.2 Approach and Methodology

The reconciliation of revenues from the mining sector consisted of the following steps:

- conduct a scoping study to determine the scope of the reconciliation exercise;
- prepare of a reporting template (RT) and reporting instructions (See Annex 4 to this Report):
- collect payments and other data from Government Agencies and companies which provide the basis for reconciliation:
- compare payments and other data reported by Government Agencies and companies to determine if there are discrepancies between the amounts reported as being received by the authorities and the amounts reported as being paid by taxpayers; and
- contact Government Agencies and companies to investigate and resolve identified discrepancies.

# 3.2.1 EITI Reporting

The ZEITI result have utilised the EITI reporting guidelines. The country is required to disclose the following information as part of the reporting:

- Unilateral disclosures by government and /or companies in accordance with EITI requirements 2,3,4,5 and 6, with the exception of provisions relating to data quality and assurance (4.9 b);
- Disclosures of production, export and revenue data covering the fiscal year;
- A complete overview of the disclosed data; and
- An assessment by the MSG of the comprehensive and reliability of the disclosed data, identifying any gaps or weaknesses in reporting.

In view of the above, ZEC has decided to adopt a more mixed approached where only risky revenue streams are reconciled. These revenue streams are selected using a risk-based approach, and only revenues which present huge discrepancies are reconciled to ascertain whether recommendations of previous reports are implemented, or other corrective actions taken.

#### 3.2.2 Data collection, timeliness and quality

#### 3.2.2.1 Data Collection

A standard reporting template and instruction were provided to reporting entities in scope to complete and declare to the reviewer electronically. A copy of the disclosure is required to be signed off and lodged for disclosure as part of the ZEITI report.

#### 3.2.2.2 Data timeliness

The 2021 ZEITI Report was based on data for the fiscal year 2021, which is from 1 January to 31 December 2021.

The revenue streams included in the reconciliation scope relate only to payments made by companies and revenue received by Government Agencies in 2021. The period in which taxes are incurred by companies is not relevant; only the period in which the taxes were paid, and report is relevant for the revenue streams reported.

#### 3.2.2.3 Audit and Assurance Practices

#### **Extractive Companies**

The Companies Act 2017 prescribes the financial reporting requirements for private and public limited companies. All companies are required to prepare annual financial statements in compliance with the standards prescribed by ZICA. Zambia uses a three-tier Financial Reporting Framework. Entities are required to use one of the three frameworks depending on the type of entity. Under the three-tier financial reporting framework, entities are categorised as follows:

No.	Type of entity	Financial Reporting Framework
1	Listed Companies, Public Interest Entities and Government Owned Enterprises	Full IFRS
2	Economically significant companies-companies that are not public companies or quoted on the stock exchange with turnover of K20 million and above	IFRS for SMEs or Full IFRS if the company opts to use it
3	Micro and small entities- entities with Turnover of less than K20 million.	Zambia Financial Reporting Standard for Micro and Small Entities

The Annual financial statements of extractive companies are not systematically available to the public except for listed companies. In case of failure, the company

The Zambia Institute of Chartered Accountants (ZICA) is legally mandated to set auditing standards for application in Zambia. Since 2005, ZICA has adopted ISA as issued by the IAASB without modification and including effective date.

The Securities Act and the Lusaka Stock Exchange listing requirements demands that auditors of listed companies to be practicing members of ZICA and to apply standards set by ZICA. These requirements ensure that only auditors who are ISA compliant can audit these public interest entities.

#### State-owned enterprises (SOEs)

The Public Finance Act (2004) gives the Auditor General the responsibility of auditing state-owned enterprises. Section 44 (1) states, "It shall be the duty of the Auditor General to audit, in accordance with the provisions of the Public Audit Act the accounts of any statutory corporation." The Auditor General follows the standards issued by the International Organisation of Supreme Audit Institutions (INTOSAI).

Depending on the nature of companies, respective regulatory bodies require audited financial statements. For example

Insurance body requires all insurance companies to submit audited accounts;

- Bank of Zambia requires all banking institutions to provide audited accounts;
- Lusaka Stock Exchange and the Securities and Exchange Commission requires all listed companies to provide audited financial statements.

The Zambia Revenue Authority does not require companies to have audited accounts for tax purposes. However, it is widely acknowledged that an environment of high-quality financial reporting would also improve efficiency in tax assessment.

## **Government Agencies**

The annual Financial Statements of Government are prepared by the respective Ministries, Provinces and Spending Agencies (MPSAs). Within three months after the end of each financial year, the Ministry of Finance should consolidate the Financial Statements and prepare the annual Financial Report of the Republic. the information that should be included in the Financial Report are as follows:

- Revenue received by the Republic during that financial year;
- The expenditure of the Republic during that financial year;
- Gifts, donations and aid-in-kind received on behalf of the Republic in that financial year, their value and how they were disposed of;
- Debt repayments;
- Payments made in that financial year for purposes other than expenditure;
- The financial position of the Republic at the end of that financial year; and
- Other information as prescribed.

The Auditor-General of Zambia has a constitutional mandate to audit all public resources in the republic. The Office of the Auditor General (OAG) is the only Supreme Audit institution in Zambia mandated to audit all Government institutions, parastatal organizations, statutory boards, donor funded agencies and any other organisation in which public resources have been invested.

The OAG produce an annual audit report called the "Report of the auditor general on the audit of the accounts of the republic" not later than nine months after the end of the next financial year. The annually reports produced since 2003 are publicly available through are available on the OAG website.

The audit cover revenue and expenditure on the accounts for the Financial Year well as physical inspections of projects. The Report contains:

- Audit scope;
- Limitation of Scope;
- Audit Methodology;
- Audit Opinion;
- Key Audit Matters; and
- findings and recommendations identified during the audit process.

#### 3.2.3 Reconciliation and investigation of discrepancies

The reconciliation process was undertaken between 3 January and 20 April 2023. In conducting the reconciliation, the following procedures were performed:

• Initial reconciliation procedures: figures reported by extractive companies were compiled and compared with figures reported by Government Agencies.

• Reconciliation of variances: A threshold was set of ZMW 100,000,000 to guide the level of effort to put applied in attempting to investigate the variance.

## 3.2.4 Basis and period of reporting

The revenue streams included in the reconciliation scope relate only to the payments made by companies and revenues received by Government Agencies during the year 2021. The period in which companies incur the taxes is not relevant; only the period in which the taxes were paid and reported.

The reporting currency is Zambian Kwacha (ZMW). For payments made in foreign currency, the reporting entities were required to report in the currency of payment. Payments made in foreign (US\$) have been converted to ZMW at the actual rate used to record the transaction.

Where actual rates were not available, the average rate was applied for the period as published by the Bank of Zambia. The average exchange rate used during the reporting period (1 US\$ = ZMW 20).

#### 3.2.5 Procedures for the management and protection of the collected data

The following measures have been undertaken to protect the confidentiality and integrity of the data collected:

- Only necessary data required in the EITI standards, Terms of reference and reconciliation exercise was requested. Any information inadvertently communicated has been deleted and /or destroyed;
- Data collected is processed on password protected laptops and email communication are performed on secured messaging servers;
- Reporting entities were requested to address the completed reporting templates and any
  other information considered to be sensitive or confidential directly to the ZEITI secretariat
  generic email address infor@zambiaeiti.org;
- All requests for additional information from Government Agencies or Extractive Companies for the reconciliation purposes were processed in accordance with the above protocol.

## 3.3 Result of the reconciliation

# 3.3.1 Payments reconciliation between Extractive Companies and Government Agencies

The companies initially self-disclosed payments of ZMW 35,030 million to the Government, while the Government Agencies have reported revenues of ZMW 36,030 million. After reconciliation difference was ZMW19 million.

The table below shows the aggregated cashflows as reported:

Table 18: Aggregated cashflow

Aggregated payments	Initial reporting	Resolved discrepancies	Adjusted reporting
		(ZMW million)	(ZMW million)
	(ZMW million)		
Companies	35,165	958	36,123
Governments	35,866	576	36,442
Discrepancy	(701)		319
%	1.9%		0.9%



# 3.3.2 Cash flows per company

The detailed results of the reconciliation exercise per company are presented in the following table with post reconciliation differences noted between amounts reported as paid by in scope extractive companies and amounts reported as received by Government Agencies:

Table 19: Results of the Reconciliation per Company

		Templates Originally Lodged			Adjustments				
No.	Company	Extractive Companies data (ZMW Million)	Government data (ZMW Million)	Variance	Extractive Companies data (ZMW Million)	Government data (ZMW Million)	Extractive Companies data (ZMW Million)	Government data (ZMW Million)	Variance
1	KANSANSHI MINING PLC	11,354.57	11,514.15	159.59	-	-	11,354.57	11,514.15	159.59
2	KONKOLA COPPER MINES	- 239.91	- 486.87	- 276.96	-	-	- 352.91	- 335.87	- 23.04
3	LUMWANA MINING COMPANY LTD	5,419.07	5,890.83	471.76	-	- 0.10	5,419.07	5,890.73	471.66
4	MOPANI COPPER MINES	950.27	828.60	- 121.67	-	110.63	950.27	939.22	- 11.04
5	KALUMBILA MINERALS LTD	8,037.65	8,083.64	45.99	-	-	8,037.65	8,083.64	45.99
6	FQM OPERATIONS	949.14	1,606.65	657.51	525.76	- 16.62	1,474.90	1,590.03	115.13
7	CHAMBISHI COPPER SMELTERS	2,304.32	741.82	- 1,562.50	- 886.91	-	1,417.41	741.82	-675.59
8	ZCCM INVESTMENTS HOLDINGS	59.47	50.32	- 9.15	-	0	59.47	50.32	- 9.15
9	MAAMBA COLLERIES	597.28	614.16	16.88	-	- 2.20	597.28	611.97	14.68
10	NFC AFRICA MINING	1,324.01	2,364.62	1,040.61	936.47	0	2,260.48	2,364.62	104.14
11	LUBAMBE COPPER MINES	530.09	470.81	- 59.28	-	4.26	530.09	475.07	-55.02
12	KAGEM MINING	298.82	333.44	34.62	-	0	298.82	333.44	34.62
13	CHILANGA CEMENT	459.52	500.50	40.99	-	0	459.52	500.50	40.99
14	CNMC LUANSHYA	1,820.82	2,383.13	562.32	539.65	- 0.57	2,360.47	2,382.57	22.10
	Ministry of Finance-Dividend from govt shares	1,300.00	1,300.00	-	-	-	1,300.00	1,300.00	-
	Total in-scope companies	35,165	35,866	701	1,115	95	36,123	36,442	319

# 3.3.3 Cash flows per Revenue Stream

Table 20: Results of the reconciliation per revenue stream

	Table 20: Results of the reconciliation per revenue stream									
No.	Description of	Originally lod	ged templates	Adjustn	nents	Final Amount				
NO.	Payment	Company	Government	Company	Government	Company	Government	Difference		
MMM	D	60,953,666.90				60,953,666.90		60,953,666.90		
1	Application fees	474,000.00				474,000.00		474,000.00		
2	Licence fees	644,700.90		-		644,700.90		644,700.90	MMMD did not	
3	Area charges	12,625,798.00				12,625,798.00		12,625,798.00	provide individual	
4	Valuations fees	10,197,963.00				10,197,963.00		10,197,963.00	company breakdown of	
5	Chemical analysis	-	-		-	-	-	-	the fees paid	
6	Environment Protection Fund	324,997.00	324,997.00	-	-	324,997.00	-	324,997.00		
7	Other fees and charges	36,686,208.00	36,686,208.00			36,686,208.00	-	36,686,208.00		
ZRA		32,426,025,004.00	33,788,194,065.92	1,114,968,466.00	95,398,246.47	33,540,993,470.00	33,883,592,312.39	342,598,842.39		
8	Pay-As-You-Earn	2,388,397,435.00	2,401,086,730.19	-	4,258,522.98	2,388,397,435.00	2,405,345,253.17	16,947,818.17		
9	Company Income Tax (CIT)	12,372,671,455.00	12,125,774,690.51	- 280,000,000.00	- 14,707,912.83	12,092,671,455.00	12,111,066,777.68	18,395,322.68		
10	Withholding Taxes	757,553,751.00	879,766,438.14	-	- 1,911,160.61	757,553,751.00	877,855,277.53	120,301,526.53		
11	Property Transfer Tax	582,258.00	629,840.66	-	-	582,258.00	629,840.66	47,582.66		
12	Mineral Royalty Tax	11,857,841,257.00	12,468,520,282.08		- 2,197,688.53	11,857,841,257.00	12,466,322,593.55	608,481,336.55		
13	Export Levy	2,786,631.00	-	-	99,249,726.01	2,786,631.00	99,249,726.01	96,463,095.01		
14	Import VAT	1,818,489,840.00	2,126,276,254.07		103,726.00	1,818,489,840.00	2,126,172,528.07	307,682,688.07		
15	Import/Customs Duty	1,256,112,741.00	1,286,906,919.54	-	-	1,256,112,741.00	1,286,906,919.54	30,794,178.54		
16	Excise Duty	112,626,050.00	117,803,012.05			112,626,050.00	117,803,012.05	5,176,962.05		
17	VAT	- 1,924,052,211.00	102,422,636.08	2,001,882,869.00	11,378,098.50	77,830,658.00	113,800,734.58	35,970,076.58		

18	Withholding VAT (WHVAT)	10,480,086,391.00	9,024,569,792.64	606,914,403.00	- 567,613.05	9,873,171,988.00	9,024,002,179.59	- 849,169,808.41
19	VAT refunds	6,699,523,585.00	6,745,562,530.04	-	-	6,699,523,585.00	6,745,562,530.04	46,038,945.04
20	Other taxes - ZRA	2,452,991.00	-	-	-	2,452,991.00	-	- 2,452,991.00
Local	l Councils	281,819,999.00	_	-	_	281,819,999.00	_	- 281,819,999.00
21	Annual business Fees	324,947.00				324,947.00	-	- 324,947.00
22	Property Rates	281,495,052.00				281,495,052.00	-	- 281,495,052.00
MoL		4,180,918.00	-		-	4,180,918.00	1	- 4,180,918.00
23	Ground Rent	4,180,918.00				4,180,918.00	-	- 4,180,918.00
24	Other fees and charges	-	-	-		-	-	-
MoF		1,300,154,300.00	1,300,154,300.00		-	1,300,154,300.00	1,300,154,300.00	
25	Dividends from Government Shares	1,300,154,300.00	1,300,154,300.00			1,300,154,300.00	1,300,154,300.00	-
26	Revenues from GRZ Shareholding Sale	-	-		-	-	-	
ZCCM	N-1H	942,618,380.00	942,618,380.00	-	_	942,618,380.00	942,618,380.00	-
27	Dividends from ZCCM- IH Shares	-	-	-		-	-	-
28	Price participation Fees	942,618,380.00	942,618,380.00			942,618,380.00	942,618,380.00	-
29	Revenues from ZCCM- IH Shareholding Sales	-	-	-	-	-	-	-
30	Revenues from ZCCM- IH Mining Rights Transfer	-	-	-	-	-	-	-
IDC		31,948.00	_	-	-	31,948.00	_	- 31,948.00
31	Dividends and Other Revenues from IDC Shares	31,948.00	-	-	-	31,948.00	-	- 31,948.00
Socia	l Payments	28,350,132.00	_	-	-	28,350,132.00	_	- 28,350,132.00
32	Corporate Social Responsibility In-Kind payments	28,302,132.00	-			28,302,132.00	-	28,302,132.00
33	Corporate Social Responsibility Cash payments	48,000.00	-			48,000.00		- 48,000.00
	Total	35,165,873,380.90	35,866,966,745.92	701,968,466.00	95,398,246.47	36,123,841,846.90	36,442,364,992.39	- 319,476,854.51

## 3.4 Unilateral disclosure of revenues by Government Agencies

Government Agencies were requested to disclose unilaterally revenue streams collected from companies but not included within the reconciliation scope in accordance with EITI Requirement 4.1.d. Details of revenue by payment flow are set out in the table below:

No.	Collecting Agency / Entity	Total Payment to Government (ZMW million)
1	MMMD	60
2	ZRA	36,372
3	Local Councils	282
4	MoL	4
5	MoF	1,300
6	ZCCM-IH	942
7	IDC	-
8	Social Payments	27
Total		38,987

## 3.4.1 Revenues by Local Councils

The table below shows revenue received by local councils from the companies in the extractive industry

Table 21: Collection by local council

Local council	Property rates ZMW'000	Annual business fees ZMW'000	Rates collected
	ZMW 666	2.1111 000	ZMW'000
Chilanga	16,350.00	-	16,350.00
Chingola	28,947.00	-	28,947.00
Kabwe	154.00	-	154.00
Kafue	638.00	593.00	1,231.00
Kalulushi	46,481.00	-	46,481.00
Kalumbila	62,816.00	-	62,816.00
Kitwe	280.00	-	280.00
Luanshya	20,500.00	-	20,500.00
Lufwanyama	6,335.00	-	6,335.00
Lusaka	-	18.00	18.00
Mansa	187.00	-	187.00
Mazabuka	410.00	40.00	450.00
Mufulira	22,000.00	2,585.00	24,585.00
Mumbwa	2,400.00	-	2,400.00
Ndola	6,560.00	-	6,560.00
Sinazongwe	4,558.00	-	4,558.00
Solwezi	59,734.00	-	59,734.00
Siavonga	-	55.00	55.00
Zimba	-	10.00	10.00
	278,350.00	3,301.00	281,651.00

## 3.5 Unilateral disclosure of VAT claims and VAT refunds by in scope companies

In-scope extractive companies have been requested to report the amount of VAT claimed in 2021 and the VAT refunds received from ZRA in the same period. VAT refunds are the refunds actually repaid by ZRA in 2021 whether in cash or offsets against other taxes.

It is worth noting that VAT claimed, and VAT refunds have been declared only by the in-scope companies and have not been reconciled or confirmed by ZRA. Furthermore, VAT claimed declared does not represent a cumulative amount up to December 2021.

In-scope companies have been requested to disclose the amount of the VAT refundable balance as of 1 January 2021 and 31 December 2022.

The table below illustrates the amount of VAT paid in cash/offset, and the balance outstanding as at 31 December 2021

Table 22: Value Added Tax Refundable

No.	Collecting entity	Opening balance of VAT refundable as at 1 Jan 2021 ZMW million	VAT refundable in the calendar year ZMW million	VAT refunds paid (cash/offset) ZMW million	Closing balance of VAT refundable 31 Dec 2021 ZMW million
1	Kalumbila Mineral Ltd	4,024.00	2,236.00	(31.00)	6,229.00
2	KAGEM MINING LIMITED	-	64.00	(8.00)	56.00
3	LUMWANA MINING COMPANY LIMITED	1,457.00	(302.00)	-	1,155.00
4	CNMC LUANSHYA COPPER MINES	240.00	782.00	(451.00)	571.00
5	KONKOLA COPPER MINES PLC	2,101.00	2,956.00	(1,377.00)	2,232.00
6	FIRST QUANTUM MINING AND OPERATIONS LTD BM M S	467.00	526	(242.00)	751
7	MAAMBA COLLIERIES LIMITED	-	-	-	-
8	KANSANSHI MINING PLC	5,105.00	(2,165.00)	(1,084.00)	1,856.00
9	ZCCM INVESTMENTS HOLDINGS PLC			-	-
10	MOPANI COPPER MINES PLC	3,367.00	1,011.00	(449.00)	3,929.00
11	NFC AFRICA MINING PLC	-			-
12	LUBAMBE COPPER MINE LIMITED	38.00	227.00	-	265.00
13	CHAMBISHI COPPER SMELTER LIMITED	(300.00)	8,089.00	(3,119.00)	4,670.00
14	CHILANGA CEMENT PLC	-	26.00	-	26
	Total	16,499.00	13,450	(6,761.00)	21,740

## 4 EXTRACTIVE SECTOR IN ZAMBIA

## 4.1 Overview of the extractive sector

#### 4.1.1 Mining

The mining industry has been the main economic backbone of the country for many years. Zambia is as a major producer of copper in the world. The country's copper reserves are estimated at 21 million metric tons, 6% of the world copper reserve (https://theconversation.com/climate-change-action).

In 2021, Zambia was the eighth largest copper producing country in the world and second in Africa. In addition to copper, Zambia produces other minerals such as gold, cobalt, manganese, iron, emerald and other gemstones, industrial as well as energy minerals.

Many of the country's large copper mining and processing operations are located on the Copperbelt and North-Western provinces. The other eight provinces of the country also house mining companies for copper, cobalt, gemstones and other minerals.

The Government of Zambia retains minority interests in most of the large copper projects through its holding company known as Zambia Consolidated Copper Mines Investments Holdings Plc (ZCCM-IH), with the exception of Mopani Mines. The government's shares in Mopani mines increased to 100% after Glencore agreed to the request from ZCCM-IH to transfer all the shares held by Carlisa Investments, which is 90 per cent shares, to ZCCM-IH Plc on 18th January 2021. This made ZCCM-IH hold 100% shares in Mopani.

The mining sector is administered by the Geological Survey Department, the Mines Development Department, and the Mines Safety Department of the Ministry of Mines and Minerals Development.

## 4.1.1.1 Artisanal and Small Scale Mining in Zambia

Artisanal and small-scale mining (ASM) is an important livelihood activity for millions of people in the developing world representing as many as 90% of the global mining workforce, however, environmental, social, business and labour challenges have hindered the potential of ASM to contribute to sustainable development.

The artisanal and small scale mining sector are facing many challenges. A recent census of development minerals in Zambia, conducted by the ministry of mines and ACP\_EU development minerals programme, revealed that of the 109 mining plots visited in 10 provinces of the country, approximately 75% held legal licenses. A vast majority of the ASM were unaware that their activities required a licence. According to the Planning department within the MMMD the main challenges of the ASM sector in Zambia are:

- Limited access to financial resources. The majority of ASM workers cannot afford to buy the required equipment;
- ASM is conducted in the unsafe and uncoordinated way;
- Only a few ASM pay taxes since most are illiterate and do not maintain proper records;
- There is none compliance on reporting production returns and annual licence fee renewal;
   and
- The sector lacks appropriate management and technical skills.

## 4.1.2 Oil and Exploration

Oil and gas exploration in Zambia dates from 1971 when Romanian geologists assessed the petroleum potential in Zambia and indicated that the Barotse basin had potential for petroleum. In the same year, the geological survey department under the ministry of mines undertook a survey over Barotse area resulting in drilling of some shallow drill holes to gather information on the underlying geology.

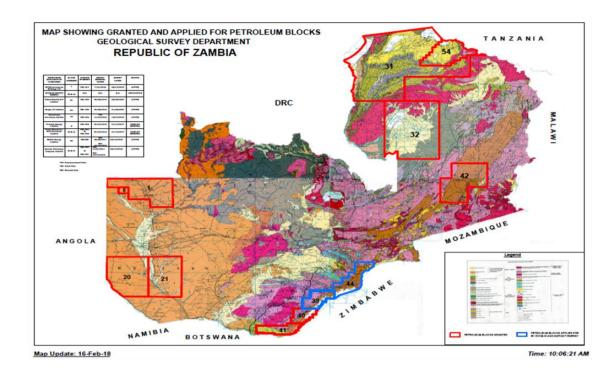
In the mid-1980s, the country was demarcated into five oil-gas blocks that is, A, B, C and D, following the geo-physical survey conducted across the sedimentary basins in the country between 1982 and 1984. Oil and gas exploration was conducted in Blocks A and B, located in Luangwa and Zambezi basins, which were granted to Placid Oil and Mobil. The two companies conducted geological, geochemical and geophysical exploration and acquired two-dimensional seismic data in the two blocks. The explorations conducted resulted in the drilling of two wildcat holes in the area. However, both holes were dry possibly due to the fact that the deepest parts of the Karoo which could have had potential were not reached by the drilled holes. Consequently, oil and gas exploration within the Luangwa Basin was abandoned in 1988.

Oil and gas exploration resumed in the 2000s, following the discovery of oil and gas in Uganda and Kenya in the Great East African Rift Valley, which is believed to have extended to Zambia. The discovery of oil and gas in East Africa rekindled the interest by the exploration companies to explore in the basins of Zambia. The interest shown by the exploration companies, coupled with the reports of oil seepages in North-Western Province, prompted the Government to resume oil and gas exploration. The Ministry of Mines and Minerals Development, embarked on preliminary exploration, from 2005 to 2008. These activities started in North-Western Province and involved collection of soil samples and testing using a technique called Microbial Prospecting for Oil and Gas (MPOG). This technique was based on the understanding that oil and gas fields emit hydrocarbon gases at the surface of the earth which micro-organisms known as hydrocarbon Oxidizing Bacteria (HOB) depend on as their sources of energy. Therefore, the presence of the bacteria is an indication of the presence of hydrocarbons in the ground. Laboratory results from the collected samples tested positive for these bacteria. The positive result encouraged the Government to extend prospecting activities to other provinces and to revise the legal framework.

Prospecting activities were extended to Western, Eastern, Southern, Northern and Luapula provinces. The Petroleum Exploration and Production Act 1985 was repealed and replaced with Petroleum Exploration and Production Act 2008. The information generated using the MPOG was used to demarcate prospective areas into blocks in preparation for the participation of the private sector. The blocks are licenced through a competitive bidding. Three licencing rounds have so far been held in 2011, 2013 and 2016. Seventeen licences were issued in 2011, nine in 2013 and two in 2016. Currently, twelve out of fifty-six blocks are under licence. This is because twelve out of seventeen issued in 2011 were cancelled in 2015 due to non-compliance with the conditions of grant and four were merged into one block. Of the twelve blocks under licence, six are currently active. (Source: MINISTERIAL STATEMENT ON THE UPDATE ON STATUS OF OIL AND GAS EXPLORATION IN ZAMBIA BY THE HON. MINISTER OF MINES AND MINERALS DEVELOPMENT, MR YALUMA 22 July 2017)

A total of 12 blocks were licensed to six Companies namely Geo Petroleum Limited (Block 31), Mafula Energy Limited (Block 32), Sargas Oil Limited (Block 54), Tiiseza Zambia Limited

(Block 18), Barotse Petroleum Limited (Blocks 20 and 21) and ZCCM-IH (Blocks 1, 17, 27, 39, 44 and 52).



## 4.2 Legal Framework and fiscal regime

## 4.2.1 Mining sector

#### 4.2.1.1 Legal framework

The Ministry of Mines and Minerals Development is responsible for enacting legislations for the mining sector in Zambia. The Mines and Minerals Act (1995) enacted by the Zambian government simplified licensing procedures significantly, placed minimum reasonable constraints on prospecting and mining activities and created a favourable investment environment. At the same time, the act allowed international arbitration to be written into development agreements, if deemed necessary.

In 2008, this act was replaced by the Mines and Minerals Development Act 2008, which ruled that no special agreements should be entered into by the government for the development of large-scale mining licenses and annulled the development agreements concluded under the previous Act.

On 22 December 2014, the Mines and Minerals Development Act [No.11 of 2015] was amended and became effective on 1 July 2015 although the date of assent is 14 August 2015.

During 2016, a new amendment, Mines and Minerals Development (Amendment) Act [No. 14 of 2016], was further adopted and became effective on 1st June 2016.

On 23 December 2018, an Act to amend the Mines and Minerals Development Act, [No.11 of 2015] was assented to. This Act came into operation on 1st January 2019.

Therefore, the primary law governing the mining sector is the Mines and Minerals Development Act (No.11 of 2015) as read together with the Mines and Mineral Development (Amendment Act [No. 14 of 2016] and Mines and Mineral Development (Amendment) Act [No.18 of 2018].

The Ministry of Mines and Mineral Development (MMMD) deals with mining rights, licences, large scale mining in Zambia, gemstones mining, health and safety, environmental protection, and geologic services on analyses, royalties and charges. The sector is administered by the Geological Survey Department, the Mines Development Department, the Mining Cadastre Department and the Mines safety Department of the MMMD.

The key responsibilities of each agency in managing the mining sector can be summarised as follows:

Table 23: Roles and responsibilities of the relevant mining government agencies

Entity/Department	Role
Ministry of Mines and Minerals Development	The MMMD is responsible for the development and management of mineral resources in a sustainable manner for the benefit of the people of Zambia. The MMMD is responsible for enacting legislations for the mining sector in Zambia and its mission. Its other tasks include supervision of mining activities, negotiation with mining companies with respects to environmental and social provisions contained in subsidiary agreements to the development agreements and prescribing royalty rates. Policy decisions within the ministry are made by the Minister, assisted by the Deputy Minister. Operational matters are overseen by the Permanent Secretary who oversee the departments within the ministry.
Mining Licensing Committee	The committee:
	<ul> <li>Considers applications for mining rights and non-mining rights and grant, renew, or refuse to grant or renew mining rights and non-mining rights.</li> <li>Terminate, suspends, or cancel mining rights and non-mining rights; amend the terms and conditions of mining rights and non-mining rights; and</li> <li>Advise the minister on matters relating to its functions under the Mining Mineral Development Act.</li> </ul>
Geological Survey	The role of the Geological Survey is to provide geological, geochemical and
Department	geophysical data and information aimed at encouraging primarily the mineral sector and non -mining sector investment and undertake regional geoscience and geological resource mapping, and compile resulting quality products ready for publication in form of maps. The department also archives statutory reports submitted by mineral tenement holders and is the State repository of all geoscience data and further provide sound professional technical advice and services to the State and all other stakeholders.
Mines Development	The department is responsible for the issuance and administration of all
Department	prospecting, retention and mining licences, together with the monitoring of mining operations to ensure that mine development is in line with approved programs of operations and in accordance with the Mines and Minerals Development Act. The Department is also responsible for collection, compilation and dissemination of mineral production statistics, undertaking reconnaissance surveys and demarcation of mining rights/plots
Mining Cadastre Department	The department is responsible for mining cadastre surveys or maps and holds a comprehensive register of the mining rights in the country. The department has the sole responsibility of overseeing the process of granting and managing mineral licenses throughout the country.
Mines Safety Department	The Department responsible for all matters pertaining to safety and health of persons employed in the Exploration, Mining and Mineral processing operations in the country. The MSD is divided into four technical sections - Mining, Explosives, Machinery and Environment - which enforce the relevant legislative and statutory instruments, in all aspects of safety in mining operations.

## 4.2.1.2 Fiscal regime

The Zambian mining sector is structured as a licence system rather than as a contract regime and production sharing system. The rights and obligations of licensees are governed principally by the terms and conditions of the licence and general law.

- The fiscal regime of the mining sector in Zambia is guided by:
- The MMD Act, 2015
- The MMD Regulations, 2016
- The general law (Income Tax Act, Customs and Excise Act, the Property Transfer Tax Act and the Value Added Tax Act and other related legislation).

The Zambia's mineral fiscal regime in 2021 is summarised below:

Table 24: Zambia's current mineral fiscal regime- effective 1 January 2021

Royalty rate		
Base Metals	5% of norm value	
Copper	5.5% - 10% of norm value	
Cobalt and Vanadium	8% of norm value	
Precious Metals	6% of gross value	
Gemstones	6% of gross value	
Energy and Industrial Minerals	5% of gross value	
Tax deductible	No	
Corporate Income Tax		
Tax on income from mineral processing	35%	
Company tax rate on income from Mining operations	30%	
Withholding tax		
Services rendered by affiliated entities	20%	
Services rendered by other entities	20%	
Interest on loan for mining operations	20%	
Hedging activity as part of mining	No	
Tax on hedges (treated as separate source)	35%	
Capital expenditure allowance	20%	
Loss carry forward-years	10 years	
Loss deduction cap-percentage of income	50%	
Transfer pricing rules on interest payments	Yes	
Value Added Tax	Exports are zero rated	
VAT rebate on fuel	70%	
VAT rebate on electricity	80%	
VAT on imported capital equipment and machinery	Zero rated	
Input VAT claims on consumables	Allowed under SI36 of 2020 effective April 2020 allowed as a COVID relief measure.	
Customs duties		
Export duty (concs & other semi processed material)	10%-15%	
Customs duties on capital equipment & machinery	Exempt	
Import duty on copper and cobalt concentrates	0%-5%	
Export duty precious metals including gold, precious stones and gemstones	15%, however Suspended for gold and diamonds effective 30 March 2020 under SI 40 of 2020	
Customs duties on specified capital equipment & machinery	10%	

The following table shows the tax incentives available for mining operations in the year 2021:

Table 25 Tax Incentives for mining companies 2021

No.	Tax Incentive description
1	Guaranteed input tax claim for ten years on pre-production expenditure for exploration companies in the mining sector
2	Interest on which a deduction is not allowed (in excess of threshold) may be treated as incurred during the next charge year and carried forward for a period of ten years
3	Tax losses shall be deducted from 50% of the income of the person from the mining operation provided that the losses shall not be carried forward beyond 10 subsequent charge years after the charge year in which the loss is incurred
4	Any mining company holding a mining license carrying on the mining of base metals is taxed at 30%
5	Dividends paid by a mining company holding a mining license and carrying on mining operations is taxed at $0\%$
6	20% mining deduction on capital expenditure on buildings, railway lines, equipment, shaft sinking or any similar works
7	Allowable deduction of actual costs incurred by way of restoration and rehabilitation works or amounts paid into the Environmental Protection Fund pursuant to Section 86 of the Mines and Minerals Development Act 2015
8	Capital allowances at 50% of the cost of implements, plant or machinery used exclusively for mineral processing
9	Zero rating of capital equipment and machinery listed in the Second Schedule of the Zero-rating Order when supplied to a holder of a large-scale mining licence

## 4.2.1.3 Types of mining rights

The Zambian government policy is not to participate in exploration or other mining activities, or in any shareholding activity other than in a regulatory and promotional role. The right to explore or produce minerals is authorised by a licence granted under the Mines and Minerals Development Act No. 11 of 2015.

The following are the types of licences that are available for small scale mining operators:

Table 26: Types of mining rights

Mining right	Area in cadastre units	Area in hectares	Duration	Rights conferred
Large Exploration Licence	Min 301 Max 59,880	200,000 ha (2,000 km2)	4 years renewable for two periods of 3 years*	The exclusive rights to carry on exploration in the exploration area for the minerals specified in the licence and to do all such other acts and things as
Small Exploration Licence	Min 3 Max 300	10,000ha	4 years renewable for two periods of 3 years**	are necessary for, or incidental to, the carrying on of those operations.
Artisanal Mining Right	Min 1 Max 2	6.68ha	2 years renewable	The exclusive rights to carry on mining, processing and exploration in the mining area and do all such other acts and
Small Scale Mining Licence	Min 3 Max 120	400ha (4km2)	10 years renewable	things as are necessary for, or incidental to, the carrying on of those operations.
Large Scale Mining Licence	Min 121 Max 7,485	25,000ha (250km2)	25 years renewable	

<sup>\*</sup> A holder of an exploration licence shall relinquish fifty percent of the exploration area at each renewal

<sup>\*\*</sup> Exploration licence for small scale exploration and gemstones, other than diamonds, is not renewable.

In addition, the following non-mining rights can be granted under the MMD Act in Zambia:

Table 27: Types of non-mining rights

Non-Mining right	Area in cadastre units	Area in ha	Duration in years	Rights conferred
Mineral Processing Licence	Max 7 485	25,000ha (250km2)	25 years renewable	The exclusive rights to carry out mineral processing in the minerals specified in the licence and to do all such other acts and things as are necessary for, or reasonably incidental to, the carrying on of those operations.
Mineral Trading Permit	N/A	N/A	3 years renewable	The exclusive rights to trade in minerals
Mineral Import & Mineral Export Permit	N/A	N/A	1 year limited to the quantities specified on the permit	The exclusive rights to import or export any mineral, ore or mineral product
Gold Panning Certificate	N/A	N/A	2 years renewable for 1 further period	The exclusive rights to pan for gold and shall be issued only over areas specified by geographical coordinates along water courses and bodies

#### 4.2.2 Petroleum sector

#### 4.2.2.1 Legal framework

The legal framework governing the upstream petroleum industry is the Petroleum (Exploration and Production) Act of 2008 and the Petroleum and Production (General) Regulation 2011 and the Petroleum (Exploration and Production) (National Petroleum Company) Regulations, 2011.

An Act to amend the Petroleum (Exploration and Production) Act, 2008 was assented to parliament on 23rd March 2021. The amended Act is cited as the Petroleum (Exploration and Production) (Amendment) Act, 2021, and is read as one with the Petroleum (Exploration and Production) Act, 2008, which is the principal Act.

The key regulators include the Minister for Mines and Mineral Development, the Petroleum Committee, the Petroleum Technical Committee and the Hydrocarbon Unit. The main regulator is the Ministry of Mines and Mineral Development, who is also the issuing authority of all petroleum rights under the Act. Despite having considerable power, MMMD cannot act without coordinated input from other regulators. For instance, the Minister may not approve the grant or renewal of petroleum rights without first referring the matter to the Petroleum Technical Committee for scrutiny. Similarly, the Petroleum Technical Committee is tasked with making recommendations to the Petroleum Committee. Without the approval of the Petroleum Committee, the Minister may not act.

The key responsibilities of each agency in managing the petroleum sector can be summarised as follows:

Table 28: Roles and responsibilities of the relevant petroleum government agencies

Entity/department	Role		
MMMD	The Ministry divides the territory into blocks with the approval of the Petroleum Committee and issue invitations for bids for the rant of the petroleum exploration licences.		
The Hydrocarbon Unit	The Hydrocarbon Unit is an establishment within the Geological Survey Department of the Ministry of Mines and Minerals Development, with the core responsibility of effectively co-ordinating petroleum exploration activities in the country. It is also instrumental in building institutional capacity in the management of petroleum and other exploration activities in the event that a commercial discovery is made.		
The Petroleum Technical Committee (PTC)	The Committee ensures evaluation of the bids and applications and makes recommendation to the PC.		
The Petroleum Committee (PC)	The Committee grants the licences based on the recommendation made by the PTC.		

#### 4.2.2.2 Fiscal regime

The Zambian Petroleum sector is structured as a licence system rather than as a contract regime and production sharing system. The rights and obligations of licences are governed principally by the terms and conditions of the licence, and the legislation listed below. All companies are using conditions attached to exploration licenses since the Petroleum (Exploration and Production) legislation of 2008 was enacted.

The Zambian government generates revenues from exploration companies operating in the gas and oil industry through taxation. Taxation in Zambia is governed by the Income Tax Act, Customs and Excise Duty Act, the Property Transfer Tax Act and the Value Added Tax Act and other related legislations. Under the Income Tax Act, corporate tax applicable on taxable income of companies holding petroleum development and production licences is 35%. In addition, 10% withholding tax is charged on rentals, and 15% on bank interest, dividends, and 20% management and consultancy fees for non-resident and 15% for local consultants.

Table 29: Zambia's petroleum fiscal regime

Table 29: Zambia's petroleum fiscal regime	
Royalty rate	
Crude oil	12.5% of the wellhead
N	value
Natural gas	5% of the wellhead value
Fees for Inspection of the Register	
For general search and examination of the register	3,000 Fee/unit
For the supply of a copy of and entry on the register	5,278 Fee/Unit
Application Fee	
For petroleum exploration licence and its renewal	26,389 Fee/Unit
For a development and production licence	52,778 Fee/Unit
Annual Licence Fee	
Exploration	300,000 Fee/Unit
Production	1,019,444 Fee/Unit
Surface Rentals	
Initial exploration period per square kilometre or kwacha equivalent	53
First renewal period per square kilometre or kwacha equivalent	106
Second renewal period per square kilometre or kwacha equivalent	158
Annual surface rentals for a licence area during the production period (per square	26,389
kilometre or part thereof)	
Corporate Income Tax	
Corporate tax applicable on taxable income of companies holding petroleum	35%
development and production licences.	
Withholding Tax	
Rentals	10%
Bank interest	15%
Dividends	15%
Management and consultancy (local/foreign)	15%- 20%
- · ·	

## 4.2.2.3 Types of petroleum rights

The Petroleum (Exploration and Production) Act, 2008 (the "Petroleum Act") provides that all property and control over petroleum and accompanying substances, in whatever physical state, located in Zambia is vested in the President on behalf of the State.

In order to acquire exploration rights, a person qualified to hold exploration rights prescribed by the Petroleum Act is required to respond to a Gazette notice issued by the Minister of Mines and Mineral development (the "Minister") in two newspapers of the general circulation in Zambia inviting bids for the grant of petroleum exploration licences in respect of any blocks or blocks specified in such a notice.

The following are the types of licences that are available for petroleum operators:

Table 28: Types of petroleum rights

Petroleum right	Duration	Rights conferred
Petroleum exploration licence	4 years renewable for two periods of 3 years	The exclusive rights to explore for petroleum in the exploration area and to carry on such operations and execute such works as are necessary for that purpose
Petroleum development and production licence	Period not exceeding twenty-five years	The exclusive rights:  To carry on exploration, development and production operations in the development and production area  To carry on such operations and execute such works in the development and production area as may be considered necessary

#### 4.3 Contract and licence allocation

## 4.3.1 Mining sector

#### 4.3.1.1 Mining rights allocation process

All mining rights are acquired in accordance with the provisions of the Mines Act. Mining rights under the Mines Act consist of a mining licence or an exploration licence. There is a strict requirement that a person shall not prospect for minerals or carry on mining operations or mineral processing operations without the authority of a mining right or mineral processing licence granted under the Mines and Minerals Development Act (2015).

The act sets up two cadastre offices - one at the central level (to process applications for mining rights) and one at the provincial level (to forward applications to the central office).

The Mining Cadastre Office receives, processes, and administers applications for mining rights and mineral processing licenses; and maintains public cadastral maps and cadastre registers.

#### a). First-come, first served basis

The following procedure is followed for each application:

## **Application**

- client submits application forms, duly filled in with coordinates in prescribed format with application fee.
- client countersigns against an assigned number in the appropriate Register
- An officer opens a physical file.
- the application is recorded electronically.

#### **Evaluation and validation**

The application should go through a validation process which checks whether:

- the shape complies with the grid prescribed.
- the area falls within the prescribed limit.
- the area applied for is free.
- the applicant has priority over the area applied for

Once the application has been validated, it is submitted to the Mining License Committee (MLC), which is responsible for grant, renewal, termination, suspension, cancellation, and amendment of mining and non-mining rights. MLC comprises the following persons:

- (1) the Director of Mines
- (2) the Director of Geological Survey
- (3) the Director of Mines Safety
- (4) the Director of Mining Cadastre who shall be secretary.
- (5) one representative each of the Ministries responsible for:
  - · the environment
  - land
  - finance
  - labour

#### (6) a representative from:

- the Attorney-General Office
- the Zambia Development Agency
- the Engineering Institution of Zambia

The criteria considered when assessing the application for a mining exploration and exploitation permit are described respectively in Sections 22 and 31 of the MMDA and are presented in Annex 7 of this report.

#### **Awarding process**

The MLC shall, within 90 days of the receipt of an application, grant the applicant a mining licence if the applicant meets the requirements.

The allocation of mining titles is governed by the principle of "first in time, first in right". In the case where more than one person applies for a mining right over the same area of land, the Committee shall dispose of the applications in the order in which they are received.<sup>1</sup>

The Director of Mining Cadastre shall, where an application is rejected, inform the applicant of the rejection and give reasons for the rejection in writing.

In 2021, 1,296 licences were granted to 945 holders. The types of rights granted are set out as follows:

Table 31: mining rights granted in the year 2021:

Туре	Description	Granted licences	Number of Holders (*)	
AMR	Artisanal Mining Right	239	196	
LEL	Large Scale Exploration Licence	455	306	
LML	Large Scale Mining Licence	7	5	
SEL	Small Scale Exploration Licence	539	386	
MPL	Mineral Processing Licence	19	19	
SML	Small Scale Mining Licence	37	33	
Total		1296	945	
Common MAMP				

Source: MMMD

(\*) the same entity may hold more than one right.

These licences are detailed in Annex 3 to this report.

## b). Competitive bidding process

In accordance with the new MMDA, auctioning shall be undertaken in areas where known mineral resources exist. The Minister shall issue invitations for bids for mining rights over identified areas or mineral resources which are not subject to mining rights or non-mining rights<sup>2</sup>. In the latter case the following procedure is followed:

Stages	Procedure
1. Notice publication	The notice is published in a newspaper of general circulation in Zambia

<sup>&</sup>lt;sup>1</sup> MMDA 2015 – Article 15

<sup>&</sup>lt;sup>2</sup> MMDA 2015 – Article 19

Stages	Procedure
2. Bids	The notice is issued by the Minister of Mines and shall include:
	- a description of the areas with map and geographical coordinates for which the bids are to be solicited;
Notice	- the procedures and rules relating to the submission of the bids;
	- the period within which the bids shall be submitted.
3. Bids	The Minister shall set up a technical committee to evaluate bids
submission for evaluation	The Minister shall, within fourteen days from the date of the expiry period, refer the bids for evaluation by the technical committee set up.
	The technical committee shall consider the following in evaluating the bids:
	- the bidder's investment and financial plans;
	- in the case of a holder of a mining right, whether the holder has been compliant with the provisions of this Act and the terms and conditions of the mining right;
4. Bids Evaluation	- the bid price; and
	- any other relevant matters for purposes of this Act.
	The technical committee shall provide a detailed analysis of all the bids, ranked in accordance with pre-determined parameters, and recommend to the Committee the bidder with the highest score to be granted the relevant mining right in accordance with the provisions of this Act.
5. Granting of Licences	The MLC shall, upon receipt of the recommendation by the technical committee, grant a mining right to the recommended bidder in accordance with the provisions of this Act.

According to the Cadastre Department no bidding has taken place to date since the enactment of the MMDA 2015.

#### 4.3.1.2 Mining rights transfer

The process for transferring or assigning a mining right or mineral processing licence is provided for under the Mines Act and the Mine Regulations. The statute considers three means of transfer or assignment:

- the transfer of a mining right or mineral processing licence, or
- the transfer or assignment of a share or shares in a company that holds a mining right or mineral processing licence, or
- the transfer of control of a company that holds a mining right or mineral processing licence.

## Transfer of a mining right or mineral processing licence

The transfer, assignment, encumberment or otherwise deal with a mining right or a mineral processing licence, or an interest in a mining right or a mineral processing licence, is subject to the prior approval of the Minister and the presentation of a tax clearance certificate.

A holder of a mining right or mineral processing licence or a person with an interest in a mining right or mineral processing licence who intends such operations shall apply for approval by the Minister and give such details of the transferee as would be required in an application for a mining right or mineral processing licence upon payment of the prescribed fee.<sup>3</sup>

Transfer of a mining right without first obtaining the consent of the Minister as required by the Mines Act renders such a transfer void.

An assignment or transfer can be made at any time during the tenure of the right, but not less than 120 days before the expiry of the licence and must be accompanied by an application for a mining right (or mineral processing licence) for the prospective assignee or transferee.

Section 66 of the Mines Act states that A holder of a mining right or mineral processing licence or interest in the mining right or mineral processing licence shall give to the Minister such details of the transferee as would be required in an application for a mining right or mineral processing licence. This implies that the same criteria considered when assessing the application for a mineral exploration and exploration permit are applicable for transfers.

The criteria are detailed in Annex 7

<sup>&</sup>lt;sup>3</sup> MMDA 2015 – Article 66

During 2021, 25 licenses were transferred. The types of rights transferred are set out as follows:

Table 32: Mining licences transferred in 2021.

_		2021		
Туре	Description	Transferred Licences	Number of Holders*	
LEL	Large Scale Exploration Licence	6	6	
LML	Large Scale Mining Licence	3	3	
SEL	Small Scale Exploration Licence	4	4	
MPL	Mineral Processing Licence	2	2	
SML	Small Scale Mining Licence	10	10	
Total		25	25	

<sup>\*</sup> The same entity may hold two types of rights.

These licenses are detailed in Annex 3 to this Report.

According to the letter issued by the Mining Cadastre Department dated 16 January 2023, the decision to award and transfer of mining licences in the year 2021 was done on a first-come, first-served basis. The letter further stated that the transfer of mining licences was done according to the provisions of section 66 of the Mines Act. The letter confirmed that the decision to award and transfer licences was made in accordance with the criteria set out in section 22 and 31 of the Mines Act, and that there were no deviations from the applicable legal and regulatory framework governing mining licence transfers for the period concerned. The letter is attached in Annex 6 of the report.

#### Transfer of control of company

Furthermore, a holder of a mining right or mineral processing licence shall not, after the date of the grant of the right or licence, without the prior written approval of the Minister:

- register the transfer of any share or shares in the company to any person or that person's nominee if the effect of doing so would give that person control of the company; or
- enter into an agreement with any person if the effect of doing so would be to give that person control of the company.

Section 67 of the Mines Act 2015 stipulates that a person is deemed to have control of a company:

- if the person or that person's nominee holds, or the person and that person's nominee together hold, a total of 50% or more of the equity shares of the company; or
- if the person is entitled to appoint, or to prevent the appointment of, half or more than half of the number of Directors of the company.

According to the cadastre department, there is no record on transfers of control of companies during 2021.

4.3.1.3 Technical and financial criteria used to grant and transfer mining licences in 2021

The criteria considered when assessing the application for a mining exploration and exploitation permit and the request for transfer of a mining licence are described respectively in Section 21 and 31 of the MMD Act 2015 and are presented in Annex 7. Those criteria have the same weight in the assessment process.

A summary table of the technical and financial criteria used during 2021 is presented in the table below:

Table 33: Summary of the technical and financial criteria used for awarding and transferring mining licences

Application for exploration				
licence	Technical criteria			
	<ul> <li>The applicant has the technical ability to conduct the proposed exploration optimally in accordance with the exploration work programme.</li> <li>If the land is within a National Park, Community Partnership Park, Game Management Area, bird or wildlife sanctuary, National Forest, Local Forest, Botanical Reserve or private forest or is land to which subsection (1) of section fifty-two of the MMD Act applies, the applicant has obtained the necessary written consent of the appropriate authority.</li> <li>The proposed programme of exploration operations is adequate and makes proper provision for environmental protection.</li> <li>the proposed exploration area is not the same as, and does not overlap in any manner with, an existing mining right or mineral processing licence area.</li> <li>If the applicant is a holder, that the applicant has not contravened any condition of the licence or permit or any provision of this Act.</li> </ul>			
	Do these criteria nave the same weight? YES  Do all these criteria apply to obtain a licence? YES			
	Financial criteria			
	<ul> <li>The applicant has the financial resources to conduct the proposed exploration optimally in accordance with the exploration work programme.</li> <li>The estimated expenditure is compatible with the proposed exploration work programme, area size and duration of the exploration work programme.</li> <li>Do these criteria have the same weight? YES</li> <li>Do all these criteria apply to obtain a licence? YES</li> </ul>			
Application for mining	Award and Transfer			
licence	Technical criteria			
	<ul> <li>Whether there are sufficient deposits or resources of minerals to justify their commercial exploitation</li> <li>The area of land over which the licence is sought is not in excess of the area required to carry out the applicant's proposed programme for mining operations.</li> <li>The proposed programme of mining operations is adequate and compliant with the decision letter in respect of the environmental project brief or environmental impact assessment approved by the Zambia Environmental Management Agency</li> <li>Where consent is required for the area under any written law, that the applicant has submitted evidence of that consent.</li> <li>The standards of good mining practice and the applicant's proposed programme for development, construction and mining operations in order to ensure the efficient and beneficial use of the mineral resources for the area over which the licence is sought.</li> </ul>			

	The applicant is not in breach of any condition of the exploration licence or any provision of this Act In respect of large-scale mining— whether the applicant has the financial resources and technical competence, and the financing plan is compatible with the programme of mining operations the applicant's undertaking for the employment and training of citizens and promotion of local business development  Do these criteria have the same weight? YES Do all these criteria apply to obtain a licence? YES  Financial criteria whether the applicant's feasibility study report is bankable The applicant's capital investment forecast  Do these criteria have the same weight? YES Do all these criteria apply to obtain a licence? YES
Laws where the financial and technical criteria for the award and transfer of mining licences are defined.	Section 21 and 31 of the Mines and Mineral development Act 2015
Please summarise the licences that have been granted in the current year under this regime (first-come, first-served basis)	Refer to table 29
Could you confirm that these licences have been granted or transferred according to the technical and financial criteria described above?	Yes, Confirmation obtained from the Mining Cadastre Department. Refer to Annex 7 to this report.
Were there any significant deviations from applicable legal and regulatory framework governing the granting and transfer of licences?	Yes  Confirmation obtained from the Mining Cadastre Department. Refer to Annex 7 to this report.  The OAG report for the period under review lists some deviations.

#### 4.3.2 Petroleum sector

## 4.3.2.1 Petroleum rights allocation process

In accordance with the Petroleum Act 2008, the blocks are licenced in Zambia through a competitive bidding. The main stages of granting a petroleum exploration licence involve the constitution of blocks, advertising and application, evaluation and recommendation, licence offer and licence grant.

#### Constitution of blocks

The Minister, with the approval of the Petroleum Committee, divides the territory of the Republic of Zambia into blocks according to the grid system.

In line with Section 88, Part XIII of the Petroleum (Exploration and Production) Act, 2008, the granting authority of the petroleum exploration licence is the Petroleum Committee which is composed of the following:

- The Minister of Mines and Mineral Development (The Chairperson)
- Four (4) ministers appointed by the President; and
- The Governor of the Bank of Zambia

#### Advertisement and application

The Minister may, by notice in the Gazette and in two newspapers of general circulation in the Republic, issue invitations for bids for the grant of a petroleum exploration licence in respect of any block or blocks specified in the notice in accordance with Section 9 (1), Part II of the Petroleum (Exploration and Production) Act, 2008.

#### The notice includes:

- a description of the blocks for which the bids are to be solicited;
- the procedures and conditions relating to the submission of the bids; and
- the period within which the bids shall be submitted.

#### Evaluation and recommendation

Within 5 days after the opening of the tender box, the application should be forwarded to the Petroleum Technical Committee (PTC) for consideration. The Technical Committee shall within thirty days of receiving an application forwarded, consider such application and may, within that period, cause such investigations to be made or such consultations to be carried out as the Technical Committee may consider necessary to assess whether or not the criteria have been met.

The Petroleum Technical Committee evaluates the submitted bids based on technical and financial information requested from bidders as described below. The Petroleum Technical Committee evaluates the bids and recommends the highest scoring bidder to the Petroleum Committee (PC) for an offer. The Minister, within five days then notifies the successful and unsuccessful bidders of the outcome of the evaluation process.

## Licence offer and licence grant

The highest scoring bidder is invited to apply for the block(s). When the application is received, it is forwarded to the Petroleum Technical Committee for an evaluation and thereafter a recommendation is made to the Petroleum Committee for the award of a petroleum exploration licence or the rejection of the application. The Petroleum Committee finally grants the licence based on the recommendation.

Thereafter, the letter of award of a petroleum exploration licence is written by the Ministry to the successful applicant and signed by the Minister indicating the final decision made by the Petroleum Committee at its sitting to consider the recommendation of grant. This applies to both cases of the open bidding process as well as the award of the reserved blocks.

#### 4.3.2.2 Government Reserved Petroleum Blocks

The Government of Zambia may participate in petroleum exploration by acquiring reserved block. Specifically, the Minister of Mines and Minerals Development may reserve blocks to be exploited by the Government in accordance with section 8 (2), Part II of the Petroleum (Exploration and Production) Act, 2008.

Currently, ZCCM-IH is a government investment vehicle in the upstream petroleum sector over the Government petroleum blocks. ZCCM-IH partners with investors for the purpose of spearheading petroleum exploration and development in Government blocks.

The procedure for awarding Government reserved blocks also requires that ZCCM-IH applies for the reserved blocks without being subject to competitive bidding. When the application is received by the Minister of Mines and |Mineral development, it is referred to the Petroleum Committee for the award or non-award of the petroleum exploration licence. The application submitted by the applicant (ZCCM-IH) will be scrutinised on the basis of financial and technical ability to carry out the proposed programme of exploration. The technical and financial criteria are presented in the section below.

The petroleum committee finally grants licence based on the recommendation. The petroleum exploration licence is valid for four (4) years and is renewable twice for three-year term.

There is always need for the two companies, ZCCM-IH and its identified partner to form a Joint Venture (JV) or Special Purpose Vehicle (SPV). At the time the shareholding structure is agreed upon by partnering companies, ZCCM-IH is then required to make an application to the Minister of Mines and Mineral development for consent to assign/transfer the petroleum exploration licence to the partner or the SPV in accordance with Section 51, Part VIII of the Petroleum (Exploration and Production) Act, 2008.

The identified partner is approved by the Petroleum Committee (as per recommendation of the Petroleum Technical Committee) at two stages: application for the award of the licence and at the application for transfer of interest of licence.

## 4.3.2.3 Petroleum right transfer

Application for transfer of petroleum exploration licences are made in accordance with Section 51, Part VIII of the Petroleum (Exploration and Production) Act, 2008. With the approval of the Minister of Mines and Mineral Development, any holder of a petroleum licence can at any time transfer the licence.

# 4.3.2.4 The technical and financial criteria used to grant and transfer petroleum licences.

According to Section 12(2) of the Petroleum (Exploration and Production) Act, 2008, the Technical Committee shall award the licence after the applicant has satisfied all the requirements presented in the table below.

Table 34: Summary of the technical and financial criteria used for awarding and transferring petroleum licences.

Application for petroleum	Award and Transfer
licence	Technical criteria
	<ul> <li>the technical competence and experience to carry on effective exploration operations;</li> <li>that the proposed programme of exploration operations is adequate and makes proper provision for environmental protection;</li> <li>that the proposed exploration area is not the same as, nor does it overlap an existing exploration area; and</li> <li>if the applicant is a holder of another petroleum exploration licence, the applicant has not contravened any condition of the licence or any provision of the Act.</li> <li>Do these criteria have the same weight? YES</li> <li>Do all these criteria apply to obtain a licence? YES</li> <li>Financial criteria</li> <li>the applicant has, or has secured access to, adequate financial resources.</li> <li>Do these criteria have the same weight? YES</li> <li>Do all these criteria apply to obtain a licence? YES</li> </ul>
Laws where the financial and technical criteria for the award and transfer of petroleum licences are defined.	Section 12 (2) of the Petroleum (Exploration and Production) Act, 2008
Please summarise the licences that have been granted in the current year under this regime (first-come, first-served basis)	Refer to table 29
Could you confirm that these licences have been granted or transferred according to the technical and financial criteria described above?	Yes, Confirmation obtained from the Ministry of Mines and Mineral development. Refer to Annex 8 to this report.
Were there any significant deviations from applicable legal and regulatory framework governing the granting and transfer of licences?	N/A

The standard evaluation criteria for bids for Petroleum Exploration Licence are detailed in Annex 8

The information required from bidders subject to evaluation are detailed below as follows:

- full information regarding the bidder's financial status, technical competence and experience;
- a description of the area constituted by the blocks in respect of which the bid is being made;
- the proposed programme and the estimated cost of exploration operations including:

- Desktop study;
- Aerial/ground survey;
- Exploratory drilling;
- Evaluation and appraisal; and
- Feasibility study.
- the bidder's proposals with respect to the employment and training of citizens of Zambia;
- the bidder's proposals for the promotion of local business development;
- an environmental commitment plan including:
- Identification of anticipated impacts
- · Proposed mitigation measures; and
- Timeline for submission of the Strategic Environmental Assessment report to the ZEMA (Within twelve months from date of grant of license).
- a tax clearance certificate issued under the Income Tax Act.

The Technical Committee shall, after considering an application, recommends to the Petroleum Committee:

- the grant of a petroleum exploration licence where the application meets the requirements above; or
- the refusal to grant a petroleum exploration licence where the application does not meet the requirements.

Three licencing rounds have so far been held in 2011, 2013 and 2016. Accordingly, seventeen licences were issued in 2011, nine in 2013 and two in 2016. No bidding round was held in 2021.

## 4.3.2.4 Assessment of deviations from the applicable legal and regulatory framework governing petroleum licence transfers and awards.

According to the letter issued by the Geological Survey Department 19 January 2023, the Petroleum Committee did not grant any petroleum exploration licence in the year 2021.

The letter confirms that there were no licence transfers made in 2021. Further, the letter confirms that there were no deviations from the applicable legal and regulatory framework governing the grant/transfer of petroleum exploration licences for the period under review. The letter is attached in Annex 9 to this report.

## 4.4 Register of licence

According to Section 79 of the Mines and Minerals development Act, 2015, the Director of Mining Cadastre shall maintain a mining cadastre register, showing:

All mining rights and mineral processing licences granted;

The geographical coordinates of the area of land over which mining rights and mineral processing licences have been granted, the areas that are vacant and can be applied for and the areas that, for environmental and other reasons, are closed to exploration, mining, or mineral processing;

The date of issue and duration of mining rights and mineral processing licences and the corresponding title, and copies of all decisions rendered in connection with all the rights and mineral processing licences; and

The minerals for which the mining and mineral processing licences are granted.

According to the Mining Cadastre data, there were 4303 active mining rights in 2021 compared to 3,570 in 2020. The types of rights are set out in the table below:

Table 33: Active licences 2021

Туре	Description	2021	2020	
AMR	Artisanal Mining Right	604	387	
LEL	Large Scale Exploration Licence	1,319	1,206	
LML	Large Scale Mining Licence	108	111	
SEL	Small Scale Exploration Licence	1,780	42	
MPL	Mineral Processing Licence	71	1,425	
SML	Small Scale Mining Licence	421	399	
Total		4,303	3,570	

These licences are detailed in Annex 3 of this report.

Section 49 of the Petroleum (Exploration and Production) Act, 2008 stipulates that the Minister shall cause to be kept a register, in which shall be recorded:

- The details of the holders of petroleum exploration licence and petroleum development and production licence granted;
- The date of issue and duration of the licences
- Every programme of exploration and development operations and every amendment thereto;
- Every renewal of a licence and the conditions of renewal;
- Every employment and training plan

The table below shows the various companies granted petroleum exploration licences in Zambia:

Table 36: List of Petroleum companies 2021

Companies	Block numbers	License number	Grant/ Renewal date	Awarded by	Expiry date	Status
Geo Petroleum Limited	31	PEL 028	09/05/2020	Competitive bid	08/05/24	Active
Sargas Oil Limited	54	PEL 029	22/06/2020	Competitive bid	21/06/2023	Active
Mafula Energy Ltd	32	PEL 008	14/01/2019	Competitive bid	13/01/2022	Active
Barotse Petroleum Company Ltd	20 & 21	PEL 001 & PEL 002	11/01/2011	Competitive bid	09/12/2018	Under Litigation
Tiseeza Zambia Limited	18	PEL 035	30/12/2019	Competitive bid	29/12/2023	Active
ZCCM IH Oranto Oil Block	17 & 27	PEL 032 & PEL 033	27/07/2018	Competitive bid	26/07/2022	Active
ZCCM IH Instinct Energy Limited	39 & 44	PEL 030 & PEL 031	04/06/2018	Competitive bid	13/06/2022	Active
ZCCM-IH	52	PEL 034	14/01/2019	Competitive bid	13/01/2023	Active
ZCCM-IH	1	PEL 012	23/06/2011	Competitive bid	06/12/2019	Pending Renewal

The register of mining and oil & gas licences are publicly available on <a href="http://portals.flexicadastre.com.zambia">http://portals.flexicadastre.com.zambia</a>The portal allows to search by licence code or by holder name and view for each title:

- The identity of the licence holder
- The date of application
- The date of award
- The expiry date
- The commodity produced
- The coordinates of the licence area; and
- The area of the licence

## 4.4.1 Disclosure of contracts and licences

## 4.4.1.1 Government policy and legal framework

The Zambian Ministry of Mines and Mineral Development and Trimble Land Administration have developed an online Mining Cadastre Portal to improve transparency and promote investment in the Zambia mining sector (<a href="http://portals.flexicadastre.com/zambia/">http://portals.flexicadastre.com/zambia/</a>). Information on this map is typically updated each business day. It allows users to see the licensed areas, all assigned mining titles, beneficiaries, the type of product, the date of the license application, the date of attribution and the validity of the license.

The Zambian Petroleum sector is structured as a licence system rather than as a contract regime and production sharing system. The rights and obligations of licensees are governed principally by the terms and conditions of the licence, and the legislation listed above. All companies are using conditions attached to exploration licenses since the Petroleum legislation 2010 is drafted. The petroleum licenses are listed in the online cadastre.

## 4.5 Beneficial ownership

## 4.5.1 Legal framework

#### Beneficial Ownership

The Companies Act No. 10 of 2017 requires companies to maintain, update and share a beneficial ownership register of all shares of a company (both domestic and foreign) and their associated voting rights, and to provide a statement with information on each beneficial owner during the application for incorporation. The regulations provide for unrestricted access to the beneficial ownership register by law enforcement officers and allows requests for access by persons "showing sufficient interest to the Registrar."

The Companies Amendment Act of 2020 broadened the definition of beneficial owner [to bring it in line with the Financial Action Task Force (FATF) standard]. Beneficial Ownership is defined under section 3 of Companies Act No. 10 of 2017 as read together with the Companies Amendment Act No. 4 of 2020 which means a natural p[person who (a) directly or indirectly, through any contract, arrangement, understanding, relationship or any other means ultimately owns, controls, exercises substantial interest in, or receives substantial economic benefit from corporate; (b) exercises ultimate and effective controls over a legal person or legal arrangement; or (c) effectively controls a legal person or legal arrangement on whose behalf a transaction is conducted; and the terms "beneficial own", beneficial ownership" and cognate expressions shall be construed accordingly.

For clarity, the Companies (Amendment) Act No 4 of 2020 further defines "substantial economic benefit realised by a natural person from a body corporate legally or equitably, of at least five percent of (a) distribution of dividends; or (b) proceeds of a transaction. The word "Substantial interest" in the said Act means at least five percent ownership of shares of a body corporate by a natural person, legally or equitably.

On the other hand, and under the same definition, "Control" means the control of a company by a person who (a) beneficially owns more than 25% of the issued share capital of a company; (b) is entitled to vote a majority of the votes that may be cast at a general

meeting of the company, or has the ability to control the voting of a majority of those votes, either directly or through a controlled entity of that person (c) is able to appoint or to veto the appointment of a majority of the directors of the company; (d) is a holding company and the company is a subsidiary of that company as provided for in this Act; I In case of a company that is a trust, has the ability to control the majority of the votes of the trustees, to appoint the majority of the trustees or to appoint or change the majority of the beneficiaries of the trust; or(f) has the ability to materially influence the management policy or affairs of the company in a manner comparable to a person who, in ordinary commercial practice, can exercise an element of control referred to un paragraph (a) I(e).

The ZEC adopted the BO definition as provided in the Companies Act 2017 for EITI reporting purposes.

#### Politically Exposed Person (PEP)

The Companies Act No.10 of 2017 must be read together with implementing regulations namely Statutory Instrument No.14 ad 21 of 2019. The two statutory instruments require applicants to indicate whether a beneficial owner is Politically Exposed or not at the point of incorporating a company or when they are making changes to shareholders in the company.

In Zambia, a PEP is defined in the Financial Intelligence Centre Act No 46 of 2010 (as amended by Act No.4 of 2016). According to this Act, a Politically Exposed Person is:

- a) An individual who holds or has held public office, and includes;
  - a Head of State or Government
  - a Minister
  - a Deputy Minister
  - a Politician
  - a political party official
  - a judicial official or other senior official of a quasi-judicial body
  - a military officer
  - a member of an administrative management or supervisory body or state-owned enterprise
- b) an individual who is, or who has been, entrusted with a public function by a State, public body or local or international organisations;
- c) an immediate family member of a person referred to in paragraph (a)
- d) a close associate of a person referred to in paragraph (a)

The revised guidance note issued by the Financial Intelligence Centre in December 2017, provides the reporting entities with an overview of individuals that are considered PEPs in Zambia and the Anti-Money-Laundering and Combating the Financing of Terrorism measures that apply to them.

Furthermore, for EITI reporting purposes, ZEC agreed to adopt the following definitions of PEPS:

- Foreign PEPS are individuals who are or have been entrusted with prominent public functions by a foreign country, for example Head of State-owned or of a government senior politician, senior government, judicial or military offices, senior executives of State-owned enterprises, important political party officials.
- Domestic PEPs are individuals who are or have been entrusted domestically with prominent public function, for example, Head of State or of government, senior politicians, senior government, judicial or military official, senior executives of Stateowned enterprises, important political party officials.

Persons who are or have been entrusted with a prominent function by an international organisation refers to members of senior management i.e., directors, deputy directors and, members of the board or equivalent functions.

## 4.5.2 Beneficial ownership data

## 4.5.2.1 Register of Beneficial Owners

According to Section 12 of the Companies Act 2017, an application for incorporation of a company shall be accompanied by a statement of beneficial ownership which shall state, in respect of each beneficial owner:

- The full names
- The date of birth
- The nationality (nationalities)
- The country of residence
- The residential address; and
- Any other particulars as may be prescribed

Furthermore, section 21 (2) of the Companies Act, 2017 stipulates that PACRA shall establish and maintain a Register of beneficial owners in manual or electronic form. The Register includes the above information about the Beneficial Owners and information about the legal owners. A company shall, where a change occurs with respect to the particulars of shareholding or beneficial ownership stated in a register, notify PACRA, within fourteen days of such change. BO Register is accessible to the public upon request, physically and electronically through PACRA website and after the payment of a fee. https://www.pacra.org.zm/forms

## 4.5.2.2 Coverage of the BO Register

According to Requirement 2.5 of the 2019 EITI Standard, it is required that implementing countries request, and companies publicly disclose, beneficial ownership information. This applies to corporate entities that apply for or hold a participating interest in an exploration or production of oil, gas or mining licence contract.

It is worth noting that according to Section 13 of the Mines and Minerals Development Act 2015, the exploration licences and mining licences should be granted only to companies incorporated under the Companies Act 2017. Therefore, all the companies applying for mining licences must be incorporated in Zambia and disclose beneficial ownership according to the Companies Act 2017.

However, there is no such prohibition in the Petroleum (Exploration and Production) Act of 2008 and the Petroleum Exploration Licences can be granted to individuals or companies without established offices in Zambia. Therefore, it is not possible to collect beneficial ownership information about applicants for the petroleum licences through the actual legislation of the Companies Act.

Section 299 of the Companies Act 2017 stipulates that a body corporate formed outside Zambia may register as a foreign company by lodging with the Registra an application for registration accompanied by information about the beneficial ownership of the shareholding in the country of incorporation.

## 4.5.2.3 Beneficial Ownership landscape internationally and in Zambia

On 22 November 2022 the Court of Justice of the European Union (CJEU) invalidated a provision of <sup>the 5th</sup> EU Anti-Money Laundering Directive that guaranteed public access to information on companies' real owners. The case was sent to the CJEU from a Luxembourg court after challenges to the Luxembourg Business Registers, which disputed the compatibility of this provision with the right to privacy.

However, the court did recognise that civil society and the media have a legitimate interest in accessing such information, given their role in the fight against money laundering. With this development, there are now calls to have the European Parliament and Council to codify this by guaranteeing access in the cur<sup>re</sup>nt 6th EU Anti-Money Laundering Directive. The new directive should include precise provisions that reconcile public access with privacy and security concerns.

(source: <a href="https://www.transparency.org/en/press/eu-court-of-justice-delivers-blow-to-beneficial-ownership-transparency">https://www.transparency.org/en/press/eu-court-of-justice-delivers-blow-to-beneficial-ownership-transparency</a>)

The diagnostic report on governance and corruption ,July 2022, issued by the IMF noted that Zambia has a sound anti-corruption framework in place, but the implementation should be strengthened to address the weaknesses in the asset and financial disclosure and corruption reporting. The report also recommended operationalising PACRA's beneficial ownership register, including ensuring the availability of accurate, complete and up to date beneficial ownership information and imposing effective sanctions on entities for non-compliance.

.

On 15 November 2021 The government of Zambia represented by the Ministry of Mines and Minerals Development signed a Memorandum of Understanding with the Open Extractives Programme with the aim of establishing a framework for cooperation between the parties (MMMD, PACRA, ZEITI and Open Ownership). The objectives of the framework were the following:

- enable the Zambian government and industry to disclose high quality and open Beneficial Ownership information.
- create a community for implementers of BO through regional and global peer exchange to promote best practice internationally.
- build data-usage capacity of government and other local stakeholders, including industry, media and academia
- Communicate best practices and learnings from the programme nationally, regionally, and globally.

In line with the MoU, on 10 December, 2021, Zambia officially launched its participation in the Open Extractives programme, the programme that combines political and technical engagement with participating countries to implement reforms on beneficial ownership disclosure in the extractive sector. The event affirmed the country's commitment to beneficial ownership transparency. Government ministries, civil society and company representatives emphasised the contribution of the programme in enhancing beneficial ownership reforms and strengthening natural resource governance

Open Ownership in collaboration with EITI arranged a workshop in January 2023 in Lusaka where Beneficial Ownership was discussed. The following were recommendations that came out from the workshop to support the strengthening of Beneficial Ownership transparency in Zambia in line with the Open Ownership Principles, Recommendations 24 and 25 of the FATF

#### Standard, and the EITI Requirement 2.5 on Beneficial Ownership:

#### Recommendation on beneficial ownership related to PACRA:

- I. The Companies Regulations should be amended to make provision for capturing beneficial ownership (BO) information such as extending the criteria by which one can conduct a search on the public registry including name of beneficial owner, identity number of beneficial owner (national identity number or passport number) and taxpayer identification number of beneficial owner.
- II. In order to have beneficial ownership (BO) information searchable by non- Patents and Companies Registration Agency (PACRA) account holders, remove the requirement to register an account with Patents and Companies Registration Agency (PACRA).
- III. Amend the Companies Act to include a non-exhaustive list of means/ways in which beneficial ownership (BO) can be held as the case, for example, in Slovakia's Act on the Register of Public Sector Partners and on Amendments to Certain Laws (Act No. 315/2015).
- IV. Amend the definition of substantial economic benefit as far as it relates to transactions by defining the term "transaction". The definition must clarify the parameters to consider when considering economic benefits
- V. Include the nature of beneficial ownership (BO) on the Patents and Companies Registration Agency (PACRA) printout.
- VI. Amend the definition of "control" in the Companies Act to make it consistent with the threshold of 5% set out in the definition of "substantial economic benefit" and "substantial interest".
- VII. Interlink PACRA system with public registries and other data platforms hosted by government agencies to enhance verification processes.
- VIII. The PACRA system should not allow filing of annual returns where a company's (beneficial ownership) BO information is not up-to-date.
- IX. All (private or public) companies are required to disclose (beneficial ownership) BO information. However, PACRA's forms and regulations do not consider the peculiarities of listed companies and State Owned Entities (SOEs). To address this gap, PACRA should create specific requirements in regs and forms for listed companies and SOEs.
- X. Revise the Companies Act and Companies Regulations to reserve criminal sanctions for serious beneficial ownership violations such as knowingly making false BO declarations, concealing the true beneficial owners of the company, etc. In this regard, section 359 of the Companies Act should be amended to include "beneficial ownership".
- XI. Revise the Companies Regulations to provide for penalisation of compliance violations through the imposition of administrative fines and other non-financial sanctions, including restrictions on voting rights, board appointments, processing of annual returns and deactivation of a company where non-compliance has persisted for a specified period.
- XII. Revise the BO Declaration Forms to allow data on the first layer of the ownership chain of a company to be collected for ease and consistency in data collection. The data should be collected in a structured format for interoperability.
- XIII. Amend the Companies Act to include a broad legal basis for the publication of BO information, such as transparency and accountability in order to meet requirements of the Data Protection Act No. 3 of 2021 and to mitigate against challenges for submission of BO information.
- XIV. Amend the Companies Regulations to clearly define and justify the grounds upon which publication of BO information may be exempted.

- XV. Amend the Companies Act to implement measures to ensure the adequacy and accuracy of BO information, including an express provision that information declared to the Registrar shall be legally binding.
- XVI. Adopt verification measures such as requiring BO disclosures to be notarised before submission.
- XVII. Strengthen verification by having recourse to the Integrated National Registration Information System (INRIS) hosted by the Ministry of Home Affairs.
- XVIII. Amend section 270(3) of the Act to make it clear that all companies must confirm, update or provide BO information when filing annual returns.
- XIX. The annual returns indicating change in BO information should also include the nature of the BO and the dates on which BO commenced or ended. This should be accompanied by the Notice of Change of BO form.
- XX. Amend section 272 of the Companies Act to provide that companies should expressly declare that BO information is the same and has not changed when filing a no change annual return. The section should also clearly state that a declaration of BO should be made where there has been a change.
- XXI. Amend the Registration of Business Names Act by including an obligation for disclosure of BO information of businesses by incorporating requirements of the Companies Act.
- XXII. Amend BN Form BIII (Application for Registration of Business Name) to include requirement for disclosure of BO.

## Recommendation to Beneficial ownership related to the Ministry of Mines and Minerals Development

- Amend the Mines Act to include an obligation for mining and exploration licence holders to declare BO information to PACRA. It should also include a requirement for licence holders to provide evidence of compliance with BO declaration from PACRA.
- II. Amend the Mines Act to define BO by cross-referencing to the Companies Act.
- III. Amend the Mines Act to require BO declaration at licence application stage, renewal stage, transfer stage and at any point where BO changes.
- IV. Amend the Mines Act to reduce the threshold for what amounts to "control" from 50% of the equity to align with the threshold of control in the Companies Act.
- V. Amend the Mines Regulations to include provision for submission of BO in the Forms for which Mining Cadastre can verify against the BO register maintained by PACRA.
- VI. The Mining Cadastre system should be linked to the PACRA system in a way that allows Mining Cadastre staff to extract BO information and verify against what has been provided by licence holders and applicants.
- VII. The Ministry of Mines can strengthen verification by having recourse to the Integrated National Registration Information System (INRIS) hosted by the Ministry of Home Affairs as a reference point.

## 4.5.2.4 Disclosure of legal ownership

According to section 21 (2) of the Companies Act 2017, the following information relating to a legal person is collected by PACRA for all the companies incorporated in Zambia, including the extractive companies, and included in the Register of Beneficial Owners:

- The body corporate name
- Head office address
- Identities of directors, shareholders, and beneficial owners
- Proof of incorporation or evidence of legal status and legal form
- Provisions governing the authority to bind the legal person

 Such information as is necessary to understand the ownership and control of the legal person

## 4.6 State Participation

## 4.6.1 Legal framework

The state participation in the mining sector is governed by the provisions of the Mines and Minerals Development Act of 2015. Section 3 of the Act stipulates that all rights of ownership in, searching for mining and disposing of, minerals wheresoever located in the Republic of Zambia vest in the President on behalf of the Republic.

The Mines and Minerals Development Act 2015 offers possibility to the Government to acquire mining rights for Government investment over identified areas as prescribed by the Section 17 of the Act. The identified area referred to shall be reserved for Government investment and shall not be subject to an application for the acquisition of a mining right by any person. The identified areas will not be subject to an application for a mining right by any person and furthermore the mining rights subject to identified areas shall be granted to a government investment company in accordance with the provisions of the Mines Act.

#### 4.6.2 ZCCM-IH

The ownership of mines has undergone a sequence of radical changes. Initially a private industry under the colonial administration, the mining industry was nationalised in the early 1970s, with the creation of the state-owned Zambia Consolidated Copper Mines (ZCCM). A combination of low prices and lack of capital to invest resulted in production of copper falling, and ZCCM's operations became increasingly unprofitable, and the industry was reprivatized in the late 1990s.

Although the mines are now operated by private companies, the Government retains minority interests in most of the large copper projects through its holding company Zambia Consolidated Copper Mines Investments Holdings Plc (ZCCM-IH).

GRZ is the majority shareholder of ZCCM-IH and therefore the Company has strong links with the government. ZCCM-IH is quoted on the Lusaka, London, and Euronext Stock Exchanges.

ZCCM-IH's annual audited financial reports are publicly available and include information on reserves, the names of operating companies, royalties, and dividends. ZCCM-IH also publishes information on its board of directors and decision-making rules.<sup>4</sup>

The Company has close links with two Government ministries namely, the Ministry of Mines and Mineral Development and the Ministry of Finance. Both ministries have representation on the Board of ZCCM-IH. The Company also maintains a close relationship with Government through representatives of some autonomous Entities on the Board of ZCCM-IH namely the Zambia Revenue Authority and the Bank of Zambia (Central Bank).

-

<sup>4</sup> www.zccm-ih.com.zm/

At the time of publication of this report, the ZCCM-IH 2021annual report had not been published.

The Company had the following interests in the following companies as at 31 December 2020:

Table 37: ZCCM-IH Shareholding

No.	Investee	% of shareholding
1	Mopani Copper Mine PLC	100%
2	Ndola Lime Company Limited	100%
3	Kariba Minerals Limited	100%
4	Misenge Environmental and Technical Services Limited	100%
5	Mushe Milling Limited	100%
6	Kabundi Resources Limited	100%
7	Limestone Resources Limited	100%
8	Investrust Bank PLC	71.4%
9	Zambia Gold Company Limited	51%
10	Rembrandt Properties	49%
11	Central African Cement Limited	49%
12	Maamba Collieries Limited	35%
13	Konkola Copper Mines PLC	20.6%
14	Kansanshi Mining PLC	20%
15	Copperbelt Energy Corporation PLC	24.1%
16	CNMC Luanshya Copper Mines PLC	20%
17	Lubambe Copper Mines PLC	20%
18	NFC Africa Mining Plc	15%
19	Chibuluma Mines PLC	15%
20	Chambishi Metals PLC	15%
21	Copper Tree Mineral Limited	15.8%
22	Oranto Oil Block	10%
23	Nkana Alloy Smelting Company	10%

## 4.6.2.1 ZCCM-IH Acquisition of 90% Shareholding in Mopani

On 18th January, 2021, all the shares held by Carlisa Investments, that is 90 per cent shares in Mopani were transferred to ZCCM-IH Plc. The salient features of the transaction under phase one are as follows:

- a. Carlisa Investments sold all its shares to ZCCM-IH Plc at US\$1. This meant that ZCCM-IH now holds 100 per cent shares in Mopani Copper Mines Plc;
- b. there was no money exchanging hands from the transaction which was necessitated by Glencore desiring to put the mine on care and maintenance. Government, through its agents, negotiated the entire process to achieve stability at the mine and ensure the mine continues to operate.
- c. the US\$4.8 billion loan owed to Glencore through various entities such as Glencore (Bermuda), Glencore International and Carlisa Investments by Mopani Copper Mines Plc was negotiated downwards to US\$1.5 billion;
- d. the US\$1.5 billion will be repaid through an off-take agreement granted to Glencore International using 10 per cent of the production over a period of ten to seventeen years depending on the price of copper and the level of production at an interest rate of 3 per cent per annum plus three months libor. The 10 per cent

- offtake agreement already existed from the agreements previously signed by the MCM Plc and Glencore. Therefore, at the time of transfer, the agreement was merely renewed;
- e. there were no separation packages for workers in Phase I as this phase was meant to maintain the status quo on the operation of the mine, sustain production, support the business community and safeguard the jobs of our miners.
- f. prior to the transaction, Glencore had an off-take agreement with the MCM Plc which ran from 2009. A fresh off-take agreement had since been signed on 11 January 2021 in line with the terms of the transaction.

## 4.6.2.2 ZCCM-IH Security and guarantee of US\$100 million KCM Trafigura Transaction

In October 2021, ZCCM-IH announced the pledge of US\$200 million worth of ZCCM-IH's shareholding in Kansanshi Mining PLC and execution of a corporate guarantee in favor of Trafigura as security for a US\$100 million prepayment transaction to KCM by Trafigura. The prepayment carries an interest rate of Libor plus 7% and is repayable by KCM through copper deliveries to Trafigura monthly for a period of 18 months with a 6- month moratorium.

In June 2022, Trafigura signed a Deed of Release in which the parties agreed to discharge the ZCCM-IH pledged of US\$200 million worth of its shareholding in Kansanshi Mining PLC under this transaction. Therefore, only the ZCCM-IH corporate guarantee remains as the security under this facility.

## 4.6.2.3 ZCCM\_IH Agreement with Kansanshi Mining PLC

On 1 December 2022 ZCCM-IH entered in an agreement with Kansanshi Mining Plc to convert its dividend rights into a life of mine royalty, while retaining its 20% shareholding and 20% voting rights in Kansanshi Mining Plc.

The granting of the life of mine royalty to ZCCM-IH is pursuant to a Royalty Agreement to be executed on the transaction closing date, which is expected to be in early 2023.

The Royalty Agreement, which will document the terms of the Royalty and the rights granted, will include the following:

- · ZCCM-IH will be entitled to a 3.1% royalty calculated on the gross value of all sales of recoverable metal products extracted by Kansanshi Mining Plc.
- $\cdot$  ZCCM-IH's rights under the Royalty will be transferable, in whole or in part.
- · Royalty payments will be calculated using the calendar monthly average price quoted for the relevant metal product on the London Metal Exchange or London Bullion Markets Association as applicable.
- There will be no deductions for processing, transport, insurance or other costs.
- The Royalty is binding on KMP's successors and assignees (and to the benefit of ZCCM-IH and its successors and assignees) and is intended to attach to KMP's Mining Licence and the Royalty Area to the extent permitted by law.

• Payments under the Royalty Agreement are to be calculated from the agreed effective date of 30 June 2022, with amounts becoming payable on execution of the agreement and due quarterly for the life of the mine.

On 3 April 2023 ZCCM Investments Holdings Plc (ZCCM-IH) shareholders approved the Kansanshi royalty conversion where the Company will now receive 3.1% of Kansanshi Mining Plc's (Kansanshi) total revenue. The royalty revenue will be paid on a quarterly basis over the entire life of the mine of Kansanshi that currently extends to the year 2045.

The approval was given at the Shareholder's Extraordinary General Meeting (EGM) held in Kitwe on 31 March 2023.

At the EGM, it was indicated that the royalty income stream replaced the former model of dividend pay-outs which was unpredictable. Dividends were made at the discretion of the Board and were dependent on company profitability. Instead, a royalty is predictable and guaranteed as it will be charged at 3.1% of the company's total revenue (from sales of Copper, Gold, and all other metal products) as per the Royalty Agreement. This therefore will guarantee a steady income stream for ZCCM-IH, as long as there is production at Kansanshi.

ZCCM-IH will continue to hold 20% of the shares in Kansanshi Mining Plc, retain 2 out of 10 board seats, and thus continue to participate in the governance of Kansanshi and having full visibility of Kansanshi operations.

## 4.6.2.4 Inter-governmental Agreements

## United States of America Memorandum of Understanding with the Democratic Republic of Congo and Zambia

The US department of state released a signed Memorandum of Understanding with the Democratic Republic of Congo and Zambia on electric vehicle battery value chains. The document was signed on December 13, 2022, during the Africa Leaders Summit and states DRC and Zambia's involvement in the production of Electric Vehicle batteries.

The MOU is stated to be entrusting the 2 African countries to work on a value chain that covers mining all the way to assembly.

These projects will be operational within Africa and there is mention of enabling the private sector to also be invited to participate in each step of this venture.

#### Democratic Republic of Congo and Zambia Agreement on Cobalt Production

On 29th April 2022 Zambia and the Democratic Republic of Congo (DRC) signed a cooperation agreement to facilitate the development of value chain in electric battery and clean energy sector.

The Cooperation Agreement is expected to provide a framework for bilateral cooperation on the initiative to develop the battery value chain as well as strengthen collaboration between Zambia and DRC.

The agreement was aimed at strengthening the value chain for production of batteries for electric cars which will be key to economies of Zambia and the DRC.

## 4.6.3 Industrial Development Cooperation

The Industrial Development Corporation (IDC) of Zambia is an investment company wholly owned by the Zambian government, incorporated in early 2014 whose mandate objective is a catalytic role in deepening and supporting Zambia's industrialisation capacity to promote job creation and domestic wealth formation across key economic sectors. After the establishment if IDC, it was agreed that all SOEs incorporated under the Companies Act and the Banking and Financial Services Act from the ministry of Finance to the IDC. The corporation was going to hold shares on behalf of Government, supervise and manage all GRZ's shares in the SOEs.

In February 2014, IDC was incorporated as a company limited by shares under the Companies Act. It is 100% owned by the Minister of Finance pursuant to the Minister of Finance (Incorporation) Act Cap 349 of the Laws of Zambia, for the President on behalf of the Government of the Republic of Zambia (GRZ). IDC commenced operations in March 2014

Among the objectives of the IDC, through its Basic Metals and Mining Strategic Business Unit is to ensure a globally and domestically competitive downstream manufacturing in the metals value chains. The aim is to ultimately contribute towards the creation of a globally competitive and diversified local basic metal and mineral resource industry that produces a significant amount of the metals products and minerals for the local market and the rest of Africa.

This should ultimately lead to increased exports of value-added minerals. Accordingly, the Basic Metals and Mining SBU, offers financial assistance, to a range of entities in the basic metals and mining space.

IDC is funding development of basic metals manufacturing capacity, mining of minerals that supports the inputs to metals value chain and strategic minerals such as energy and food security minerals. IDC is also funding projects, that beneficiate and add value to locally mined minerals in support of downstream manufacturing.

IDC operates under the provisions of the Companies Act and it is neither a Government Agency nor a statutory body. Like any other company, IDC pays taxes to tax authorities, distributes dividends to its shareholders and has its own board of directors and a professional management team. Its sole shareholder is Zambia's Minister of Finance.

More information about the Governance of IDC can be consulted on its website: https://www.idc.co.zm

## 4.7 Production and Export

## 4.7.1 Production

## Base and precious metals

The production volume and value for the base metals are set out in the following table:

Table 38: Production of base and precious metal 2021

Commodity	Unit	Production Quantity	Unit Value US\$	Production value (US\$ Million)
Copper	Metric Tonnes (Mt)	803,746	9,253	7,437.06
Gold	Ounces	127,656	1,738	221.87

The breakdown by company of the production presented in the above table is as follows:

Commodity	Company	Unit	Production Qty	Production Value US\$ Million
	Konkola Copper Mines	Mt	58,947	545.44
	Mopani Copper Mines	Mt	45,312	419.27
	CNMC Luanshya Mine	Mt	57,784	534.68
	Kalumbila Mine	Mt	232,687	2,153.05
Copper	Chibuluma Mine	Mt	3,050	28.22
	Lumwana Mine	Mt	108,790	1,006.63
	NFC Africa Mining	Mt	62,346	576.89
	SINO Metals	Mt	15,267	141.27
	Lubambe Copper Mine	Mt	18,373	170.00
	Kansanshi Copper Mine	Mt	201,185	1,861.57
Gold	Kansanshi	Ounce	3,485	221.87

## **Industrial metals**

The production volume for the industrial metals are set out in the following table:

Commodity	Unit	Production quantity
Coal	Metric tonne (Mt)	667,307
Emerald	Kg	12,871
Manganese	Metric tonne (Mt)	132,240
Cement	Metric tonne (Mt)	2,796,896.35

Table 39: Breakdown by Company of the production of industrial metals in 2021

Commodity	Company	Unit	Production Quantity
Coal	Collum Coal Mining Instries	Tonnes	663,645
	Maamba Colleries		
Emerald	Grizzly Minning	Kg	5,935
	Kagem Minning	Kg	6,936
Manganese	Champion Minerals	Tonnes	132,240
	SAN HE (Z) Ltd		
	Dantong Industries		
Cobalt	Konkola Copper Mines	Tones	218
	Others	Tones	20
Cement	Chilanga		892,200
	Dangote		752,958
	Zambezi Portland		317,894
	Oriental		31,074
	Mphande Limestone		708,060
	Bandot		29,837

## 4.7.2 Export

Export data for 2021 has been collected from the BoZ Annual report and the 2021 Ministry of Finance Annual Report.

The table below summarises the exports made in the year 2021

Table 40: Exports of metals in 2021

Commodity	Year	Unit	Volume	Export Value (US\$ Million)
Copper	2021	Mt	901,634	8,345.3
	2020	Mt	930,969	5,867.7
Cobalt	2021	Mt	161.2	5
	2020	Mt	366.9	10.6
Gold	2021	Ounces	120,144	209.2
	2020	Ounces	123,157	220.5

The decrease in copper export volumes was as a result of the drop in copper output In contrast, gold and cobalt export earnings were relatively lower in 2021 due to reduced volumes and prices (gold). Cobalt volumes were affected by low activity as the major producer remained on care and maintenance.

#### 4.8 Revenue allocation

## 4.8.1 Distribution of extractive industry revenues

#### 4.8.1.1 Revenues recorded in the National Budget

The effective Public Financial Management and expenditure management are critical to transforming revenue from natural resources into broad-based sustainable economic and social development. The areas of spending that have broader external benefits for the country as a whole include, infrastructure and education.

However, as stated under Part III (21) of the public Finance Management Act No.1 of 2018 of the Republic of Zambia, "There shall be established a consolidated Fund into which all general revenues and other public funds accruing to the treasury shall be credited. The amounts payable to the Consolidated Funds under sub-section (1) shall be deposited int the Treasury Account which shall be maintained at the Bank of Zambia."

The contributions by the mining companies therefore lose their identities once they are deposited into the consolidated fund. Their use cannot therefore be tracked to public investment /expenditure or to expenditure unit/cost centres or projects.

Revenues allocated to specific funds.

**Environmental Protection Fund** 

The EPF has been set up with the appointment of the EPF committee members by the Minister of Mines. It aims to:

- a) Provide assurance to the director of Mines Safety Department that the developer shall execute environmental and social impact statements in accordance with the Mines and Minerals Regulations of 1997; and
- b) Provide protection to Government against risk of having the obligation to undertake the rehabilitation of mining areas where the mining licence holder fails to do so.

The contributions to the Fund are dependent on the environmental audits on the mining firms that are enforced by the Director of Mine Safety. The audits are conducted to ascertain the extent of the environmental liability caused by the mining activity of each mine.

The EPF is supervised by the MMMD through Statutory Instruments (ISs), in particular S.I No. 102 of 1998. EPF operates under the following fundamental guidelines:

- cash payments into the EPF made in hard currency;
- the developer's contribution to the EPF shall be made in hard currency (CAP.213, S.76 (2) (b) and SI No. 102 of 1998 (regulation 8 (2));
- the balance on deposits lodged under SI No.29 of 1997, Regulation 66 (1), (2) and (3) shall be secured with the Fund by the developer by way of lodgement of a Bond or Bank Guarantee to be determined by the Minister (Cap. 213, S.76 (1) (b);
- funds to be index-linked, no interest earned;
- the developer's contribution shall retain its time-value with respect to inflation as calculated relative to hard currency (SI 102 of 1998 Regulation (8) (3). At the expiry of a licence or permit, the developer shall be refunded the amount deposited to the extent that such amounts were not appropriated by government for payment of any progressive

rehabilitation costs (Cap. 213, S. 82 (3) (a) and (b)). The refund shall not accumulate interest; and

• only the Fund Committee can approve withdraws from the EPF.

Administrative costs of operating the Fund shall not exceed 1% of the total income of the Fund, except during the commissioning of the officer of the EPF Manager (S.I 29, 1997 Regulation (5)).

The following is the table showing the amounts and guarantees paid towards the EPF by the extractive companies as at the date of this report:

Table 41: EPF statement as at 28 February 2023

S/N	Mine	Category	Total Closure cost (US\$)	Cash Contribution (US\$)	Bank Guarantee (US\$)	Amount Contributed To Date (US\$)
1	Maamba Collieries Limited	1	2,614,272.70	130,713.64	2,483,559.07	212,216.07
2	Kansanshi Mining Plc	1	80,658,820.31	4,032,941.02	76,625,879.29	3,258,652.60
3	Kagem Mining Limited	1	1,104,226.84	55,211.34	1,049,015.50	55,211.34
4	Mopani Copper Mines Plc (Mufulira Mine)	2	49,189,604.81	4,918,960.48	44,270,644.33	2,715,575.88
5	Mopani Copper Mines Plc (Nkana Mine)	2	36,036,533.54	3,603,653.35	32,432,880.19	2,495,043.07
6	Gemfields Mining Limited	2	51,176.90	5,117.69	46,059.21	11,080.62
7	Luanshya Copper Mines Plc	2	28,655,113.20	2,865,511.32	22,924,090.56	1,672,827.22
8	Non Ferrous China Africa (NFCA) Mining Corporation Plc	2	6,582,041.42	658,204.14	5,923,837.28	704,828.97
9	KCM - Konkola Mine	2	34,723,727.08	3,472,372.71	31,251,354.37	1,100,155.95
10	KCM - Nampundwe Mine	2	4,593,945.97	459,394.60	4,134,551.37	156,060.80
11	KCM - Nchanga Mine	2	72,463,002.34	7,246,300.23	65,216,702.11	3,367,735.95

12	KCM - Nkana Smelter	1	17,179,814.50	858,990.73	16,320,823.78	840,729.41
13	Kalumbila Minerals Limited	1	67,267,471.09	3,363,373.53	63,904,097.53	3,705,412.78
14	NFCA South East Ore Body	2	5,154,847.74	515,484.77	4,639,362.97	184,828.00
15	Lubambe Copper Mine Plc	1	9,401,539.44	470,076.97	8,931,462.47	324,410.27
16	Chambishi Copper Smelter	1	14,665,467.22	733,273.36	13,932,193.86	733,273.36
17	Lumwana	3	35,057,385.09	7,011,477.02	28,045,908.07	3,181,684.51
18	Chilanga Zambia Plc - Chilanga Plant	1	15,717,995.58	785,899.78	14,932,095.80	717,288.89
19	Chilanga Zambia Plc - Ndola Plant	2	4,705,513.30	470,551.33	4,234,961.97	404,336.17

## ZCCM-IH / IDC

ZCCM-IH and IDC are part of the revenue collection framework through investments held by both SOEs in mining companies (detailed in section 4.6.1 of this report).

Both ZCCM-IH and IDC pay taxes to several Government Agencies in accordance with the prevalent laws and pays dividends to the government (as shoulder). In addition, both companies are entitled to dividends from the mining companies in which they hold shares. Under arrangements dating back to the privatization of the industry around 1996, ZCCM-IH also collects price participation fees.

## 4.8.2 Sub-national payments to local councils

These payments include fees paid by Extractive Companies to the Ministry of Local Government previously called the Ministry of Local Government and Housing (MOLGH). These payments reconcile in section 3.3 of this report.

#### 4.8.2.1 Subnational transfers

The Government's 2002 National Decentralization Policy (Officially launched in 2004) sets out greater responsibilities for local government in the delivery of public goods and services. However, in practice, the delivery of public goods and services in Zambia remains highly centralised. The budget does not show expenditure by urban or rural areas, but rather by line ministries, which means it is difficult to track where the money is actually spent.

During 2010, the Zambian Government introduced a formula-based grant system, with dual aim of making local government funding more predictable and transparent, and allowing government to better track the use of grants by councils.

In accordance with the Section 136 of the Mines and Minerals Development Act of 2008, the Minister of Finance shall in consultation with the Minister responsible for Mines, establish a Mineral Royalty sharing mechanism for distributing royalty revenues. This provision was repealed after the promulgation of the new Mines and Mineral Development Act of 2015. The new code does not provide provision for the sharing of Royalties. Therefore, subnational transfers are not applicable in Zambia.

## 4.8.3 Flow chart of extractive revenue collection

Once minerals are monetised, the revenues due to the State have to be collected through the revenue collection framework. Under the current regime, all the payments are made in cash.

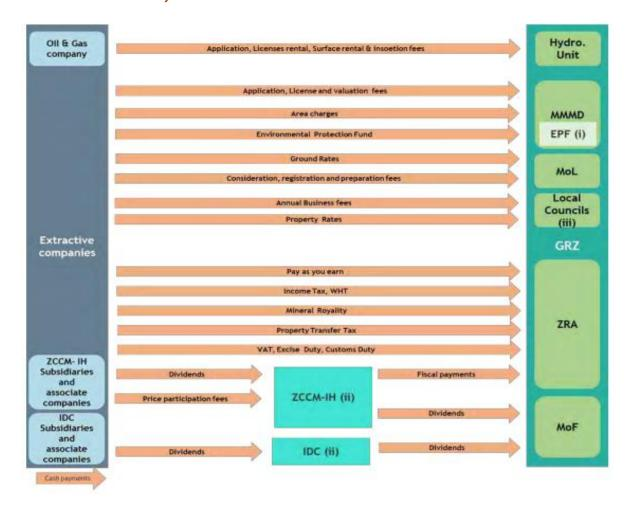
Payments are made by the companies to various Government Agencies. ZRA receives most the revenue from the mining companies. ZRA has two operating divisions which are Customs Services Division and Domestic Taxes Division with both collecting taxes from the mining sector.

Other taxes from the mining sector are made to local councils, where the mining companies are based, to the Ministry of Lands and to the Ministry of Mines and Mineral Development. The Ministry of Finance also collects revenues through the investments held in some mining companies by the Zambian Government.

Table 39 highlights the nature and manner of taxes collected by Government Agencies from the Extractive sector.

The extractive revenue collections framework can be represented diagrammatically as follows:

Table 39: Flow chart of Extractive Revenue Collection



## 4.8.4 Budget process

The Zambian budgetary process has five (5) stages which it undergoes. These stages are explained in summary in the table below:

Table 43: Budget process

No.	Stage	Description
1	Drafting	This is the first stage in the process. In the Medium-Term Expenditure Framework (MTEF) arrangement, the government is required to engage in consultations with various stakeholders.
2	Legislative	At the second stage, budgets are allocated taking into account the relevant provisions in the constitution. Budgetary allocations are enshrined in Section 117 (1) of the constitution of Zambia. At this stage, the final results still lie heavily with the legislature.
3	Execution	This is at the implementation stage. Parliament questions the effectiveness and efficiency with which funds are utilised. Members of Parliament look out for issues of overspending, service delivery and misapplication of resources to areas other than those authorised or planned for.
4	Auditing	The budgeting system in Zambia is audited by the office of the Auditor General which verifies whether funds have been spent on authorised items. It also checks for any under or overspending, misappropriation, theft and whether resources have been utilised efficiently or not. The reports of the OAG on the accounts of the country are public documents which are available on their website. The Auditor General follow the international Organisation of Supreme Audit Institutions standards (INTOSAI).  The Post budget period audits are the responsibility of the Public Accounts Committee (PAC). PAC has a specific mandate under the standing orders of parliament to provide recommendations to the Executive branch of government to enforce, it however, cannot initiate an investigation into any matter of public interest.
5	Publishing	According to Section 202 of the Republican constitution, the National Treasury prepares and tablets the state's consolidated Annual Financial Report. The report includes information on revenues and other funds received and spent by Government during the fiscal year.

## 4.8.5 Transportation Revenue

The transportation of minerals is subject to an administrative authorisation which does not subsequently give any right to a mining title. In practice, copper, the main ore produced in Zambia, is transported by the own means of mining companies. Therefore, transportation costs are included in the operating expenses. Apart from taxes on vehicles which are not significant in the context of Zambia, the fiscal regime does not provide for specific payment streams generated by the transportation of minerals. In view of this, there is no significant revenues from the transport of minerals according to requirement 4.4 of the EITI Standard (2019).

## 4.8.6 In-kind revenues

According to the provisions of the Mines and Mineral Development Act 2015 as well as general taxation laws, all tax and non-tax revenues from the mining sector are received in cash. Furthermore, all petroleum licences are still in the exploration phase and do not provide in-kind payments. Therefore, the in-kind revenues stated in the 2019 EITI Standard under requirement 4.2 are not applicable in the context of Zambia.

## 4.8.7 Infrastructure provisions and barter arrangements

In accordance with Requirement 6.3 of the 2019 EITI Standard, the reporting entities were requested to disclose infrastructure provisions and barter arrangements in mining and petroleum sectors in Zambia. There was no company that reported infrastructure provision or barter arrangement in the period under review.

## 4.9 Social and economic spending

## 4.9.1 - Social expenditures by extractive companies

These consist of all contributions made by extractive companies to promote local development and to finance social projects in line with the EITI requirements 6.1. The standard encourages MSG to apply a high standard of transparency to social payments and transfers, the parties involved in the transactions and the materiality of these payments and transfers to other benefit streams, including the recognition that these payments may be reported even though it is not possible to reconcile them.

The contributions can be made in cash or in-kind. This category includes inter alia: health, school, road, market gardening infrastructure, projects related to the promotion of agriculture and the grants provided to the population.

It is noteworthy that there are no legal or contractual provisions for mandatory social payments in Zambia. However, the voluntary social payments were included in the 2021 EITI scope through unilateral disclosure of mining companies.

These payments can be summarised as follows:

No.	Payment flow
1	Corporate Social Responsibility In-kind Payments
2	Corporate Social Responsibility Cash Payments

The table below shows the amounts reported by the Extractive Companies:

Table 44: Cash and in-kind payments

No	Company	In Cash (ZMW)	In-kind (ZMW)	Total (ZMW)
1	Kalumbila Minerals Ltd	-	-	-
2	KAGEM MINING LIMITED	-	-	-
3	LUMWANA MINING COMPANY LIMITED	-	422,862	422,862
4	CNMC LUANSHYA COPPER MINES	-	-	-
5	KONKOLA COPPER MINES PLC	-	10,456,143	10,456,143
6	FIRST QUANTUM MINING AND OPERATIONS LTD BM M S	-	13,260,967	13,260,967
7	MAAMBA COLLIERIES LIMITED	-	-	-
8	KANSANSHI MINING PLC	-	2,866,229	2,866,229
9	ZCCM INVESTMENTS HOLDINGS PLC	-	-	-
10	MOPANI COPPER MINES PLC	-	-	-
11	NFC AFRICA MINING PLC	-	-	-
12	LUBAMBE COPPER MINE LIMITED	-	-	-
13	CHAMBISHI COPPER SMELTER LIMITED	-	-	-
14	LAFARGE CEMENT ZAMBIA PLC	48,000	270,200	318,200
	Total	48,000.00	27,276,401	27,324,401

All these payments are voluntary social payments.

## 4.9.2 - Environmental expenditures by the extractive companies

The principal environmental health and safety laws applicable to the mining industry are:

- the Environmental Management Act No. 12 of 2011;
- the Forest Act No. 4 of 2015;
- the Occupational health and Safety Act No. 36 of 2010;
- the Mines and Minerals (Environmental) Regulations No. 29 of 1997;
- Petroleum (Exploration and Production) Act 2008;
- the Environmental Protection and Pollution Control (Environmental Impact Assessment) Regulations S.I No. 28 of 1997 (EIA Regulations);
- the Water Resources Management Act No. 21 of 2011; and
- Mines and Minerals Development Act No. 11 of 2015.

The principal regulatory bodies for administration of the environmental, health and safety protection framework are:

- Zambia Environmental Management Agency (ZEMA);
- the Ministry of Mines and Minerals Development (Mines Safety Department); and
- the Occupational Health and Safety Institute.

## 4.9.3 - Quasi fiscal expenditures

According to the Requirement 6.2 of the EITI Standard (2019). Quasi-fiscal expenditure includes arrangements whereby SOEs undertake public social expenditure such as payments for social services, public infrastructure, fuel subsidies and national debt servicing etc. outside of the national budgetary process.

The definition agreed by the ZEC covers all expenditure introduced by simple administrative decision and that are not recorded in budget reporting, and which are initiated by GRZ to achieve a variety of objectives, such as promoting certain activities, redistributing income or collecting revenue.

In the context of the Extractive Industries and after taking into account the IMF definition of Quasi-Fiscal Activities, the ZEC has identified the following types of quasi-fiscal expenditures:

- loan guarantees
- national debt servicing
- charging less than commercial prices
- provision of non-commercial services (e.g., social services/ public infrastructure)
- pricing for budget revenue purpose
- paying above commercial prices to suppliers
- fuel subsides.

The State-owned enterprises and Government Agencies have been requested to disclose any quasi-fiscal expenditure made in 2021. ZCCM-IH has confirmed that there were no quasi-fiscal expenditures during the year 2021. Details on the financial relationship of ZCCM-IH with the Government Agencies are presented in Section 4.6.3 of this report. Therefore, quasi-fiscal expenditures as defined in Requirement 6.2 of the EITI 2019 Standard is not applicable for the period covered by this report.

## 4.9.4 - The contribution of the extractive sector to the economy

Table 45: Contribution to Gross Domestic Product (GDP)

Item	2021	2020	Variance
GDP	10%	11%	(1%)
Exports	77%	79%	(2%)
Revenues	39%	31%	8%
Employment	2%	2%	0%

#### 4.9.4.1 Contribution to Government revenues

The total reported government revenue amounted to ZMW 98 billion. The total collected from the Extractive Industry was ZMW 38.9 billion equivalent to 39% of national revenue.

Annex 11 provides the details.

#### 4.9.4.3 Exports

The Extractive sector accounts on average for about 77% of export earnings in 2021 with a large contribution of copper which accounts for over 90% of the sector exports as shown in the table below:

Table 46: Contribution to Exports

	2021	2020	2019
	(US\$ million)	(US\$ million)	(US\$ million)
Mining and quarrying exports (*)	6,242.95	6,365.32	5,570.20
Zambia Exports (FOBS) (*)	6,881.04	8,006.70	7,228.10
% Contribution of mining sector to exports	91.00%	79.56%	77.00%

(\*) Source: Annual economic report 2021

## 4.9.4.4 Employment

The last Labour Force Survey published by the Zambia Statistics Agency was for 2021. The report indicated that the mining companies employed directly about 66,478 individuals, which was representing just over 2% of the national number of employees for that year.

The employment report based on self-declaration of the mining companies is presented in Section 5.2.

## 5 ANALYSIS OF THE REPORTED DATA

## 5.1 Analysis of Government Revenues

## 5.1.1 Analysis of payments by companies' contribution

The analysis of payments by companies' contribution indicates the contribution of each company among the scope extractive companies.

Table 47: Payment by companies

No.	Collecting Agency / Entity	Total Payment to Government (ZMW Millions)	% Of total Government Revenues
1	Kalumbila Minerals Ltd	8,084	24%
2	KAGEM MINING LIMITED	317	1%
3	LUMWANA MINING COMPANY LIMITED	5,891	17%
4	CNMC LUANSHYA COPPER MINES	2,402	7%
5	KONKOLA COPPER MINES PLC	(858)	-3%
6	FIRST QUANTUM MINING AND OPERATIONS LTD	1,605	5%
7	MAAMBA COLLIERIES LIMITED	614	2%
8	KANSANSHI MINING PLC	10,778	32%
9	ZCCM INVESTMENTS HOLDINGS PLC	50	0%
10	MOPANI COPPER MINES PLC	829	2%
11	NFC AFRICA MINING PLC	2,365	7%
12	LUBAMBE COPPER MINE LIMITED	471	1%
13	CHAMBISHI COPPER SMELTER LIMITED	742	2%
14	LAFARGE CEMENT ZAMBIA PLC	500	1%
Total		33,790	100.00%

#### 5.1.2 Analysis of payments by Government Agencies

The revenue collection from the Extractive Industry reconciled amount to ZMW 38,988 million for 2021 (2020: ZMW 25,853million). ZRA continues to be the largest collector of government revenue in 2021 and its total collection represents 99.76% (2020:97.17%).

The table below shows the breakdown of this revenue collection:

Table 48: Revenue collection by government entity

No.	Collecting Agency / Entity	Total Payment to Government (ZMW million)	% Of total Government Revenues
1	MMMD	60	0.15%
2	ZRA	36,373	93.33%
3	Local Councils	282	0.72%
4	MoL	4	0.00%
5	Social Payments	27	0.04%
6	Other Significant Payments	-	-
7	MoF	1,300	3.34
8	ZCCM-IH	942	2.42%
9	IDC	-	-
	Total	38,988	100%

## 5.1.3 Analysis of payments by contribution flow

The analysis of the payments by flow shows the results of the top 10 taxes above ZMW 100,000 collected. There has been a significant shift in the revenue setup for 2021 which is mainly VAT, Mineral Royalty Tax, Company Income Tax and Annual Business Fees which when combined represent over 95% of total collected revenues. In the previous period 2020, 76% of total revenue came from the combination of Withholding on VAT (26.65%), Mineral Royalty (20.35%), CIT (19.87%) and PAYE (9.81%).

The summary of the contribution is shown in the table below:

Table 49: Summary of Revenue by type

No.	Collecting Agency / Entity	Total Payment to Government (ZMW)	% Of total Government Revenues
1	Mineral Royalty	12,749.25	35%
3	Income tax	12,700.19	35%
4	WHT on VAT	9,357.44	26%
8	PAYE	2,920.22	8%
9	Import VAT	2,281.90	6%
10	Import/Customs duty	1,339.58	4%
11	WHT	949.87	3%
12	VAT	531.21	1%
14	Local excise duty	195.39	1%
15	Excise duty	7.87	0%
16	Property Transfer	2.22	0%
17	Turnover Tax	0.32	0%
18	Tourism levy	0.08	0%
19	Export levy	99.25	0%
VAT			
refund	Other taxes	(6,762)	(19%)
		25,160,616,197.60	100.00%

## 5.1.4 Payments by project reported by the Petroleum Unit

Table 50: Payment by project reported by the Petroleum unit payments

Company	License No.	Block	Annual License fees ZMW	Area Charges ZMW	Total ZMW
ZCCM-INVESTMENT HOLDINGS	PEL 034	52	90,000.00	308,221.50	398,221.50
ZCCM-INVESTMENT HOLDINGS	PEL 033	27	90,000.00	137,738.26	227,738.26
GEO-PETROLEUM LIMITED	PEL 028	31	90,000.00	685,534.51	775,534.51
MAFULA ENERGY ZAMBIA LIMITED	PEL 008	32	90,000.00	1,518,086.44	1,608,086.44
ZCCM-INVESTMENT HOLDINGS	PEL 012	1	90,000.00	426,796.39	516,796.39
SARGAS OIL LIMITED	PEL 029	54	90,000.00	144,803.05	234,803.05
TIISEZA ZAMBIA LIMITED	PEL 035	18	90,000.00	263,224.50	353,224.50
ZCCM-INVESTMENT HOLDINGS	PEL 030	39	90,000.00	63,918.32	153,918.32
ZCCM-INVESTMENT HOLDINGS	PEL 032	17	90,000.00	334,803.06	424,803.06
ZCCM-INVESTMENT HOLDINGS	PEL 031	44	90,000.00	97,658.28	187,658.28
	Total		900,000.00	3,980,784.31	4,880,784.31

## 5.2 Analysis of Employment Data

The mining and quarrying sector, according to the Zambia 2021 Labour Force Survey employed 66,478. Out of this 90.4% were male and 9.6% were female.

The Extractive Companies scoped provided numbers for their staff as presented in the table below:

Table 51: Employment Data

N°	Company	Employment	Male	Female	Total	Comment
		Direct Domestic	3,044	256	3,300	Gender
		Direct Expatriate	138	5	143	segregation of
1	FQML Trident	Indirect Domestic	2,763	-	2,763	data not
		Indirect Expatriate	208	-	208	complete
		Direct Domestic	758	35	793	Gender
2	KAGEM MINING	Direct Expatriate	69	-	69	segregation of
2	LIMITED	Indirect Domestic	209	-	209	data not
		Indirect Expatriate	4	-	4	complete
		Direct Domestic	1,377	223	1,600	Gender
3	LUMWANA MINING	Direct Expatriate	15	-	15	segregation of
3	COMPANY LIMITED	Indirect Domestic	2,334	282	2,616	data not
		Indirect Expatriate	50	-	50	complete
4	CNMC LUANSHYA	Direct Domestic	1,031	116	1,147	None
4	COPPER MINES	Direct Expatriate	74	10	84	None
5	KONKOLA COPPER	Direct Domestic	4,897	861	5,758	None
J	MINES PLC	Direct Expatriate	3	-	3	None
	FIRST QUANTUM	Direct Domestic	2,876	296	3,172	
6	MINING AND OPERATIONS LTD BM M	Direct Expatriate	101	7	108	None
0		Indirect Domestic	415	38	453	None
	S	Indirect Expatriate	31	-	31	
		Direct Domestic	-	-	-	Gender
7	MAAMBA COLLIERIES	Direct Expatriate	-	-	-	segregation of
/	LIMITED	Indirect Domestic	201	19	220	data not
		Indirect Expatriate	17	-	17	complete
		Direct Domestic	2,809	328	3,137	Gender
8	KANSANSHI MINING	Direct Expatriate	107	8	115	segregation of
Ů	PLC	Indirect Domestic	3,910	-	3,910	data not
		Indirect Expatriate	93	-	93	complete
		Direct Domestic		-		
9	ZCCM INVESTMENTS	Direct Expatriate		-		No data provided
	HOLDINGS PLC	Indirect Domestic		-		No data provided
		Indirect Expatriate		-		
		Direct Domestic	4,873	627	5,500	
10	MOPANI COPPER MINES	Direct Expatriate	22	3	25	None
10	PLC	Indirect Domestic	6,991	46	7,037	HORE
		Indirect Expatriate	122	-	122	
		Direct Domestic		-		
11	NFC AFRICA MINING	Direct Expatriate		-		No data provided
	PLC	Indirect Domestic		-		data provided
		Indirect Expatriate		-		
		Direct Domestic	1,008	91	1,099	Gender
12	LUBAMBE COPPER	Direct Expatriate	22	1	23	segregation of
'-	MINE LIMITED	Indirect Domestic	1,114	-	1,114	data not
		Indirect Expatriate	30	-	30	complete

		Direct Domestic	1,765	53	1,818	Gender
12	13 CHAMBISHI COPPER SMELTER LIMITED	Direct Expatriate	143	20	163	segregation of
13		Indirect Domestic	-	-	-	data not
	LAFARGE CEMENT ZAMBIA PLC	Indirect Expatriate	-	-	-	complete
		Direct Domestic	274	81	355	
14		Direct Expatriate	18	2	20	None
ZAMDI	ZAMBIA I EC	Indirect Domestic	501	76	577	
Total			44,417	3,484	47,901	

## 6 RECOMMENDATIONS

#### 6.1 Current recommendation

A). Improvements in the Mineral Output Statistical Evaluation System (MOSES) system

The production figures for the minerals are declared by the companies onto the Mineral Output Statistical Evaluation System (MOSES) system. Though the system has self-checking mechanism for some anomaly reporting we noticed the following gaps in the production reports declared:

- The information declared in the MOSES system is not audited data. There is no requirement set to audit the data input in the system. Though the MMMD conducts some inspection at selected mines, these are not done regularly and not at all the mines
- Not all mining companies are registered on MOSES system. This leads to noncapture of production information by the companies not on MOSES system
- The system only does not report all metals in the extractive industries. This may lead to under reporting of production results by non-reportable metals
- Training of users of the MOSES system is not done frequently. There is no scheduled training plan maintained by the MMMD to train and re-train users of the system
- Mineral exports payments are done outside the system. Though issuing of export licence is linked to MOSES system, the further export of commodity is not documented in the MOSES system.

#### Recommendation

The MOSES system should be regularly reviewed to address the above stated weaknesses identified. The following can be done to address the individual weakness identified above:

- The MMMD should have a technical unit that can be conducting the data audit
  for all companies making declarations on the MOSES system. To ensure
  compliance and correct reporting, any significant issues identified in the audit
  should be followed up by the MMMD and issuance of the licence renewal
  should e linked to maintaining a clean data audit.
- MMMD should conduct a review of all licences registered on the mining cadastre and compare this with the companies registered under the MOSES system. Any company not registered on the MOSES system should be notified and given a timeline for registration. Any new issuance of mining licence should be automatically linked to registration on the MOSES system.
- MMMD should arrange training for users and maintain a training calendar to ensure that all users of the system are trained.
- MOSES system should be linked to export payments to ensure that all
  production and sales cycle is captured in the system.
- B). Improvement of the Environmental Protection Fund management We requested information relating to the EPF fund management for us to ascertain the following:
  - funds held to date in the EPF account

- contribution status of the fund
- Any interest gained on the held funds
- Companies in default of payment

The EPF management were unable to furnish us with the above information on time. Without transparency on the management of EPF, the company funds may not be well accounted for; We therefore recommend the following relating to EPF management:

- The EPF account should be reconciled.
- Any companies which have not made their contributions should be notified
- To encourage compliance, a EPF act should be revised to allow for issuance of demand letters for any defaulting companies

## C). Zambia Revenue Authority Mining Data Management

There were variances between the amounts declared by in scope mining companies compared to information maintained in the ZRA data base. The main reasons given by the authority which led to these differences were the that in some cases ZRA had amended the data submitted after company audits; reviews; assessments were undertaken.

We recommend that whenever amendments are done to individual company records, the respective companies should be notified of any changes in the data set.

## D). Beneficial Ownership information

- Align the legislation dealing with BO information so that there is consistency in the definitions and requirements
- Address the gaps identified in section 6.3 of this report

## 6.2 Follow up on previous unimplemented recommendations

## 6.2.1 Validation Report 2021

Finding and recommendation	Status of implementation	Management comment
In accordance with Requirement 2.4, by 1 January 2022, Zambia		
should ensure that any contracts and licenses in the extractive		
industries that are granted, entered into, or amended from 1		
January 2021 are publicly disclosed in their entirety. In accordance		
with Phase II of the Validation of Requirement 2.4.b, the ZEC is		
expected to have addressed any barriers to comprehensive		
disclosure. If all licenses have standard stipulations as mandated by		
law and there are no deviations from such provisions in practice, the		
onus is on Zambia to substantiate such claims. In accordance with		
Requirement 2.4.c.ii, Zambia should clarify which license		
appendixes and attachments exist for licenses and contracts, publish		
a list of all active contracts and licenses, and indicate which are		
publicly available versus which are not. In accordance with		
Requirement 2.4.c.iii, Zambia should publish an explanation for any		
deviations between disclosure practices and legislative or		
government policy requirements concerning the disclosure of		
contracts and licenses.		
Zambia is required to ensure that the ZEC publishes an assessment of		
the comprehensiveness and reliability of beneficial ownership		
disclosures of all companies holding or applying for a mining or oil		
and gas license. Publicly listed companies, including wholly owned		
subsidiaries of companies listed on stock exchanges, are required to		
disclose the name of the stock exchange, and include a link to the		
stock exchange filings where they are listed, in accordance with		
Requirement 2.5.f.iii. Lastly, Zambia is also required to ensure that		
legal ownership data is available either through Zambia EITI		
reporting or through systematic disclosures, in accordance with		
Requirement 2.5.g.		
In accordance with Requirement 3.2, Zambia should ensure that		
production volumes and values are made publicly accessible for all		
commodities, including for each gemstone and industrial/energy		
mineral produced.		
In accordance with Requirement 3.3, Zambia should ensure that		
export volumes and values are made available for all commodities		
including coal and silver, highlighting where production does not		
translate into exports. Additionally, Zambia should ensure that		
export volumes and values are publicly accessible for various		
gemstones, and for different construction-related products such as		
cement versus limestone.		
In accordance with Requirement 4.7, the ZEC should continue to		
improve its coverage of government revenues by project (license). In		
order to further improve on Zambian government systems, and the		
ability to monitor payments on a per-license basis, Zambia EITI is		
encouraged to engage the MMMD and ZRA to ensure that payments		
are recorded as part of regular corporate filings to government,		
which occur on a per-license basis.		
e. eccar on a per receibe basis.		

## 6.2.2 EITI Report 2020

	Status of	Management
Finding and recommendation	implementation	comment
To improve public debate, ZEITI could consider developing summaries of EITI reports focusing on different constituent needs. This could include developing summaries on subnational payments and environmental issues for local communities.	implementation	Comment
To enhance the impact of EITI implementation in Zambia, the ZEC is encouraged to strengthen follow up on recommendations from EITI reporting particularly on contracts disclosure, beneficial ownership and providing a legal basis for EITI implementation.		
To improve the impact of EITI implementation, ZEC is encouraged to continue doing complex analyses of EITI data and disclosures to inform national discussions on fiscal regime reforms, oversight of state-owned enterprises and debt		
To strengthen EITI implementation, the ZEC may wish to further improve public access to open data. Additionally, ZEC is encouraged to ensure that any additional efforts to consider marginalised groups by accommodating different languages, ages, genders or others, is actively documented and published to ensure added accessibility by all interested stakeholders, including for Zambia EITI publications.		
To strengthen the accountability of the EITI process in Zambia, the ZEC is encouraged to make public and available online ZEC meeting minutes and a register of the ZEC decisions.		
The ZEC is encouraged to collaborate with the Ministry of Mines and Minerals Development, to ensure that an overview of exploration activities is provided by the Zambian government on a regular basis, in accordance with Requirement 3.1		
ZEC should attempt to document government plans to formalise Artisanal and Small-scale Miners' subsector.		
The ZEC is encouraged to collaborate with the Ministry of Mines and Minerals Development, to ensure that all relevant legal acts and regulations are systematically disclosed, provide an overview of how the government oversees extractive activities, including which institutions are responsible for oversight over the sector.		
Zambia EITI is strongly encouraged to work with the Mining Cadastre (MCO) Office to explore how license certificates and all their appendixes can be made publicly accessible through the existing cadastre system, and to ensure that information is further interlinked with the MOSES system and other government portals. Zambia EITI is recommended to complete its on-going study on contract transparency and use its findings and recommendations to overcome the barriers to disclosures.		
ZEITI is encouraged to collaborate with the Zambia Environmental Management Agency (ZEMA) to systematically disclose environmental licences granted each year, any environmental audits carried out including audits of the environmental management fund, and environmental reports produced by companies		
To further strengthen citizens' understanding of environmental rights and obligations, Zambia EITI could consider summarising the precedence-setting court decisions driven by civil society's litigations related to the environmental impact of mining operations.		
To ensure continued adherence with Requirement 2.3.c, the ZEC should ensure that license registry information gaps, including for licenses held by non-material entities, are highlighted and remedied through the EITI reporting process, ahead of EITI Validation processes.		
To further enhance the impact of EITI implementation, the Zambia EITI Council is encouraged to engage with the Ministry of Mines and Minerals Development and the Zambian Revenue Authority to further expand the scope and added value of the MOSES system, in order to ensure regular monitoring and valuation of commodities beyond base and precious metals		
To ensure continued adherence with Requirement 4.9.a, the ZEC should rectify the procedural errors which are highlighted as part of this Validation report. Zambia should ensure that there is a clear assessment, for each material company, whether they have conformed with applicable laws and regulations related to external audits.		

## 6.2.3 Auditor General Parastatal Report for year ended 31 December 2021

Finding and recommendation	Status of implementation	Management comment
ZCCM-IH Findings	•	
Failure to Hold Annual General Meeting		
Section 57 (1) of the Companies Act No.10 of 2017 stipulates that a company should hold, within ninety days after the end of each financial year, an annual general meeting. Further, Section 3.19 of the Lusaka Securities Exchange Listings requirements entails listed companies to publish, distribute the annual report and hold the Annual General Meeting (AGM) within ninety days after the end of the financial year. A review of secretarial records revealed that ZCCM-IH did not hold Annual General Meetings for the financial years ended 31st December 2020 and 2021 as at 31st October 2022.		
Lack of Prescribed Tenure of Office for Board Members On 13th December 2021, seven (7) board members were appointed as members of the ZCCM-IH Board of Directors. However, the Articles of Association did not prescribe the tenure for members who served on the Board. Consequently, three (3) board members' appointment letters did not prescribe the period for which the board members were to serve.		
<ul> <li>Several operational weaknesses in investee companies-</li> <li>Kariba Minerals-loss making</li> <li>Mushe milling- operational irregularities</li> <li>Ndola Lime Company wind-up irregularities</li> <li>Consolidated Gold Company Zambia Ltd-poor investment</li> </ul>		

## 6.2.4 Auditor General Report for year ended 31 December 2021

Finding and recommendation	Status of implementation	Management comment
Ministry of Mines and Minerals Development - Failure to Collect Revenue - K32,260,426  The Ministry failed to collect revenue from Annual Area Charges in amounts totalling K32,260,426 from 2,288 mining rights holders. Further, the Ministry recorded a loss of at least K12,574,651 during the period under review as it did not bill active developers of designated mining areas.		
Nonpayment of Mineral Royalties  A review of records revealed that 207 tax clearance certificates were issued by ZRA in respect of thirty-one (31) mining firms which had made 383 nil declarations on mineral royalty returns.  A scrutiny of records at ZRA Customs Department and Ministry of Mines and Minerals Development (MMMD) revealed that the thirty one (31) mining companies who had filed nil declarations on mineral royalty had obtained export permits and did export minerals such as copper, manganese, Cobalt and others, worth K2,811,701,989 without paying mineral royalty taxes in amounts totalling K140,585,099 to Government.		

## **ANNEXES**

Annex 1: List of mining companies

Annex available at http//www.zambiaeiti.org

Annex 2: List of Petroleum Companies

Annex available at http//www.zambiaeiti.org

Annex 3: Register of licences

Annex available at http//www.zambiaeiti.org

Annex 4: Reporting templates and supporting schedules

Annex available at http//www.zambiaeiti.org



## **REPUBLIC OF ZAMBIA**

# MINISTRY OF MINES AND MINERALS DEVELOPMENT ZAMBIA EXTRACTIVE INDUSTRIES AND TRANSPARENCY INITIATIVE (ZEITI) SECRETARIAT

TERMS OF REFERENCE FOR THE INDEPENDENT ADMINISTRATOR TO PROVIDE SUPPORT TO THE ZAMBIA EITI COUNCIL (ZEC) TO PRODUCE THE 2021 REPORT

## **Table of Contents**

1	BACKGROUND	. 99
2	OBJECTIVES AND EXPECTATIONS OF REPORTING	100
3	SCOPE OF REPORTING, TASKS AND EXPECTED DELIVERABLES	101
4	TIME SCHEDULE FOR REPORTING.	110

5	QUALIFICATION REQUIREMENTS FOR INDEPENDENT ADMINISTRATORS	110
4	CLIENT'S INPUT AND COUNTERPART PERSONNEL	111
5	REPORTING PROCEDURES	111

#### **BACKGROUND** 1

The Extractive Industries Transparency Initiative (EITI) is a global standard for improving transparency and accountability in the oil, gas and mining sectors. It has a robust yet flexible methodology for disclosing and reconciling company payments and government revenues in implementing countries

EITI implementation has two core components:

- Transparency: oil, gas and mining companies disclose information about their operations, including payments to the government, and the government discloses its receipts and other relevant information on the industry. The figures are reconciled by an Independent Administrator, and published annually alongside other information about the extractive industries in accordance with the EITI Standard.
- Accountability: a Multi-Stakeholder Group (MSG) with representatives from government, companies and civil society is established to oversee the process and communicate the findings of the EITI reporting, and promote the integration of EITI into broader transparency efforts in that country.

The EITI Standard encourages MSGs to explore innovative approaches to extending EITI implementation to increase the comprehensiveness of EITI reporting and public understanding of revenues and encourage high standards of transparency and accountability in public life, government operations and in business. The requirements for implementing countries are set out in the EITI Standard Additional information is available via www.eiti.org

The MSG should agree the terms of reference for the EITI reporting process, drawing on the objectives and agreed scope of the EITI as set out in the MSG's workplan.

It is important to note that the Terms of Reference (TOR) for the 2021 EITI reporting have been developed in accordance with the EITI Board's decision on 25 May 2020 to allow more flexibility in recognition of the challenges posed by the Covid-19 pandemic.5 Through this Board decision, the

<sup>&</sup>lt;sup>5</sup> EITI Board Decision 2020-31/BC-290, https://eiti.org/board-decision/2020-31

EITI introduced flexible measures for EITI Reports published from 2020 onwards, where data collection and dissemination is feasible without posing health risks and subject to MSG endorsement. The more flexible approach to EITI reporting for the 2021 ZEITI report is intended to ensure that disclosures are more timely and can help inform ongoing discussions on measures to address the impact of the interrelated factors of the Covid-19 pandemic, commodity price downturn price shocks, and the global economic downturn on the extractive industries. It allows member countries such as Zambia to deviate from the standard procedure for EITI reporting including reconciliation (Requirement 4.9.b) for reports published by 31 December 2022, by disclosing information relevant to inform ongoing discussions on the impact of these crises.

## EITI Implementation in Zambia

The Government of the Republic of Zambia in July 2008 announced the country's adherence to EITI, published a work plan and established the Zambia EITI Council (ZEC), to spearhead the implementation of EITI. Zambia became a Candidate country in May 2009 and became eligible to be validated for compliance after the production of reconciliation reports.

Zambia became EITI compliant on 19th September 2012 after the production of the Second (2009) Reconciliation Report in March 2012. Being declared compliant implies that Zambia has put in place effective processes for regular disclosure and reconciliation of payments by extractive industries and revenue received by government agencies in the mining sector. To date Zambia has produced a total of thirteen (13) Zambia EITI reports and is in the process of producing the 14 th report based on the 2021 financial year.

#### 2 OBJECTIVES AND EXPECTATIONS OF REPORTING

On behalf of the Zambia EITI Council (ZEC), the Government of the Republic of Zambia (GRZ), through the Ministry of Mines and Minerals Development (MMMD), seeks a competent and credible firm, free from conflicts of interest, to provide independent consultancy services in accordance with the EITI Standard.

The objectives of the assignment are to support the ZEC in preparing a comprehensive EITI Report for the periods 1 January 2021 to 31 December 2021, in accordance with the EITI Standard. The report aims at providing an overview of the extractive industries and provide findings and recommendations that can contribute to public debate on governance Zambia's mining sector. The consulting services ("the Services") include but are not limited to the following;

- Review past Reconciliation and Scoping Reports to assess areas which need improvement;
- Compile, review and analyse information collected from government and company reporting entities by the ZEITI Secretariat.
- Establish payment streams and materiality thresholds of payments made by extractive companies and revenues received by government agencies in 2021.
- Prepare a draft and final 2021 Zambia EITI report, in accordance with the 2019 EITI Standard, for the ZEC input and approval.
- Prepare a summary report based on the findings of the 2021 ZEITI report.
- Identify the existing types of disclosures by government and company reporting entities and provide recommendations for how to improve systematic disclosures.

All reporting activities should be undertaken in a way that safeguards public health.

#### 3 SCOPE OF REPORTING, TASKS AND EXPECTED DELIVERABLES

The work of the Independent Administrator has four (4) phases. The Independent Administrator's responsibilities in each phase are elaborated below.

#### Phase 1: Identifying scope

Objective: Scoping work aims to identify what the 2021 EITI Report should cover in order to meet the requirements of the EITI Standard, including an overview of applicable financial and nonfinancial disclosures in accordance with EITI Requirements 2-6. It usually involves looking at issues such as the fiscal period to be reported, the contextual information that should be part of the EITI Report, reviewing the types of assurances that are needed for ensuring that the data submitted by reporting entities is credible, determining which revenue streams from oil, gas and mining are significant, and consequently which companies and government entities should be required to report. It is also an opportunity for the multi-stakeholder group to consider the feasibility of extending the scope of EITI reporting beyond the minimum requirements in order to address the objectives outlined in the EITI work plan. Scoping may also investigate likely gaps or issues that may be particularly challenging to include in the EITI Report with a view to identify options, solutions, and recommendations for an appropriate reporting methodology for consideration by the multi-stakeholder group.

The ZEC is responsible for defining the scope of the 2021 EITI Report, with support from an Independent Administrator. The ZEC will work with the National Secretariat in requesting the relevant reporting agencies and collect relevant information in which to base the scope. Based on the information compiled, the scoping study will be undertaken by the Independent Administrator.

In supporting the ZEC, the Independent Administrator in collaboration with the ZEITI Secretariat are expected to undertake the following tasks during the scoping phase:

a) Review past ZEITI reports to assess areas which need improvement.

•

- b) Establish payment streams and materiality threshold of payments made by extractive companies and revenues received by government agencies. Specifically, the Independent Administrator will, with support from the National Secretariat:
  - i. Establish the size of the extractive industry by consulting with and requesting information from relevant government authorities such as Ministry of Finance/Zambia Revenue Authority, Ministry of Mines and Minerals Development, Mining Cadastre and Geological Survey Department ZCCM-IH, IDC, Ministry of Lands, Ministry of Local Government and Housing. This should include the oil and gas subsectors and the size of the identified non-extractive industry in Zambia which contribute to the treasury and to local councils;
  - ii. Clearly define and establish payment streams oil, gas and mining subsectors and payment streams, from the identified non-extractive companies. This should include an overview of the revenue and payment streams that should be reported by project, classifying the revenue streams that are levied on a license/contract basis and should be reported as such as well as the revenue streams that are levied on a company basis.
  - iii. Outline the payment flows within the extractive industry in Zambia to include payment flows through third parties;
  - iv. Establish a list of all extractive companies holding mineral and petroleum rights in 2021. Specifically, for each company identify:
    - Company's Tax Payer Identification Number TPIN
    - Type of company i.e. exploration, mining, quarrying, oil/gas etc

- Type of license(s) held and the license number(s)
- The company's main products
- The main products
- Company's location(s)
- · Companies reporting for the first time
- v. Establish a list of all government agencies at national and sub-national level together with the payment types received;
- vi. Examine the existence of any mandatory social expenditures (6.1), infrastructure provisions and barter type arrangements (4.3), transportation revenues (4.4), and other in-kind payments to the government (4.2) in the Zambian extractive sector including the oil and gas subsector. Should such arrangements exist, the Independent Administrator should recommend how to handle these in the report in accordance with the prevailing EITI Standard;
- vii. Review and recommend the materiality threshold for those extractive companies included in the report;
- viii. Determine the materiality threshold and the inclusion of sub-national direct payments in accordance with Requirement 4.6;
- c) The Independent Administrator in collaboration with the National Secretariat should complete the materiality statement in Annex 1, to help inform the ZEC's future decisions about scoping and materiality.

Table 1 - Information to be disclosed or provided in the EITI Report

Information to be disclosed or provided in the EITI Report <sup>6</sup>	Additional data collection, quality assurances and analysis to be undertaken, in accordance with objectives agreed by the MSG		
Legal framework and fiscal regime in accordance with EITI Requirement 2.1.	<ul> <li>Adjustments to the fiscal regime, incentives or relief requested by or given to companies (e.g., force majeure, modified consultation),</li> </ul>		
Information about procedures and practice of allocating licenses in accordance with EITI Requirement 2.2.7,	<ul> <li>Any new licence/contract awarded or transferred in 2021.</li> <li>Delays or postponements of license or contracts awards</li> </ul>		

~ 102 ~

<sup>&</sup>lt;sup>6</sup> In preparing this information, the MSG may wish to use the EITI Summary data template, which contains a disclosure checklist for publicly accessible non-revenue information in line with the EITI Standard (Part 2), as list of reporting entities (Part 3) and a table to help summarise revenue data by government, company and project (Part 4 and 5).

<sup>&</sup>lt;sup>7</sup> Guidance Note 4: Licence Allocations, <a href="https://eiti.org/guide/license-allocations">https://eiti.org/guide/license-allocations</a>

Information about license holders in accordance with EITI Requirement 2.3.8	- Any suspended licenses or operations		
Any information requested by the MSG on contracts in accordance with EITI Requirement 2.4 <sup>9</sup>	- Changes in licensing and contract negotiations or amendments to contracts, revisions on work schedules if they are annexed to the contract		
Any information requested by the MSG on beneficial ownership in accordance with EITI Requirement 2.5 <sup>10</sup>	- Reforms under the Patents and Companies Registration (PACRA) in relation to BO.		
Information regarding state participation in the extractive industries, payments to and from state owned enterprises and any quasi-fiscal expenditures in accordance with EITI Requirement 2.6, 4.5 and 6.2. <sup>11</sup>	<ul> <li>Changes in state participation and policies for state-owned enterprises</li> <li>Ad-hoc SOE payments and transfers</li> <li>Amendments to the rules and practices related to SOEs' operating and capital expenditures, procurement, subcontracting and corporate governance</li> <li>Additional SOE quasi-fiscal expenditures related to the energy transition (critical minerals sector)</li> </ul>		
An overview of the extractive industries, including any significant exploration activities in accordance with EITI Requirement 3.1.	<ul> <li>A narrative overview of sector developments and industry outlook in light of the energy transition and the commodity price increase</li> <li>The impact of the increase in commodity prices on exploration or development plans</li> </ul>		
Production and export data in accordance with EITI Requirement 3.2 and 3.3.	<ul> <li>projected and actual production and export especially for critical minerals, disaggregated by commodity, company and project</li> <li>Production volumes and values disaggregated by company and project for 2021. Where possible 2022 data should also be disclosed.</li> </ul>		
Comprehensive unilateral disclosures of taxes and revenues from the extractive industries, disaggregated by project, in accordance with Requirement 4.1 and 4.7.	<ul> <li>Projected and actual revenues and taxes from the extractive industries for 2021. Where possible 2022 data should also be disclosed.</li> <li>Analysis of potentially foregone revenues where fiscal relief has been provided or is being considered to the industry.</li> </ul>		
	The MSG could consider using Parts 3, 4 and 5 in the summary data template to compile and disclosure revenue data disaggregated by project.		

 <sup>&</sup>lt;sup>8</sup> Guidance Note 3: Licence Registers, <a href="https://eiti.org/guide/license-registers">https://eiti.org/guide/license-registers</a>
 <sup>9</sup> Guidance Note 7: Contract Transparency, <a href="https://eiti.org/guide/contracts">https://eiti.org/guide/contracts</a>
 <sup>10</sup> Template beneficial ownership declaration, <a href="https://eiti.org/document/tools-to-include-beneficial-ownership-information-in-eiti-reporting">https://eiti.org/document/tools-to-include-beneficial-ownership-information-in-eiti-reporting</a>
 <sup>11</sup> Guidance Note 18: SOE participation in EITI Reporting, <a href="https://eiti.org/GN18">https://eiti.org/GN18</a>

Information about the sale of the state's share of production or other revenues collected in-kind, in accordance with Requirement 4.2.	<ul> <li>The impact of the increase in commodity prices expected revenues from the sale of the state share of production and other revenues collect in-kind. This could include analysis of t additional revenues from commodity sales as result of the increase in prices.</li> <li>New or renegotiated infrastructure agreement including at Local Government level</li> <li>New or renegotiated resource-backed loans, any.</li> </ul>			
Information about infrastructure provisions and barter arrangements, in accordance with Requirement 4.3.				
Information about transportation revenues in accordance with Requirement 4.4.	<ul> <li>Any changes to extractive commodities transportation arrangements;</li> <li>Outlook for transportation arrangements, revenues and any relevant extractive industries supply chain information and any movement restrictions.</li> </ul>			
Information about direct subnational payments in accordance with Requirement 4.6.	<ul> <li>Projected and actual subnational direct payments and possible implications for local government budgets</li> </ul>			
Information about the distribution of revenues from the extractive industries in accordance with EITI Requirement 5.1.	- Budget re-alignments for extractive industry revenues earmarked in the light of the national debt			
Information about sub- national transfers in accordance with Requirement 5.2.	<ul> <li>Projected and actual subnational transfers and possible implications for local government budgets and local communities</li> <li>The management of subnational transfers by local governments</li> </ul>			
Any further information further information requested by the MSG on revenue management and expenditures in accordance with EITI Requirement 5.3.	<ul> <li>Revisions to revenue and budget projections (including breakeven commodity price assumptions)</li> <li>Rescue funding, stimulus packages, or subsidies related to the sector or its state-owned enterprises)</li> <li>Shifts in sector-specific borrowing</li> </ul>			
Information about social expenditure and environmental payments in accordance with Requirement 6.1.	<ul> <li>Reforms in legal and contractual social expenditure requirements</li> <li>Social expenditures allocated by companies to support local communities in areas of operation</li> <li>Changes to companies' social expenditure plans and possible impacts on local governments and local communities</li> </ul>			
Information about the	- Impact of rising commodity prices on exports and			

contribution of the extractive industries to the economy in accordance with EITI Requirement 6.3.	employment - Impact of the commodity price increase on the extractive sector and general economic outlook.
Any further information requested by the MSG on environmental impact of extractive activities in accordance with EITI Requirement 6.4.	- Shifts in regulatory rules or enforcement related to the energy transition, critical minerals, environmental protection, climate mitigation, Free, Prior and Informed Consent and other consultations

Table 2 - Reporting scope for the 2021 ZEITI Report

N	Description of payment	Unilateral disclosure from Gov Agencies	Unilateral disclosure from companies	Reconciliatio n
	MMMD			
1	Licence Fees / Application Fees	V	V	
2	Area Charges	V	V	
3	Analysis, Valuation, Export permit Fees	V	V	
4	Other fees & charges	V	V	
	EPF			
5	Environmental Protection Fund	V	v	
	ZRA			
6	Pay- As-You-Earn	v		
7	Company Income Tax (including Provisional Tax)	v	v	V
8	Withholding Taxes	v	v	
9	Property Transfer Tax	v	v	
1	Mineral Royalty	v	v	V
1	Export Levy	v	v	
1	Import VAT		v	V
3	Import/Customs Duty	v	v	
1	Excise Duty - Electrical Energy	v	v	
1 5	VAT	v	v	
1	Withholding VAT (WHVAT)	v	V	
7	VAT refundable	v	V	
8	VAT refunds	v	V	
1 9	Balance VAT refundable	٧	V	
	Local Councils			
2	Annual Business Fees	v	v	
2	Property Rates	v	v	
	MoL			
2	Ground Rent	v	v	
2	Registration Fees	v	v	
2	Others-Invitation to Treat / Title Deeds	v	v	
	MoF			

N	Description of payment	Unilateral disclosure from Gov Agencies	Unilateral disclosure from companies	Reconciliatio n
2 5	Dividends from Government Shares	v	v	
2 6	Revenues from GRZ shareholding sale	v	v	
	ZCCM-IH			
2 7	Dividends from ZCCM-IH Shares	v	v	
2 8	Price participation fees	v	v	
2 9	Revenues from ZCCM-IH shareholding sale	v	v	
	Social Payments			
3	Corporate Social Responsibility In kind payments	v	v	
3	Corporate Social Responsibility cash payments	v	v	
	Other Significant Payments			
3 2	Other Significant Payments	v	v	

## Phase 3: Compile data

<u>Objective</u>: The purpose of this phase of work is to first review what information required by the EITI and agreed by the ZEC to be included in the scope of reporting (Table 1) is already publicly disclosed for the year under reporting, and to collect any additional information required to cover the gaps directly from government and company reporting entities. The ZEC and ZEITI Secretariat plays a role in distributing reporting templates and collecting information from reporting entities based on the scope of the previous EITI Report. The ZEITI Secretariat shall conduct the data collection of both revenue and non-revenue information prior to the engagement of the Independent Administrator in accordance with the Data Collection Guidelines.

The Independent Administrator is expected to undertake the following tasks during the data collection phase:

- a) Collect the completed forms and associated supporting documentation submitted to the ZEITI Secretariat, as well as any contextual or other information that the ZEITI Secretariat has collected.
- b) Contact the reporting entities directly to clarify any information gaps or discrepancies.
- c) Where needed, obtain waivers to address confidentiality constraints and/or provisions relating to safeguarding confidential information prior to the publication of the EITI Report.

Phase 4: Analysis and draft report. The purpose of this phase is to first analyse the information collected in accordance with the objectives set for reporting in Phase 1 and as set out by the ZEC in Table 1 and review the comprehensiveness and reliability of the data, and then to draft a report for the ZEC's input.

a) Analyse the data collected. In accordance with the objectives set by the ZEC for the reporting and as set out in Table 1, the Independent Administrator should analyse the information to ensure that the reporting will meet the agreed objectives.

•

b) Review the comprehensiveness and reliability of the financial data. The Independent administrator should review the comprehensiveness and reliability of the financial data covered in the reporting process as agreed by the ZEC in Phase 2, and identify any gaps or weaknesses in reporting. The ZEC should examine the audit and assurance procedures in government entities and companies participating in the EITI reporting process. This could include reviewing the statutory audit and assurance requirements for companies and government including the relevant laws, regulations and any reforms planned or underway. It could further include assessing whether reporting entities had their financial statements audited in the financial year covered, whether the audited financial statements are publicly available and where they can be accessed.

•

c) **Drafting the report.** The Independent Administrator should prepare a draft report that comprehensively compiles the information disclosed by the reporting entities, identifying any discrepancies, and provides other information or analysis requested by the ZEC (in accordance with Phases 1 and 2). The draft EITI Report should include an explanation of the process for compiling and analysing the information, indicate the coverage of the report, and include the assessment of comprehensiveness and reliability of information. Any gaps or weaknesses identified should be disclosed in the report, including naming any entities that failed to submit information required by the EITI Standard (Requirements 2-6), and an assessment of whether this is likely to have had material impact on the comprehensiveness of the report. The information in the report should be clearly sourced.

•

 Where information is already being systematically disclosed, the report should clearly state where the information is publicly accessible and provide a website link where possible.

.

 Where previous EITI Reports or Validations have recommended corrective actions and reforms, the report could comment on the progress in implementing those measures. The ZEC could agree recommendations for strengthening regular, timely and comprehensive disclosures by government entities and companies in the future, including any recommendations regarding audit practices and reforms needed to bring them in line with international standards, and where appropriate, recommendations for other extractive sector reforms related to improving natural resource governance.

## Phase 5: Final report

<u>Objective</u>: The purpose of this phase is to ensure that any comments by the ZEC on the draft report have been reflected in the final Report. The ZEC should also consider how to best disseminate the data and share it with relevant stakeholders. The final report should include the ZEC assessment of comprehensiveness and reliability of the disclosed data, and identify any gaps or weaknesses in reporting.

The independent Administrator is expected to:

- i. Submit the EITI Report upon approval to the ZEC. The ZEC will endorse the report prior to its publication and will oversee its publication. Authorship of the report should be clearly indicated. Where the Covid-19 pandemic poses challenges on the ability of ZEC to convene, ZEITI secretariat and ZEC should take reasonable steps to seek ZEC comments and approval.<sup>12</sup>
- ii. The Independent Administrator shall present the final report at a public launch.

•

iii. Prepare and submit summary data file from the disclosures electronically to the International Secretariat according to the standardised reporting format.<sup>13</sup>

•

iv. Take appropriate measures to ensure that the report is comprehensible, including consulting with ZEC members on the accessibility of the report to the wider public. This includes ensuring that the report has high levels of readability, legibility and usability, and help explain processes using visual elements.

•

- v. Ensure that the report is published in an accessible, comprehensive and comprehensible manner in PDF, Excel files, and Word formats and must;
  - a. Summarise the key findings and relevant insights from the report that are considered by the ZEC to be of public interest:
  - b. Include the definition of 'material payments and revenues' agreed by ZEC;
  - c. List and describe the revenue and benefit streams that are included in the report;
  - d. Include a list of all licensed or registered companies involved in the extractive sector exploration and production, noting which companies participated in the EITI reporting process and those that did not (with an indication of the relative size whether by production or revenue/payments and reasons for nonparticipation);
  - e. easy-to-follow manner e.g., graphs, pie charts etc.;
  - f. Include a summary of payments made to and received by individual local councils in the Report;
  - g. State if any companies or government entities failed to participate in the reporting process, and assess whether this is likely to have had a material impact on the stated figures;
  - h. Describe the steps taken by the government and ZEC to ensure that company and government disclosures to the Independent Administrator are based on audited accounts to international standards;
  - i. Include the Independent Administrator's comments on the quality of the data;
  - j. Set out recommendations for how to strengthen the exercise in future; and
  - k. Produce a summary report in a clear and comprehensible manner that communicates relevant findings and developments in the industry during the year covered by the report, in both PDF and Word formats for wider dissemination to the public.

<sup>&</sup>lt;sup>12</sup> EITI Board Decision 2020-31/BC-290, https://eiti.org/board-decision/2020-31

<sup>&</sup>lt;sup>13</sup> The latest version of the summary data template can be found at: <a href="https://eiti.org/document/eiti-summary-data-template">https://eiti.org/document/eiti-summary-data-template</a>

## 4 TIME SCHEDULE FOR REPORTING

The production of Zambia EITI report covering 2021 financial year is expected to commence on 6 July 2022, culminating in the finalisation of the EITI disclosures by 30 November 2022. The proposed schedule is set out below:

Signing of contract	06/10/2022
Phase 1: Setting objectives	11/10/2022
Phase 2: Identifying scope	14/10/2022
Phase 3: Data compilation	01/11/2022 - 07/11/2022
Phase 4: Analysis and draft report	08/11/2022- 18/11/2022
Phase 5: Approval of Final report	08/12/2022

## 5 QUALIFICATION REQUIREMENTS FOR INDEPENDENT ADMINISTRATORS

The preparation of the EITI report should be undertaken by an Independent Administrator applying international professional standards (requirement 4.9). It is a requirement that the Independent Administrator is perceived by the ZEC to be credible, trustworthy and technically competent (ibid). Bidders must follow (and show how they will apply) the appropriate professional standards for the agreed-upon-procedures in preparing their report.

The Independent Administrator will need to demonstrate:

- Expertise and experience in the oil, gas and mining sectors in Zambia.
- Expertise in accounting, auditing and financial analysis.
- A track record in similar work. Previous experience in EITI reporting is not required, but would be advantageous.
- Be a local or foreign firm or a joint venture between a local and a foreign firm with international reputation: partnership with a local firm or local representation will be an added advantage. The local firm must be completely involved;
- Have adequate senior professionals with experience in relevant fields to provide impartiality and expertise for all parties including lead person with not less than 10 years of relevant working experience;
- Have provided services in the context of large-scale auditing and accounting projects before;
- Demonstrate how any conflict of interest would be addressed if the Independent Consultant has extractive companies as clients; and

- Have a proven understanding of the EITI reporting process.
- To be registered with the Zambia Institute of Chartered Accounts (ZICA)

## Key Experts' qualifications and competence for the assignment;

## a) Position K-1: Team Leader - (Mining, Accounting & Auditing)

Possess relevant academic (minimum CPA, ACCA or equivalent and Master degree as an added advantage) and professional qualifications adequate knowledge of mining industry, taxation, public and corporate accounting, not less than 10 years of relevant working experience must have been a team leader on at least 2 other assignments and experience in similar EITI reconciliation assignments

## b) Position K-2: Mining Taxation Experts

Master's degree qualification, possess relevant professional and academic qualifications (minimum CPA, ACCA or equivalent), adequate knowledge of mining industry, taxation, public and corporate accounting, not less than 5 years of relevant working experience and experience in similar EITI reconciliation assignments

## c) Position K-3: Mining Expert

Master's degree qualification in mineral economics or mineral processing and possess relevant professional and academic qualifications, at least 5 years of experience in the area of mining process accounting; and experience in similar EITI reconciliation training assignments

## d) Position K-4: Editor/Proof Reader/Info graphics Expert

Possess Degree in Mass Communication or equivalent. Other relevant professional and academic qualifications will be an added advantage

In order to ensure the quality and independence of the exercise, Independent Administrators are required, in their proposal, to disclose any actual or potential conflicts of interest, together with commentary on how any such conflict can be avoided.

## 4 Client's input and counterpart personnel

The Independent Administrator shall have access to all available documentation relevant to the assignment. The Independent Administrator is expected to provide his/her own computer, make his/her own arrangements for accommodation and transport.

## 5 Reporting Procedures

Under these Terms of Reference, the Independent Administrator will report to the Zambia EITI Council (ZEC) facilitated by the Head for the Zambia EITI Secretariat.

ANNEX 6 - Letter from the Mining Cadastre Department on the award and transfer of mining licences

Service Type		Standard of Service	Duration
1. Large Scale Mining License			
Clients: Exploration Companies, Mining Companies prospective mining companies	Vital Steps		
	Submit duly completed form 1 and application fee	1 day	Within 90 days
	Collect offer letter	74 days	
	Pay area charges	1 day	
	Collect license	14 days	

#### Requirements

- Duly completed Form I
- Prescribed fees K 48,000=00
- Certified copy of Certificate of Incorporation, Certificate of Share Capital and Articles of Association.
- A comprehensive statement of the mineral deposits in the area over which the license is sought(should include details of all known minerals proved, estimated or inferred, ore resources and mining conditions)
- Feasibility study for mining operations (should include a forecast of capital investment, the estimated recovery rate of ore and mineral products, and the proposed treatment and disposal of ore and minerals recovered)
- Approved Environmental Impact Statement
- Details of expected infrastructure requirements
- Proposals for employment and training of citizens of Zambia
- Proposals for promotion of local business development
- Tax clearance certificate (issued under Income Tax Act, Cap. 323)
- Plan of proposed mining area
- In the case of gemstones, a plan for cutting, polishing and faceting of gemstone in Zambia
- Certified copies of shareholders' identity
- Any other document as the Director of Mining Cadastre may request

## Requirements for renewal

- Duly completed Form XIII
- Prescribed fees K48,000=00
- Report on execution of approved programme of mining operations
- A latest statement of proved, estimated and inferred mineral deposits in the area over which licence is sought (should include details of all known minerals proved, estimated or inferred, ore resources and mining conditions, expected changes in mining and treatment methods, expected change in mining activities and estimated life of a mine)
- Proposed programme for exploration and mining operations (should include a forecast of capital investment, the estimated recovery rate of ore and mineral products, and the proposed treatment and disposal of ore and minerals recovered)
- Environmental Management Plan
- Details of expected infrastructure requirements
- Proposals for employment and training of citizens of Zambia
- Proposals for promotion of local business development
- Tax clearance certificate issued under Income Tax Act (Cap. 323)
- Approved Environmental Impact Statement
- Plan of proposed mining area during renewal period
- Execution report of plan for cutting, polishing and faceting of gemstones in Zambia during previous tenure; and plan for cutting, polishing and faceting gemstones in Zambia during renewal period - Any other document as the Director of Mining Cadastre may request

Service Type		Standard of Service	Duration
3. Small Scale Mining License			
Clients: Exploration Companies, Mining Companies, prospective mining companies	Vital Steps		
	Submit duly completed form 1 and application fee	1 day	Within 90 days
	Collect offer letter	74 days	
	Pay area charges	1 day	
	Collect license	14 days	

## Requirements

- Duly completed Form I
- Prescribed fees K 4,500=00
- Certified copy of Certificate of Incorporation, Certificate of Share Capital and Articles of Association.
- Copy of relevant prospecting permit and prospecting report
- Proposed programme of mining operations (should include forecast of capital investment, the estimated recovery rate of ore and mineral products, and the proposed treatment and disposal of ore and minerals recovered)
- Description of the mineral deposit in area over which the license is sought
- Statement of duration for which license is sought (should not exceed ten years)
- Tax Clearance Certificate issued under Income Tax Act (Cap. 323)
- Approved Environmental Project Brief (EPB)
- Certified copies of shareholders' identity
- Any other document as the Director of Mining Cadastre may request

## Requirements for renewal

- Duly completed Form XIII
- Prescribed fees K 4.500=00
- Report on the development of a mining area during previous tenure
- Proposed programme of mining operations (should include forecast of investment, estimated recovery rate of ore and applicants proposal for treatment and disposal of ore)
- Description of the mineral deposit in area over which license renewal is sought
- Statement of duration for which license is sought (should not exceed ten years)
- Tax clearance certificate
- Approved Environmental Project Brief (EPB)
- Approved Environmental Management Plan
- Any other document as the Director of Mining Cadastre may request.

1. Artisanal Mining Rights			
Clients: Zambian Individual miners and mining cooperatives	Vital Steps		
	Submit duly completed form 1 and application fee	1 day	Within 60 days
	Collect offer letter	51 days	
	Pay area charges	1 day	
	Collect license	7 days	

## Requirements

- Duly completed Form I
- Prescribed fees K 900=00
- Environmental Commitment Plan
- Programme of intended mining operations (should include proposals for the proper conservation and use of mineral resources in mining area, in the national interest)
- Certified copies of applicants' identity
- Any other document as the Director of Mining Cadastre may request

## Requirements for renewal

- Duly completed Form XIII
- Prescribed fees K 900=00
- Report on the development of mining area during previous tenure
- Environmental Management Plan
- Approved Environmental Project Brief (EPB)
- Programme of intended mining operations (should include proposals for the proper conservation and use of mineral resources in mining area, in national interest)
- Any other document as the Director of Mining Cadastre may request

## ANNEX 8 - Evaluation Criteria for bids for Petroleum Exploration Licence

	Evaluation Criteria	Maximum score (%)
1	<b>Pre-Qualification Documentation</b> Photocopy of registration card/certificate of incorporation/original power of attorney/original proof of data package purchase	-
2	a) Report on execution of past operation $N.B.$ 0 years $-0\%$ , 1 to 5 years $-5\%$ , 5 to 10 years $-7\%$ and Above 10 years $-10\%$	10
3	b) Programme for employment and training of Zambians i) Employment:  • Zambian in Senior Management • Graduate Zambian  • More than five (05) Zambians ii) Training • Plan for professional training • Plan for skills training	1 1 1 1
	c) Programme to support local business development (amount spent locally)  N.B. One point awarded for each US\$100,000 per annum up to a maximum of five points	5
4	Particulars of technical qualifications and industrial experience of applicant and key employees  a) Company/applicant  N.B. Petroleum exploration experience – 5%, General exploration experience – 3%, and No exploration experience – 0%  b) Qualification and experience of key staff  • Any Zambians listed as key staff  • Highest relevant academic qualification  (PhD degree – 5%, Master's degree – 4%, Bachelors' degree – 3%, Diploma – 2%, Certificate – 1%)  • Relevant experience (10 years – 5%, 8 years – 4%, 6 years – 3%, 4 years – 2%, 2 years – 1%, 0 years – 0%)  N.B. One point for every two years of experience.	5 5 5 5
5	a) Financial resources available (>US\$200m - 5%, US\$150m to US\$200m - 4%, US\$100m to US\$150m - 3%, US\$50m to US\$100m - 2%, US\$20m to US\$50m - 1%, <us\$20m -="" 0%)="" available="" b)="" c)="" capital="" cash="" credit="" d)="" documentary="" e)="" evidence="" f)="" facilities<="" financial="" flow="" for="" four="" guarantees="" of="" projected="" resources="" statement="" support="" td="" to="" years=""><td>5 1 1 1 1 1</td></us\$20m>	5 1 1 1 1 1
6	Audited financial statements and annual report for the last three years $\underline{N.B.}$ Three years $-5\%$ , Two years $-3\%$ , One year $-1\%$ , and O year $-0\%$	5

	Evaluation Criteria	Maximum score (%)
7	Proposed programme of exploration operations and the estimated cost a) Exploration phases and activities  • Desktop study • Aerial/ground survey • Exploratory drilling • Evaluation and appraisal • Feasibility study b) Exploration programme costs • Desktop study (<10% of total cost – 2%) • Aerial/ground survey (less than or equal to 30% % of total cost – 4%) • Exploratory drilling (less than or equal to 30% % of total cost – 3%) • Evaluation and appraisal (less than or equal to 30% % of total cost – 4%) • Feasibility study (> 10% of total cost - 2%)  N.B. Desktop study – 2% if less than 10% of total exploration cost, Aerial and/or ground survey – 5% if 50% or more of total exploration cost, Exploratory drilling – 5% if 40% or more of total exploration cost, and Feasibility study – 3% if equal to or greater than 10% or more of total exploration cost	3 5 5 5 2 2 4 3 4
8	Environmental Impact Assessment a) Identification of anticipated impacts b) Proposed mitigation measures c) Timeline for submission of the Strategic Environmental Assessment report to the Zambia Environmental Management Agency (ZEMA) – Within twelve months from date of grant of licence	3 3 4
	TOTAL	100%

# ANNEX 9 - Award and transfer of Petroleum Licence- Letter from the Geological Survey Department

Telephone 251655 251557 Telegrams: GEOCENTRAL Telex: ZA 40107 I-ax: 252973



In reply please quote:

No. GS / .....

GSD/8/2/2

## **GEOLOGICAL SURVEY DEPARTMENT**

P.O. Box 50135 LUSAKA

19th January 2023

The Head Zambia EITI LUSAKA

## RE: SUBMISSION OF DATA FOR THE PRODUCTION OF 2022 ZAMBIA EITI REPORT

Reference is made to your Minute dated 16th January 2023 regarding the above captioned matter.

The Ministry of Mines and Minerals Development acknowledges receipt of your request in relation to the active petroleum exploration licences as well as the technical and financial criteria used to grant or transfer petroleum exploration licences by the Petroleum Committee.

Below is a list of petroleum exploration licences:

PETROLEUM EXPLORATION COMPANIES	BLOCK NUMBER(S)	LICENCE NUMBERS	GRANT/ RENEWAL DATES	EXPIRY DATES	STATUS
Geo Petroleum Limited	31	PEL 028	*GD: 09/05/16  *RD: 09/05/20  *TD: 28/05/20	08/05/24	Active
Sargas Oil Limited	54	PEL O29	*GD: 22/06/16 *RD: 22/06/20	21/06/23	Active
Mafula Energy Limited	32	PEL008	*GD: 23/06/11 *RD: 14/01/19	13/01/22	Pending Renewal
ZCCM Investments Holdings Plc.	1	PEL 012	*GD: 23/06/11 *CD: 7/12/15	06/12/19	Pending Renewal
ZCCM Investments Holdings Plc.	39 & 44	PEL 030 & PEL 031	14/06/18	13/06/22	Pending Renewal
ZCCM Investments Holdings Plc.	17 & 27	PEL 032 & PEL 033	27/07/18	26/07/22	Pending Renewal
ZCCM Investments Holdings Plc.	52	PEL 034	14/01/19	13/01/23	Active

Barotse Petroleum Company Limited	20 & 21	PEL 002 & PEL 001	*GD: 11/01/11 *RD: 14/12/15	09/12/18	Under Litigation
Tiiseza Zambia Limited	18	PEL 035	30/12/19	29/12/23	Active

Kindly be informed that in 2022, the Petroleum Committee did not grant or transfer any petroleum exploration licences.

Therefore, there were no deviations from the applicable legal and regulatory framework governing the grant/transfer of petroleum exploration licences for the period under review.

Maria Gerald Mwila

Director
GEOLOGICAL SURVEY DEPARTMENT

 $\begin{array}{c} \text{Form 21} \\ \text{(\underline{Regulation}} \ 22) \\ \text{(In typescript and completed in duplicate)} \end{array}$ 



## The Companies Registration AGENCY The Companies Act, 2017 (Act No. 10 of 2017)

## The Companies (Prescribed Forms) Regulations, 2018 (Section 123)

Available at <a href="www.pacra.org.zm">www.pacra.org.zm</a>

		DECLAF	RATION OF BENEFICIAL OWNERSHIP				
	PART A COMPANY DETAILS						
1.	Company Number Indicate the 12 digit re						
2.	Company Name Indicate the name as concertificate of incorporate	aptured on the					
		DETAILS OF PER	PART B RSON ENTERED IN THE REGISTER OF MEMBERS				
			ARS OF SHAREHOLDER				
	First Name						
	Surname						
	Gender						
	Date of Birth						
	Nationality						
	Identity Type						
	For Zambians: NRC						
	For non-Zambians: NRC/Passport/ Driver's Licence/Resident Permit						
	Identity Number						
	Name of Body Cor	porate					
	Where applicant is a Bo	ody Corporate					
	Nature of Body Co	orporate					
	Where applicant is a Bo indicate whether appli	ody Corporate,					
3.	Co-operative, Trust, So						
	Registration Numb						
	Country of Incorpo	oration of Body					
	Corporate						
	Where applicant is a Bo	ody Corporate Mobile					
	Phone Number	Landline					
	Email Address						
		Plot/House/					
		Village					
		Street					
	Physical Address	Area Town					
		Province					
		Country					
	N 1 6	Shares held before					
4.	Number of	declaration					
	Shares	Shares declared					

			Shares held after				
			declaration				
5.	Clas	s of Shares					
6.	Par	Value of Share	es				
7.		bering of Sha		From -			
7.	Comr	ate numbering of Dany Register of S	shares as in the	From	То		
0		sideration for					
8.		ate payment rece cable	ived for shares where				
	иррп	cubie		PART C			
			г	DETAILS OF BENEFIC			
			PARTICULARS (	OF BENEFICIAL OWNE	RSHIP		
	First	. Name					
	Surn	name					
	Gen	der					
	Date	of Birth					
		onality					
		itity Type					
		ambians: NRC					
			C/Passport/ Driver's				
		ce/Resident Pern	nit				
		itity Number					
		upation					
		ne of Body Cor					
		e applicant is a B					
	When	ure of Body Co	orporate				
9.	indic	ate whether appl	icant is a Company,				
	Со-ор	perative, Trust, S	ociety, Etc.				
	Regi	istration Numl	ber, Date and				
	Cou	ntry of Incorp	oration of Body				
	Corp	oorate e applicant is a B	lady Carparata				
			Mobile				
	Pho	ne Number	Landline				
	Ema	il Address	Lanatine				
	LIIId	iit Address	Plot/House/				
			Village				
		sical/	Street				
		istered	Area				
	Offi	ce Address	Town				
			Province				
			Country				
				TOR/TRUSTEE OF B	ODY CORPORA	TE	
	No	Firs	st Name:	Surname:		y Number:	Date Appointed:
	4					-	, ,
	1						
	2						
10.	3	<del>                                     </del>					
10.	J						
	4						
			<b>A</b>				
		T		OLDER/SETTLER OF			T
	No	First	Surname:	Identity Number:	Number of	Class of	Number of Paid Up
		Name:			Shares:	Shares:	Shares:
	1						
11.	2		†				
'''							
	3						
	4						
			DEVICE: C.A. (	OWNED (DEVICE: C) : D	V OF BODY 60	DDOD 4 TT	
			BENEFICIAL (	OWNER/BENEFICIAR	A OF RODA CO	KPORATE	

	No	First Name:	Surname:	Identity Number:	Nature of	Interest
	1					
12.	2					
	3					
	4					
13.	Num	nber of Shares (if any)				
14.	Clas	s of Shares (if any)				
15.	arran					
16.	expo in th No.	eneficial owner is politically osed person (PEP) as defined ne Financial Intelligence Act 46 of 2010, provide details . position held)				
17.	Voti	ng Rights held				
18.	l, w own	LARATION:  hose names and particulars apership relating to shares indicat ature:				
	Jigii	ature.	Date.			

ANNEX 11 - Tracking table of certified reporting templates

Extractive Companies	Reporting template received	Reporting template signed by senior management
KANSANSHI MINING PLC	Yes	Yes
KONKOLA COPPER MINES PLC	Yes	Yes
LUMWANA MINING COMPANY LIMITED	Yes	Yes
MOPANI COPPER MINES PLC	Yes	Yes
KALUMBILA MINERALS LIMITED	Yes	Yes
FIRST QUANTUM MINING AND OPERATIONS LTD BM M S	Yes	Yes
CHAMBISHI COPPER SMELTER LIMITED	Yes	Yes
ZCCM INVESTMENTS HOLDINGS PLC*	Yes	Yes
MAAMBA COLLIERIES LIMITED	Yes	Yes
NFC AFRICA MINING PLC	Yes	Yes
LUBAMBE COPPER MINE LTD	Yes	Yes
KAGEM MINING LTD	Yes	Yes
CHILANGA CEMENT PLC	Yes	Yes
CNMC LUANSHYA COPPER MINES PLC	Yes	Yes

Government Agencies	Reporting template received	Reporting template signed by senior management
Zambian Revenue Authority (ZRA)	No	No
Ministry of Mines and Minerals Development	Yes	Yes
Ministry of Lands	No	No
Ministry of Finance	Yes	No
Mufurlira Municipal Council	Yes	Yes
Kalulushi Municipal Council	Yes	Yes
Zimba District Council	Yes	Yes
Kitwe City Council	Yes	Yes
Chililabombwe Municipal Council	Yes	Yes
Luanshya Municipal Council	Yes	Yes
Chingola Municipal Council	Yes	Yes
Kabwe District Council	Yes	Yes
Mazabuka Municipal Council	Yes	Yes
Ndola City Council	Yes	Yes
Lufwanyama District Council	Yes	Yes
Lusaka City Council	Yes	Yes
Mumbwa District Council	Yes	Yes
	- L	1

Government Agencies	Reporting template received	Reporting template signed by senior management
Sinazongwe District Council	Yes	Yes
Solwezi Municipal Council	Yes	Yes
Kafue District Council	Yes	Yes
Choma Municipal Council	Yes	Yes
Chilanga District Council	Yes	Yes

## Kalumbila Minerals Ltd

	Ltd	Company ZMW	Government ZMW	Adjustment Company ZMW	Adjustments Government ZMW	Final Company ZMW	Final Government ZMW	Variance ZMW
MMA	AD	1,591,388.00	-		-	1,591,388.00	-	- 1,591,388.00
1	Application fees	-	-		-	-	-	-
2	Licence fees	-	-		-	-	-	-
3	Area charges	1,591,388.00	-		-	1,591,388.00	-	1,591,388.00
4	Valuations fees	-	-		-	-	-	-
5	Chemical analysis	-	-		-	-	-	-
6	Environment Protection Fund	-	-		-	-	-	-
7	Other fees and charges	-	-		-	-	-	-
ZRA		8,036,061,292.00	8,083,644,705.48			8,036,061,292.00	8,083,644,705.48	47,583,413.48
8	Pay-As-You-Earn	408,743,986.00	425,999,765.47			408,743,986.00	425,999,765.47	17,255,779.47
9	Company Income Tax (CIT)	2,541,380,654.00	2,552,728,412.02		-	2,541,380,654.00	2,552,728,412.02	11,347,758.02
10	Withholding Taxes	232,151,245.00	231,350,182.84		-	232,151,245.00	231,350,182.84	801,062.16
11	Property Transfer Tax		-		-	-	-	-
12	Mineral Royalty Tax	3,968,462,860.00	4,030,279,734.44		-	3,968,462,860.00	4,030,279,734.44	61,816,874.44
13	Export Levy	-	-		-	-	-	-
14	Import VAT	522,278,000.00	538,351,881.00		-	522,278,000.00	538,351,881.00	16,073,881.00
15	Import/Customs Duty	331,680,600.00	336,265,950.00		-	331,680,600.00	336,265,950.00	4,585,350.00
16	Excise Duty	-	32,726.71		-	-	32,726.71	32,726.71

	I		Ι	ī		ī	I	1
17	VAT	-	-		-	-	-	-
18	Withholding VAT (WHVAT)	•	-		-	-	-	-
19	VAT refunds	31,363,947.00	- 31,363,947.00		-	31,363,947.00	31,363,947.00	62,727,894.00
20	Other taxes - ZRA	-	-		-	-	-	-
Loca	al Councils				-	-	-	-
21	Annual business Fees	-				-	-	-
22	Property Rates	-				-	-	-
MoL						-	-	
23	Ground Rent	-				-	-	-
24	Other fees and charges					-	-	-
MoF						-	-	
25	Dividends from Government Shares	-				-	-	-
26	Revenues from GRZ Shareholding Sale	-				-	-	-
ZCC	M-IH					-	-	
27	Dividends from ZCCM- IH Shares	-				-	-	-
28	Price participation Fees	-				-	-	-
29	Revenues from ZCCM- IH Shareholding Sales	-				-	-	-
30	Revenues from ZCCM- IH Mining Rights Transfer	-				-	-	-
IDC		-				-	-	

31	Dividends and Other Revenues from IDC Shares	-				-	-	-
Soci	al Payments					-	-	-
32	Corporate Social Responsibility In-Kind payments	-	-		-	-	-	-
33	Corporate Social Responsibility Cash payments	٠			•	-	-	-
	Total	8,037,652,680.00	8,083,644,705.48	-	-	8,037,652,680.00	8,083,644,705.48	45,992,025.48
	KAGEM MINING PLC							
		Company ZMW	Government ZMW	Adjustment Company ZMW	Adjustments Government ZMW	Final Company ZMW	Final Government ZMW	Variance ZMW
MMA	AD	479,007.00	-		•	479,007.00	-	479,007.00
1	Application fees	115,030.00	-	ı	•	115,030.00	-	115,030.00
2	Licence fees	1	-	1	•	-	-	-
3	Area charges	292,563.00	-	-	-	292,563.00	-	292,563.00
4	Valuations fees	-	-	-	-	-	-	-
5	Chemical analysis	-	-	-	-	-	-	-
6	Environment Protection Fund	-	-	-	-		-	-
7	Other fees and		-	_		71,414.00	-	- 71,414.00
	charges	71,414.00		-		71,414.00		71,717.00

								-
8	Pay-As-You-Earn	40,551,379.00	32,206,903.10	-		40,551,379.00	32,206,903.10	8,344,475.90
9	Company Income Tax (CIT)	127,603,065.00	127,603,065.73	-	-	127,603,065.00	127,603,065.73	0.73
10	Withholding Taxes	3,750,700.00	3,750,700.29	-	-	3,750,700.00	3,750,700.29	0.29
11	Property Transfer Tax		-	-	-	-	-	-
12	Mineral Royalty Tax	73,902,312.00	73,902,312.57		-	73,902,312.00	73,902,312.57	0.57
13	Export Levy	-	-	-	-	-	-	-
14	Import VAT	353,484.00	548,612.00	1	-	353,484.00	548,612.00	195,128.00
15	Import/Customs Duty	1,333,989.00	1,510,039.00	ı	-	1,333,989.00	1,510,039.00	176,050.00
16	Excise Duty			-	-	-	-	-
17	VAT		-	-	-	-	-	-
18	Withholding VAT (WHVAT)	56,049,301.00	85,571,503.82	-	-	56,049,301.00	85,571,503.82	29,522,202.82
19	VAT refunds	8,344,475.00	8,344,475.00	ı	-	- 8,344,475.00	8,344,475.00	16,688,950.00
20	Other taxes - ZRA			ı	-	-	-	-
Loca	al Councils	3,137,671.00		ı	-	3,137,671.00	-	3,137,671.00
21	Annual business Fees	56,000.00		-	-	56,000.00	-	56,000.00
22	Property Rates	3,081,671.00		1	-	3,081,671.00	-	- 3,081,671.00
MoL						-	-	
23	Ground Rent	-		-	-	-	-	-
24	Other fees and charges			-	-	-	-	
MoF			•		-	-	-	
25	Dividends from Government Shares	-		-	-	-	-	-

26	Revenues from GRZ Shareholding Sale	-		-	-	-	-	-
ZCCI	M-IH		-	-		-	-	-
27	Dividends from ZCCM- IH Shares	-		-	-	-	-	-
28	Price participation Fees	•		-	-	-	-	-
29	Revenues from ZCCM- IH Shareholding Sales	•		•	,	-	-	-
30	Revenues from ZCCM- IH Mining Rights Transfer			-	-	-	-	-
IDC			-	-	-	-	-	-
31	Dividends and Other Revenues from IDC Shares	,			-	-	-	-
Socia	al Payments			-		-	-	-
32	Corporate Social Responsibility In-Kind payments	-	-	-	-	-	-	-
33	Corporate Social Responsibility Cash payments	-	-	-	-	-	-	-
	Total	298,816,433.00	333,437,611.51	-	-	298,816,433.00	333,437,611.51	34,621,178.51

## LUMWANA MINING COMPANY LTD

		Company ZMW	Government ZMW	Adjustment Company ZMW	Adjustments Government ZMW	Final Company ZMW	Final Government ZMW	Variance ZMW
MMMD		2,004,373.00	-	-	-	2,004,373.00	-	2,004,373.00
1	Application fees	-	-	-	-	-	-	-

2	Licence fees	-	-	-	_	_	-	-
3	Area charges	2,004,373.00	-	-	-	2,004,373.00	-	2,004,373.00
4	Valuations fees	-	-	-	-	-	-	-
5	Chemical analysis	-	-	-	-	-	-	-
6	Environment Protection Fund	-	-	-	-	-	-	-
7	Other fees and charges	-	-	•	•	-	٠	-
ZRA		5,351,767,888.00	5,890,829,381.58	-	103,726.00	5,351,767,888.00	5,890,725,655.58	538,957,767.58
8	Pay-As-You-Earn	162,037,424.00	162,037,416.81	-		162,037,424.00	162,037,416.81	7.19
9	Company Income Tax (CIT)	2,398,926,747.00	2,371,500,607.74	-	-	2,398,926,747.00	2,371,500,607.74	- 27,426,139.26
10	Withholding Taxes	39,002,188.00	62,033,689.10	-	-	39,002,188.00	62,033,689.10	23,031,501.10
11	Property Transfer Tax	-	-	-	-	-	-	-
12	Mineral Royalty Tax	1,218,243,877.00	1,583,726,828.52	-	-	1,218,243,877.00	1,583,726,828.52	365,482,951.52
13	Export Levy	-	-	-	-	-	-	-
14	Import VAT	492,701,865.00	511,846,013.00	-	103,726.00	492,701,865.00	511,742,287.00	19,040,422.00
15	Import/Customs Duty	441,941,811.00	444,247,727.00	-	ī	441,941,811.00	444,247,727.00	2,305,916.00
16	Excise Duty	-	43,824.00	-	-	•	43,824.00	43,824.00
17	VAT	-	-	-	-			-
18	Withholding VAT (WHVAT)	598,913,976.00	755,393,275.41		-	598,913,976.00	755,393,275.41	156,479,299.41
19	VAT refunds	-	-	-	-	-	-	-
20	Other taxes - ZRA	-	-	-		-	-	-
Local Cour	ncils	63,508,000.00	-	-	-	63,508,000.00	-	63,508,000.00
21	Annual business			-	-	-	-	

	Fees							-
22	Property Rates	63,508,000.00		-	-	63,508,000.00	-	- 63,508,000.00
MoL		1,785,613.00	-	-	-	1,785,613.00	-	1,785,613.00
23	Ground Rent	1,785,613.00		-	-	1,785,613.00	-	- 1,785,613.00
24	Other fees and charges	-		-	-	-	-	-
MoF			-	-	•	-	-	_
25	Dividends from Government Shares	-		-	-	-	-	-
26	Revenues from GRZ Shareholding Sale	-		-	•	-	-	-
ZCCM-IH			-	-	•	-	-	-
27	Dividends from ZCCM-IH Shares	-		-	-	-	-	-
28	Price participation Fees	-		-	-	-	-	-
29	Revenues from ZCCM-IH Shareholding Sales	-		-	-	-	-	-
30	Revenues from ZCCM-IH Mining Rights Transfer			-	-	_	-	-
IDC		-	-	-	-	-	-	-
31	Dividends and Other Revenues from IDC Shares	-		-	-	_	-	
Social Pay	ments	-	-	-	-	-	-	
32	Corporate Social Responsibility In- Kind payments	-	-	-	-	-	-	-
33	Corporate Social Responsibility Cash payments	-	-	-	-	-	-	-

Total				-			
Total	5,419,065,874.00	5,890,829,381.58	-	103,726.00	5,419,065,874.00	5,890,725,655.58	471,659,781.58

## CNMC LUANSHYA COPPER MINES PLC

	CNMC LUANSITIA CO	Company ZMW	Government ZMW	Adjustment Company ZMW	Adjustments Government ZMW	Final Company ZMW	Final Government ZMW	Variance ZMW
MMMD		3,719,945.00	•	-	•	3,719,945.00	•	- 3,719,945.00
1	Application fees		-	-	-	-	-	_
2	Licence fees	-	-	-	-	-	-	-
3	Area charges	432,006.00	-	-	-	432,006.00	-	432,006.00
4	Valuations fees	-	-	-	-	-	-	-
5	Chemical analysis	-	-	-	-	-	-	-
6	Environment Protection Fund	-	-	-	-	-	-	-
7	Other fees and charges	3,287,939.00	•	-	·	3,287,939.00	•	3,287,939.00
ZRA		1,796,819,421.00	2,383,134,646.21	539,648,977.00	- 567,613.05	2,336,468,398.00	2,382,567,033.16	46,098,635.16
8	Pay-As-You-Earn	48,738,853.00	49,728,672.22	-		48,738,853.00	49,728,672.22	989,819.22
9	Company Income Tax (CIT)	1,093,024,164.00	1,093,024,164.67	-	ı	1,093,024,164.00	1,093,024,164.67	0.67
10	Withholding Taxes	6,405,457.00	6,952,387.45	-	-	6,405,457.00	6,952,387.45	546,930.45
11	Property Transfer Tax	-	-	-	-	-	-	-
12	Mineral Royalty Tax	1,025,524,560.00	1,025,524,560.04	-	-	1,025,524,560.00	1,025,524,560.04	0.04
13	Export Levy	-	-	-	-	-	-	-
14	Import VAT	32,150,580.00	13,965,529.00	-	-	32,150,580.00	13,965,529.00	18,185,051.00

15	Import/Customs Duty	14,496,440.00	13,965,529.00	-	-	14,496,440.00	13,965,529.00	- 530,911.00
16	Excise Duty	-	-	-	-	-	-	-
17	VAT	539,648,977.00	6,468.66	539,648,977.00	-	-	6,468.66	6,468.66
18	Withholding VAT (WHVAT)	567,508,970.00	631,347,961.17	-	567,613.05	567,508,970.00	630,780,348.12	63,271,378.12
19	VAT refunds	451,380,626.00	451,380,626.00	1	-	- 451,380,626.00	451,380,626.00	-
20	Other taxes - ZRA	-	-	-	-	-	-	-
Local Cour	ncils	19,041,667.00	1	1	-	19,041,667.00	-	19,041,667.00
21	Annual business Fees	-		-	-	-	-	-
22	Property Rates	19,041,667.00		-	-	19,041,667.00	-	- 19,041,667.00
MoL		1,238,475.00		-	•	1,238,475.00	-	1,238,475.00
23	Ground Rent	1,238,475.00		i	•	1,238,475.00	-	- 1,238,475.00
24	Other fees and charges			•	-	-	-	-
MoF		-		1		-	-	_
25	Dividends from Government Shares	-		-	-	-	-	-
26	Revenues from GRZ Shareholding Sale	-		-	1	-	-	-
ZCCM-IH						-	-	-
27	Dividends from ZCCM-IH Shares	-		-	-	-	-	-
28	Price participation Fees	-		-	-	-	-	-
29	Revenues from ZCCM-IH Shareholding Sales	-		-	-	-	-	-
30	Revenues from ZCCM-IH Mining Rights Transfer	-		-	-		_	-

IDC		-	-	-	-	-	-	-
31	Dividends and Other Revenues from IDC Shares	-		-	-	_	-	-
Social Payments		-	-	-	-	-	-	
32	Corporate Social Responsibility In- Kind payments	-	-	-	-	-	-	-
33	Corporate Social Responsibility Cash payments	-	-	-	-	-	-	-
Total		1,820,819,508.00	2,383,134,646.21	539,648,977.00	- 567,613.05	2,360,468,485.00	2,382,567,033.16	22,098,548.16

## KONKOLA COPPER MINES PLC

		Company ZMW	Government ZMW	Adjustment Company ZMW	Adjustments Government ZMW	Final Company ZMW	Final Government ZMW	Variance ZMW
MMMD		314,527.00	-	-	-	314,527.00	-	- 314,527.00
1	Application fees		-	-	-	-	-	-
2	Licence fees	-	-	-	-	-	-	-
3	Area charges	314,527.00	-	-	-	314,527.00	-	314,527.00
4	Valuations fees	-	-	-	-	-	-	-
5	Chemical analysis	-	-	-	-	-	-	-
6	Environment Protection Fund	-	-	-	-	-	-	-
7	Other fees and charges	-	-	-	-	-	-	-
ZRA		617,547,009.00	- 858,485,977.30	-	-	617,547,009.00	- 858,485,977.30	240,938,968.30
8	Pay-As-You-Earn	-	-	-		-	-	-

9	Company Income Tax (CIT)	-	-	-	-	_	-	_
10	Withholding Taxes	-	-	-	-	-	-	-
11	Property Transfer Tax	-	-	-	-	-	-	-
12	Mineral Royalty Tax	-	-	-	-	•	•	-
13	Export Levy	-	-	-	-	-	-	-
14	Import VAT	-	-	-	-	-	-	-
15	Import/Customs Duty	-	-	-	-	-	-	-
16	Excise Duty	-	-	•	•	•	•	-
17	VAT	-	-	-	-	-	-	-
18	Withholding VAT (WHVAT)	756,848,783.00	518,362,805.70	-	-	756,848,783.00	518,362,805.70	238,485,977.30
19	VAT refunds	1,376,848,783.00	1,376,848,783.00	-	-	- 1,376,848,783.00	1,376,848,783.00	-
20	Other taxes - ZRA	2,452,991.00	-	-	-	2,452,991.00	-	2,452,991.00
Local Cour		35,707,278.00	-	-	-	35,707,278.00	-	- 35,707,278.00
21	Annual business Fees	-		-	-	-	-	-
22	Property Rates	35,707,278.00		•	1	35,707,278.00	·	- 35,707,278.00
MoL		-	-	٠	٠	791,315.00	•	791,315.00
23	Ground Rent	791,315.00		-	-	791,315.00	-	- 791,315.00
24	Other fees and charges	-		-	-	-	-	-
MoF		-	-	-	-	-	-	-
25	Dividends from Government Shares	-		-	-	-	-	-
26	Revenues from GRZ Shareholding Sale	-		-	-	-	-	-

ZCCM-IH		-	-	-	-	-	-	_
27	Dividends from ZCCM-IH Shares	-		-	-	-	-	-
28	Price participation Fees	-		-	-	-	-	-
29	Revenues from ZCCM-IH Shareholding Sales	-		-	-	-	-	-
30	Revenues from ZCCM-IH Mining Rights Transfer	٠		-	-	-	-	-
IDC		-	-	-	-	-		
31	Dividends and Other Revenues from IDC Shares	-		-	-	-	-	-
Social Pay	ments	-	-	-	-	-	-	
32	Corporate Social Responsibility In- Kind payments	-	-	-	-	-	-	-
33	Corporate Social Responsibility Cash payments	-	-	-	-	-	-	-
Total		- 581,525,204.00	- 858,485,977.30	-	-	- 580,733,889.00	- 858,485,977.30	- 277,752,088.30

## FIRST QUANTUM MINING AND OPERATIONS

			Company ZMW	Government ZMW	Adjustment Company ZMW	Adjustments Government ZMW	Final Company ZMW	Final Government ZMW	Variance ZMW
M	MMD		1,381,612.00	-	-	-	1,381,612.00	-	1,381,612.00
	1	Application fees		-	-	-	-	-	-
	2	Licence fees	-	-	-	-	-	-	-

3	Area charges	1,381,612.00	-	-	-	1,381,612.00	-	- 1,381,612.00
4	Valuations fees	-	-	-	-	-	-	-
5	Chemical analysis	-	-	-	-	-	-	-
6	Environment Protection Fund	-	-	-	-	-	-	-
7	Other fees and charges	-	-	-	-	-	-	-
ZRA		943,209,913.00	1,606,645,740.01	525,760,364.00	16,619,073.44	1,468,970,277.00	1,590,026,666.57	121,056,389.57
8	Pay-As-You-Earn	447,010,686.00	491,724,979.89	·		447,010,686.00	491,724,979.89	44,714,293.89
9	Company Income Tax (CIT)	475,217,023.00	493,542,469.96	-	14,707,912.83	475,217,023.00	478,834,557.13	3,617,534.13
10	Withholding Taxes	15,039,140.00	25,054,716.27	-	1,911,160.61	15,039,140.00	23,143,555.66	8,104,415.66
11	Property Transfer Tax	110,055.00	110,054.99	•	-	110,055.00	110,054.99	0.01
12	Mineral Royalty Tax	-	-	-	-	-	-	-
13	Export Levy	-	-	-	-	-	-	-
14	Import VAT	170,784,112.00	169,855,328.00	-	-	170,784,112.00	169,855,328.00	928,784.00
15	Import/Customs Duty	166,123,938.00	165,113,146.00	-	-	166,123,938.00	165,113,146.00	- 1,010,792.00
16	Excise Duty	-	1,814.00	-	-	-	1,814.00	1,814.00
17	VAT	525,760,364.00	-	525,760,364.00	-	-	-	-
18	Withholding VAT (WHVAT)	436,681,640.00	503,239,548.90	-	-	436,681,640.00	503,239,548.90	66,557,908.90
19	VAT refunds	- 241,996,317.00	- 241,996,318.00	-	-	- 241,996,317.00	- 241,996,318.00	1.00
20	Other taxes - ZRA		-	-	-	-		-
Local Cour		4,544,933.00		-	-	4,544,933.00	-	4,544,933.00
21	Annual business Fees	-		-	-	-	-	-
22	Property Rates			-	-		-	-

		4,544,933.00				4,544,933.00		4,544,933.00
MoL		-	-	-	-	-	-	
23	Ground Rent	-		-	-	-	-	-
24	Other fees and charges			-	-	-	•	_
MoF		-	-	-	-	-	-	-
25	Dividends from Government Shares	-		-	-	-	-	-
26	Revenues from GRZ Shareholding Sale	-		-	-	-	-	-
ZCCM-IH		-	-	-	-	-	-	-
27	Dividends from ZCCM-IH Shares	-		-	-	-	-	-
28	Price participation Fees	-		-	-	-	-	-
29	Revenues from ZCCM-IH Shareholding Sales	٠		-	-	-	٠	-
30	Revenues from ZCCM-IH Mining Rights Transfer	-		-	-	-		-
IDC		-	-	-	-	-	-	-
31	Dividends and Other Revenues from IDC Shares	-		-	-	-	-	-
Social Pay	ments	-	-	-	-	-	-	
32	Corporate Social Responsibility In- Kind payments	-	-	-	-	-	-	-
33	Corporate Social Responsibility Cash payments	-	-	-	-	-	-	-
	Total	949,136,458.00	1,606,645,740.01	525,760,364.00	- 16,619,073.44	1,474,896,822.00	1,590,026,666.57	115,129,844.57

## MAAMBA COLLIERIES LTD

		Company ZMW	Government ZMW	Adjustment Company ZMW	Adjustments Government ZMW	Final Company ZMW	Final Government ZMW	Variance ZMW
MMMD		30,506,962.00	•	-	-	30,506,962.00	-	30,506,962.00
1	Application fees	46,040.00	-	-	-	46,040.00	-	46,040.00
2	Licence fees	-	-	-	-	-	-	-
3	Area charges	48,000.00	-	-	-	48,000.00	-	48,000.00
4	Valuations fees	7,950.00	ì	-	-	7,950.00	-	- 7,950.00
5	Chemical analysis	-	-	-	-	-	-	-
6	Environment Protection Fund	-	-	-	-	-	-	-
7	Other fees and charges	30,404,972.00	-	-	-	30,404,972.00	-	30,404,972.00
ZRA		562,161,327.00	614,163,042.80	-	2,197,688.53	562,161,327.00	611,965,354.27	49,804,027.27
8	Pay-As-You-Earn	25,010,644.00	25,043,939.20	-		25,010,644.00	25,043,939.20	33,295.20
9	Company Income Tax (CIT)	74,543,082.00	74,543,081.94	-	-	74,543,082.00	74,543,081.94	0.06
10	Withholding Taxes	147,187,116.00	158,391,818.91	-	-	147,187,116.00	158,391,818.91	11,204,702.91
11	Property Transfer Tax	-	-	-	-	-	-	-
12	Mineral Royalty Tax	48,794,836.00	57,811,286.60	-	2,197,688.53	48,794,836.00	55,613,598.07	6,818,762.07
13	Export Levy	-	-	-	-	-	-	-
14	Import VAT	10,498,305.00	10,474,131.00	-	-	10,498,305.00	10,474,131.00	24,174.00
15	Import/Customs Duty	5,228,928.00	4,951,185.00	-	-	5,228,928.00	4,951,185.00	277,743.00
16	Excise Duty	88,406,929.00	91,079,729.24	-	-	88,406,929.00	91,079,729.24	2,672,800.24

17	VAT	46,746,853.00	75,555,623.33	-	-	46,746,853.00	75,555,623.33	28,808,770.33
18	Withholding VAT (WHVAT)	115,744,634.00	116,312,247.58		-	115,744,634.00	116,312,247.58	567,613.58
19	VAT refunds	-	-	-	-	-	-	-
20	Other taxes - ZRA	-	-	-	-	-	-	-
Local Cour	ncils	4,613,660.00	-	-	-	4,613,660.00	-	4,613,660.00
21	Annual business Fees	25,600.00		-	-	25,600.00	-	25,600.00
22	Property Rates	4,588,060.00		-	-	4,588,060.00	-	- 4,588,060.00
MoL		-	-	•	-	26,613.00	-	26,613.00
23	Ground Rent	26,613.00		-	-	26,613.00	-	- 26,613.00
24	Other fees and charges	-			-	-	-	-
MoF		-	-	-	-	-	-	-
25	Dividends from Government Shares	-		-	-	-	-	-
26	Revenues from GRZ Shareholding Sale				-	-	-	-
ZCCM-IH		-	-	-	-	-	-	
27	Dividends from ZCCM-IH Shares	-		-	-	-	-	-
28	Price participation Fees	-		-	-	-	-	-
29	Revenues from ZCCM-IH Shareholding Sales	-		-	-	-	-	-
30	Revenues from ZCCM-IH Mining Rights Transfer	-		-	-	-	-	-
IDC		-	-	-	-	-	-	-

31	Dividends and Other Revenues from IDC Shares	-		-	-	<u>-</u>		-
Social Pay	ments	-	-	-	-	-	-	-
32	Corporate Social Responsibility In- Kind payments	-		-	-	_	-	-
33	Corporate Social Responsibility Cash payments	-	-	-	-	-		-
Total		597,281,949.00	614,163,042.80	-	- 2,197,688.53	597,308,562.00	611,965,354.27	14,656,792.27

## KANSANSHI MINING PLC

		Company ZMW	Government ZMW	Adjustment Company ZMW	Adjustments Government ZMW	Final Company ZMW	Final Government ZMW	Variance ZMW
MMMD		186,501.00	-	-	-	186,501.00	-	- 186,501.00
1	Application fees	-	-	-	-	-	-	-
2	Licence fees	-	-	-	-	-	-	-
3	Area charges	-	-	-	-	-	-	-
4	Valuations fees	-	-	-	-	-	-	-
5	Chemical analysis	-	-	-	-	-	-	-
6	Environment Protection Fund	-	-	-	-	-	-	-
7	Other fees and charges	186,501.00	-	-	-	186,501.00	-	- 186,501.00
ZRA		10,537,536,862.00	10,778,154,245.89	٠	-	10,537,536,862.00	10,778,154,245.89	240,617,383.89
8	Pay-As-You-Earn	580,914,013.00	580,957,525.03	•		580,914,013.00	580,957,525.03	43,512.03

9	Company Income Tax (CIT)	4,569,332,166.00	4,569,331,699.18	-	-	4,569,332,166.00	4,569,331,699.18	- 466.82
10	Withholding Taxes	155,885,267.00	155,885,447.38	-	-	155,885,267.00	155,885,447.38	180.38
11	Property Transfer Tax	-	-	-	-	-	-	-
12	Mineral Royalty Tax	3,739,055,439.00	3,927,481,814.67	٠	-	3,739,055,439.00	3,927,481,814.67	188,426,375.67
13	Export Levy	-	-	·	-	-	-	-
14	Import VAT	405,045,989.00	393,585,263.07	-	-	405,045,989.00	393,585,263.07	11,460,725.93
15	Import/Customs Duty	209,541,982.00	204,638,647.06	•	-	209,541,982.00	204,638,647.06	4,903,334.94
16	Excise Duty	6,985,981.00	6,985,981.13	·	-	6,985,981.00	6,985,981.13	0.13
17	VAT	-	-	-	-	-	-	-
18	Withholding VAT (WHVAT)	1,954,764,432.00	2,023,276,275.37	-	-	1,954,764,432.00	2,023,276,275.37	68,511,843.37
19	VAT refunds	1,083,988,407.00	1,083,988,407.00	-	-	- 1,083,988,407.00	1,083,988,407.00	-
20	Other taxes - ZRA	-	-	•	-	-	-	-
Local Cou	ncils	80,845,488.00		-	-	80,845,488.00		- 80,845,488.00
21	Annual business Fees	-		-	-	-	-	-
22	Property Rates	80,845,488.00		•	-	80,845,488.00	-	- 80,845,488.00
MoL		-	,	٠	•	290,392.00	•	290,392.00
23	Ground Rent	290,392.00		•	-	290,392.00	-	290,392.00
24	Other fees and charges	-		-	-	-		-
MoF		-		-	-	-		_
25	Dividends from Government Shares	-		-	-	-	-	-
26	Revenues from GRZ Shareholding Sale	-		-	-	-	-	-

ZCCM-IH		-	-	-	-	-		-
27	Dividends from ZCCM-IH Shares	-		-	-	-	-	-
28	Price participation Fees	-		-	-	-	-	-
29	Revenues from ZCCM-IH Shareholding Sales			-	-	-		-
30	Revenues from ZCCM-IH Mining Rights Transfer	-		-	-	_	-	-
IDC		-	-	-	-	-	-	-
31	Dividends and Other Revenues from IDC Shares	-		-	-	-	-	-
Social Payments		-	-	-	-	-	-	-
32	Corporate Social Responsibility In- Kind payments	-	-	-	-	-	-	-
33	Corporate Social Responsibility Cash payments	-	-	-	-	-	-	-
	Total	10,618,568,851.00	10,778,154,245.89	-	-	10,618,859,243.00	10,778,154,245.89	159,295,002.89

## ZCCM-IH

			Company ZMW	Government ZMW	Adjustment Company ZMW	Adjustments Government ZMW	Final Company ZMW	Final Government ZMW	Variance ZMW
	MMMD		8,560,958.00	-	-	-	8,560,958.00	-	8,560,958.00
	1	Application fees	450,000.00	-	-	-	450,000.00	-	450,000.00
Ī	2	Licence fees		-	-	_	-	-	-

3	Area charges	1,393,658.00	-	-	-	1,393,658.00	-	1,393,658.00
4	Valuations fees	6,392,303.00	-	-	-	6,392,303.00	-	6,392,303.00
5	Chemical analysis	-	-	-	-	-	-	-
6	Environment Protection Fund	324,997.00	•	-	-	324,997.00		- 324,997.00
7	Other fees and charges	-	-	-	-	-	-	-
ZRA		50,833,548.00	50,316,305.92	-	-	50,833,548.00	50,316,305.92	517,242.08
8	Pay-As-You-Earn	30,959,449.00	30,848,442.41	•		30,959,449.00	30,848,442.41	111,006.59
9	Company Income Tax (CIT)	-	-	-	-	-	-	-
10	Withholding Taxes	10,709,242.00	10,170,279.43	-	-	10,709,242.00	10,170,279.43	538,962.57
11	Property Transfer Tax	-	2,350.00	-	-	-	2,350.00	2,350.00
12	Mineral Royalty Tax	-	-	-	-	-	-	-
13	Export Levy	-	-	-	-	-	-	-
14	Import VAT	-	29,026.00	-	-	-	29,026.00	29,026.00
15	Import/Customs Duty	-	23,663.00	-	-	-	23,663.00	23,663.00
16	Excise Duty	-	-	-	-	-	-	-
17	VAT	9,668,764.00	9,746,452.12	-	-	9,668,764.00	9,746,452.12	77,688.12
18	Withholding VAT (WHVAT)	-	-	-	-	-	-	-
19	VAT refunds	503,907.00	503,907.04	-	-	- 503,907.00	- 503,907.04	0.04
20	Other taxes - ZRA	-	-	-	-	-	-	-
Local Councils		72,872.00	-	-	-	72,872.00	-	72,872.00
21	Annual business Fees	-		-	-	-	-	-
22	Property Rates			-	-		-	-

I		72,872.00				72,872.00		72,872.00
MoL		-	-	-	-	-		
23	Ground Rent	-		-	-	-	-	-
24	Other fees and charges	-		-	-	-		-
MoF		-	-	-	-	-	-	
25	Dividends from Government Shares	-		-	-	-	-	-
26	Revenues from GRZ Shareholding Sale	-		-	•	-	-	-
ZCCM-IH		-	-	-	-	-	-	-
27	Dividends from ZCCM-IH Shares	-		-	-	-	-	-
28	Price participation Fees	-		-	-	-	-	-
29	Revenues from ZCCM-IH Shareholding Sales			-	-	-		-
30	Revenues from ZCCM-IH Mining Rights Transfer	-		-	-	_	-	-
IDC		-	-	-	-	-	-	-
31	Dividends and Other Revenues from IDC Shares	-		-	-	-	-	-
Social Pay	rments	-	-	-	-	-	-	
32	Corporate Social Responsibility In- Kind payments	-	-	-	-	-	-	-
33	Corporate Social Responsibility Cash payments	-	-	-	-	-	-	-
	Total	59,467,378.00	50,316,305.92	-		59,467,378.00	50,316,305.92	- 9,151,072.08

## MOPANI COPPER MINES

	MUPANI CUPPER MIN	L		T	I	T		1
		Company ZMW	Government ZMW	Adjustment Company ZMW	Adjustments Government ZMW	Final Company ZMW	Final Government ZMW	Variance ZMW
MMMD		532,249.00	-	-	-	532,249.00	-	532,249.00
1	Application fees	-	-	-	-	-	-	-
2	Licence fees	-	-	-	-	-	-	-
3	Area charges	478,924.00	-	-	-	478,924.00	-	478,924.00
4	Valuations fees	53,325.00	-	-	-	53,325.00	-	- 53,325.00
5	Chemical analysis	-	-	-	-	-	-	-
6	Environment Protection Fund	-	-	-	-	-	-	-
7	Other fees and charges	-	-	-	-	-	-	-
ZRA		932,059,863.00	828,596,302.64	-	110,627,824.51	932,059,863.00	939,224,127.15	7,164,264.15
8	Pay-As-You-Earn	371,052,993.00	366,592,402.42	-		371,052,993.00	366,592,402.42	4,460,590.58
9	Company Income Tax (CIT)	82,510,066.00	82,510,066.00	-	-	82,510,066.00	82,510,066.00	-
10	Withholding Taxes	60,659,780.00	59,179,120.96	-	-	60,659,780.00	59,179,120.96	1,480,659.04
11	Property Transfer Tax		-	-	-	-	-	-
12	Mineral Royalty Tax	344,979,082.00	346,601,462.71	-	-	344,979,082.00	346,601,462.71	1,622,380.71
13	Export Levy	52,875.00	-	-	99,249,726.01	52,875.00	99,249,726.01	99,196,851.01
14	Import VAT	100,987,495.00	100,821,026.00	-	-	100,987,495.00	100,821,026.00	- 166,469.00
15	Import/Customs Duty	32,983,961.00	27,998,830.00	-	-	32,983,961.00	27,998,830.00	- 4,985,131.00
16	Excise Duty	-	21,502.40	-	-	-	21,502.40	21,502.40

17	VAT	21,343,677.00	-	-	11,378,098.50	21,343,677.00	11,378,098.50	- 9,965,578.50
18	Withholding VAT (WHVAT)	366,121,932.00	293,503,890.15	-	-	366,121,932.00	293,503,890.15	72,618,041.85
19	VAT refunds	- 448,631,998.00	448,631,998.00	-	-	- 448,631,998.00	448,631,998.00	-
20	Other taxes - ZRA	-	-	-	-	-	-	-
Local Cou	ncils	17,675,000.00	-	-	-	17,675,000.00	-	17,675,000.00
21	Annual business Fees	-		-	-	-	-	-
22	Property Rates	17,675,000.00		-	-	17,675,000.00	-	- 17,675,000.00
MoL		-	-	-	•	-	•	-
23	Ground Rent	-		-	-	-	-	-
24	Other fees and charges	-		-	-	-	-	-
MoF		-	-	-		-		
25	Dividends from Government Shares	-		-	-	-	-	-
26	Revenues from GRZ Shareholding Sale	-		-	-	-	-	
ZCCM-IH		-	-	-	-	-	-	
27	Dividends from ZCCM-IH Shares	-		-	-	-	-	-
28	Price participation Fees	-		-	-	-	-	-
29	Revenues from ZCCM-IH Shareholding Sales	-		-	-	-	-	-
30	Revenues from ZCCM-IH Mining Rights Transfer	-		-	-	_	-	<u>-</u>
IDC	•	-	-	-		-	-	

31	Dividends and Other Revenues from IDC Shares	-		-	-	<u>-</u>	-	-
Social Pay	ments	-	-	-	-	-	-	-
32	Corporate Social Responsibility In- Kind payments	-	-	-	-	_	-	-
33	Corporate Social Responsibility Cash payments	-	-	-	-	-	-	-
	Total	950,267,112.00	828,596,302.64	-	110,627,824.51	950,267,112.00	939,224,127.15	- 11,042,984.85

### NFC AFRICA MINING PLC

		Company ZMW	Government ZMW	Adjustment Company ZMW	Adjustments Government ZMW	Final Company ZMW	Final Government ZMW	Variance ZMW
MMMD		-	-	-	-	-	-	-
1	Application fees	-	-	-	-	-	-	-
2	Licence fees	-	-	-	-	-	-	-
3	Area charges	-	-	-	-	-	-	-
4	Valuations fees	-	-	-	-	-	-	-
5	Chemical analysis	-	-	-	-	-	-	-
6	Environment Protection Fund	-	-	-	-	-	-	-
7	Other fees and charges	-	-	-	-	-	-	-
ZRA		1,324,008,305.00	2,364,618,686.36	936,473,528.00	-	2,260,481,833.00	2,364,618,686.36	104,136,853.36
8	Pay-As-You-Earn	63,028,933.00	54,474,737.13	-		63,028,933.00	54,474,737.13	- 8,554,195.87

9	Company Income Tax (CIT)	-	94,276,000.00	-	-	_	94,276,000.00	94,276,000.00
10	Withholding Taxes	5,937,688.00	4,920,829.14	-	-	5,937,688.00	4,920,829.14	1,016,858.86
11	Property Transfer Tax	-	-	-	-	-	-	-
12	Mineral Royalty Tax	1,115,875,092.00	1,156,232,717.87	•	•	1,115,875,092.00	1,156,232,717.87	40,357,625.87
13	Export Levy	·	-	-	-	-	-	-
14	Import VAT	48,941,280.00	49,763,381.00	-	-	48,941,280.00	49,763,381.00	822,101.00
15	Import/Customs Duty	42,040,660.00	42,209,994.00	-	-	42,040,660.00	42,209,994.00	169,334.00
16	Excise Duty	-	-	-	1	-	•	-
17	VAT	936,473,528.00	-	936,473,528.00	·	-	•	-
18	Withholding VAT (WHVAT)	984,658,180.00	962,741,027.22	-	-	984,658,180.00	962,741,027.22	21,917,152.78
19	VAT refunds	-	-	-	-	-	-	-
20	Other taxes - ZRA	-	-	-	1	-	•	-
Local Cou				-		-	-	_
21	Annual business Fees	-		-	-	-	-	_
22	Property Rates	i		•	·	-	•	-
MoL		·	,	٠	•	-	•	_
23	Ground Rent	-		-	-	-	-	-
24	Other fees and charges	-		-	-	-	-	-
MoF				-	-	-	-	-
25	Dividends from Government Shares	-		-	-	-	-	-
26	Revenues from GRZ Shareholding Sale			-	-	-	-	-

ZCCM-IH		-	-	-	-	-	-	
27	Dividends from ZCCM-IH Shares	-		-	-	-	-	-
28	Price participation Fees	-		-	-	-	-	-
29	Revenues from ZCCM-IH Shareholding Sales	-		-	-	-	-	-
30	Revenues from ZCCM-IH Mining Rights Transfer	•		-	-	-	-	-
IDC		-	-	-	-	-	-	_
31	Dividends and Other Revenues from IDC Shares	-		-	-	-	-	-
Social Pay	ments	-	-	-	-	-	-	
32	Corporate Social Responsibility In- Kind payments	-	-	-	-	-	-	-
33	Corporate Social Responsibility Cash payments	-	-	-	-	-	-	-
	Total	1,324,008,305.00	2,364,618,686.36	936,473,528.00	-	2,260,481,833.00	2,364,618,686.36	104,136,853.36

# LUBAMBE COPPER MINES LTD

			Company ZMW	Government ZMW	Adjustment Company ZMW	Adjustments Government ZMW	Final Company ZMW	Final Government ZMW	Variance ZMW
	1	Application fees	-	-	-	-	-	-	-
	2	Licence fees	-	-	-	-	-	-	-
	3	Area charges	383,164.00	-	-	-	383,164.00	-	- 383,164.00
Ī	4	Valuations fees		-	-	-		-	-

1		3,890,745.00				3,890,745.00		3,890,745.00
5	Chemical analysis	-	-	-	-	-	-	-
6	Environment Protection Fund	-	-	-	-	-	-	-
7	Other fees and charges	-	-	•	-	-	•	-
ZRA		519,265,124.00	470,812,499.48	-	4,258,522.98	519,265,124.00	475,071,022.46	- 44,194,101.54
8	Pay-As-You-Earn	109,587,087.00	71,044,420.87	-	4,258,522.98	109,587,087.00	75,302,943.85	34,284,143.15
9	Company Income Tax (CIT)	951,600.00	1,020,489.88	-	-	951,600.00	1,020,489.88	68,889.88
10	Withholding Taxes	61,871,913.00	71,956,994.03	-	-	61,871,913.00	71,956,994.03	10,085,081.03
11	Property Transfer Tax	-	-	-	-	-	-	-
12	Mineral Royalty Tax	297,760,309.00	236,823,899.57	-	-	297,760,309.00	236,823,899.57	60,936,409.43
13	Export Levy	-	-	-	-	-	-	-
14	Import VAT	6,024,325.00	13,457,884.00	-	-	6,024,325.00	13,457,884.00	7,433,559.00
15	Import/Customs Duty	1,520,263.00	3,696,474.00	-	-	1,520,263.00	3,696,474.00	2,176,211.00
16	Excise Duty	-	-	-	-	-	-	-
17	VAT	-	-	-	ı	-	-	-
18	Withholding VAT (WHVAT)	41,549,627.00	72,812,337.13	-	-	41,549,627.00	72,812,337.13	31,262,710.13
19	VAT refunds	-	-	-	•	-	-	-
20	Other taxes - ZRA	-	-	-	-	-	-	-
Local Cour	ncils	6,554,704.00	-	-	-	6,554,704.00	-	6,554,704.00
21	Annual business Fees	-		-	-	-	-	-
22	Property Rates	6,554,704.00		-	-	6,554,704.00	-	- 6,554,704.00
MoL		-	-	-	-	48,509.00	-	48,509.00

23	Ground Rent	48,509.00		-	-	48,509.00	-	- 48,509.00
24	Other fees and charges	-		-	-	-	-	-
MoF		-	-	-	-	-	-	-
25	Dividends from Government Shares	-		-	-	-	-	-
26	Revenues from GRZ Shareholding Sale			-	-	-	-	-
ZCCM-IH			-	-	-	-	-	
27	Dividends from ZCCM-IH Shares	-		-	-	-	-	-
28	Price participation Fees	•		-	-	-	-	-
29	Revenues from ZCCM-IH Shareholding Sales	-		-	-	-	-	-
30	Revenues from ZCCM-IH Mining Rights Transfer	-		-	-	-	-	-
IDC			-	-	-	-	-	
31	Dividends and Other Revenues from IDC Shares	-		-	-	-	-	-
Social Pay	rments		-	-	-	-	-	-
32	Corporate Social Responsibility In- Kind payments	-	-	-	-	-	-	-
33	Corporate Social Responsibility Cash payments	-		_	-	-	_	-
Total		530,093,737.00	470,812,499.48	-	4,258,522.98	530,142,246.00	475,071,022.46	- 55,071,223.54

### CHAMBISHI COPPER SMELTER LTD

	CHAMBISHI COPPER SMELTER LTD							
		Company ZMW	Government ZMW	Adjustment Company ZMW	Adjustments Government ZMW	Final Company ZMW	Final Government ZMW	Variance ZMW
MMMD		2,627,020.00	•	-	-	2,627,020.00	-	2,627,020.00
1	Application fees	-	•	-	-	-	-	-
2	Licence fees	-	-	-	-	-	-	-
3	Area charges	-	-	-	-	-	-	-
4	Valuations fees	2,627,020.00	1	-	ı	2,627,020.00	-	- 2,627,020.00
5	Chemical analysis	-	-	-		-	-	-
6	Environment Protection Fund	-	-	-	-	-	-	-
7	Other fees and charges	-	•	-	•	-	-	-
ZRA		2,290,904,494.00	741,822,378.69	- 886,914,403.00	-	1,403,990,091.00	741,822,378.69	662,167,712.31
8	Pay-As-You-Earn	46,260,441.00	54,714,065.37	-	-	46,260,441.00	54,714,065.37	8,453,624.37
9	Company Income Tax (CIT)	876,004,671.00	542,759,927.64	280,000,000.00	-	596,004,671.00	542,759,927.64	- 53,244,743.36
10	Withholding Taxes	3,772,755.00	4,104,886.35	-	-	3,772,755.00	4,104,886.35	332,131.35
11	Property Transfer Tax	-	-	-	-	-	-	-
12	Mineral Royalty Tax	22,018,814.00	26,409,798.01	•	ı	22,018,814.00	26,409,798.01	4,390,984.01
13	Export Levy	-	ı	-	1	-	-	-
14	Import VAT	-	291,753,968.00	-	-	-	291,753,968.00	291,753,968.00
15	Import/Customs Duty	-	32,635,814.00	-	-	-	32,635,814.00	32,635,814.00
16	Excise Duty	-	-	-	-	-	-	-
17	VAT	-	-	-	-	-	-	-

18	Withholding VAT (WHVAT)	4,462,040,832.00	2,908,636,938.32	606,914,403.00	-	3,855,126,429.00	2,908,636,938.32	946,489,490.68
19	VAT refunds	3,119,193,019.00	3,119,193,019.00	-	-	- 3,119,193,019.00	3,119,193,019.00	-
20	Other taxes - ZRA	-	-	-	-	-	-	-
Local Cou	ncils	10,791,204.00	1	-	-	10,791,204.00	-	10,791,204.00
21	Annual business Fees	-		-	-	-	-	-
22	Property Rates	10,791,204.00		-	-	10,791,204.00	-	- 10,791,204.00
MoL				-		-	-	
23	Ground Rent	-		-	-	-	-	-
24	Other fees and charges	-		-	-	-	-	-
MoF		-	-	-	-	-	-	
25	Dividends from Government Shares	-		-	-	-	-	-
26	Revenues from GRZ Shareholding Sale			-	-	•	-	-
ZCCM-IH				-		-	-	
27	Dividends from ZCCM-IH Shares			-	-	•	-	-
28	Price participation Fees	-		-	-	-	-	-
29	Revenues from ZCCM-IH Shareholding Sales	-		-	-	-	-	-
30	Revenues from ZCCM-IH Mining Rights Transfer	-		-	-		-	-
IDC			-	-	-	-	-	-
31	Dividends and Other Revenues from IDC Shares	-		-	-	-	-	-

Social Payments		-	-	-	-	-	-	-
32	Corporate Social Responsibility In- Kind payments	-	-	-	-	-	-	-
33	Corporate Social Responsibility Cash payments	-	-	-	-	-	-	-
Total		2,304,322,718.00	741,822,378.69	- 886,914,403.00	-	1,417,408,315.00	741,822,378.69	- 675,585,936.31

## CHILANGA PLC

		Company ZMW	Government ZMW	Adjustment Company ZMW	Adjustments Government ZMW	Final Company ZMW	Final Government ZMW	Variance ZMW
MMMD		87,150.00	-	-	-	87,150.00	-	- 87,150.00
1	Application fees	87,150.00	-	-	-	87,150.00	-	87,150.00
2	Licence fees	-	-	-	-	-	-	-
3	Area charges	-	-	-	-	-	-	-
4	Valuations fees	-	-	-	-	-	-	-
5	Chemical analysis	-	-	-	-	-	-	-
6	Environment Protection Fund	-	-	-	-	-	-	-
7	Other fees and charges	-	-	-	-	-	-	-
ZRA		453,744,221.00	500,504,496.65	-	-	453,744,221.00	500,504,496.65	46,760,275.65
8	Pay-As-You-Earn	54,501,547.00	55,713,460.27	-	-	54,501,547.00	55,713,460.27	1,211,913.27
9	Company Income Tax (CIT)	133,178,217.00	122,934,705.75	-	-	133,178,217.00	122,934,705.75	- 10,243,511.25
10	Withholding Taxes	65,181,260.00	86,015,385.99	-	-	65,181,260.00	86,015,385.99	20,834,125.99

11	Property Transfer Tax	472,203.00	517,435.67	-	-	472,203.00	517,435.67	45,232.67
12	Mineral Royalty Tax	3,224,076.00	3,725,867.08	-	-	3,224,076.00	3,725,867.08	501,791.08
13	Export Levy	2,733,756.00	-	-	-	2,733,756.00	-	- 2,733,756.00
14	Import VAT	28,724,405.00	31,824,212.00	-	-	28,724,405.00	31,824,212.00	3,099,807.00
15	Import/Customs Duty	9,220,169.00	9,649,921.48	-	-	9,220,169.00	9,649,921.48	429,752.48
16	Excise Duty	17,233,140.00	19,637,434.57	-	-	17,233,140.00	19,637,434.57	2,404,294.57
17	VAT	71,364.00	17,114,091.97	-	-	71,364.00	17,114,091.97	17,042,727.97
18	Withholding VAT (WHVAT)	139,204,084.00	153,371,981.87	-	-	139,204,084.00	153,371,981.87	14,167,897.87
19	VAT refunds	-	-	-	-	-	-	-
20	Other taxes - ZRA	-	-	-	-	-	-	_
Local Cour	ncils	5,687,344.00	-	-	-	5,687,344.00	-	5,687,344.00
21	Annual business Fees	136,497.00		-	-	136,497.00	-	136,497.00
22	Property Rates	5,550,847.00		-	-	5,550,847.00	-	- 5,550,847.00
MoL		-	-	-	-	-	-	-
23	Ground Rent	-		-	-	-	-	-
24	Other fees and charges	-		-	-	-	-	-
MoF		-	-	-	-		-	-
25	Dividends from Government Shares	-		-	-	-	-	-
26	Revenues from GRZ Shareholding Sale	-		-	-	-	-	-
ZCCM-IH		-	-	-	-	-	-	_
27	Dividends from ZCCM-IH Shares	-		-	-	-	-	-

28	Price participation Fees	-		-	-	_	-	_
29	Revenues from ZCCM-IH Shareholding Sales	-		-	-	-	-	-
30	Revenues from ZCCM-IH Mining Rights Transfer	-		-	-	_	-	-
IDC		-	-	-	-	-	-	-
31	Dividends and Other Revenues from IDC Shares	-		-	-	-	-	-
Social Pay	ments	-	-	-	-	-	-	-
32	Corporate Social Responsibility In- Kind payments	-	-	-	-	-	-	-
33	Corporate Social Responsibility Cash payments	-	-	-	-	-	-	-
Total		459,518,715.00	500,504,496.65	-	-	459,518,715.00	500,504,496.65	40,985,781.65